Minnesota Gambling Control Board FY2015 Lawful (Charitable) Gambling Organization Annual Report Summary

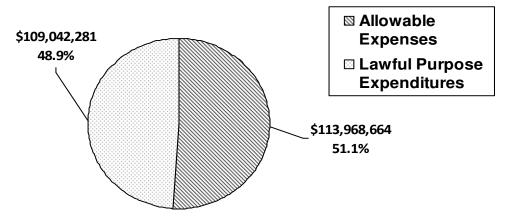
(MS 349.151, Subd. 4(a)(9) requires the Gambling Control Board to report annually to the governor and legislature a financial summary for each licensed organization)

GROSS RECEIP	TS, PRIZE	S PAID, OPERATING EXPENSE, NET PROFITS
\$1,339,505,260	100.0%	Gross Receipts (all money received from the five forms of lawful gambling)
\$1,112,709,644	83.1%	Less Prizes Paid
\$226,795,615	16.9%	Net Receipts
\$226,795,615	100.0%	Net Receipts
\$113,968,664	50.3%	Less Allowable Expenses (operating expenses directly related to conduct of gambling such as salaries, rent, product, supplies)
\$112,826,951	49.7%	Net Profit
LAWFUL PURPO	SE EXPE	ENDITURES (LPE)
\$53,301,706	23.5%	Taxes and Fees (federal and state taxes related to gambling, the .1% Board fee, and licensing fees paid to Gambling Control Board)
\$45,626,990	20.1%	Charitable Expenditures (See chart "Charitable Contributions by Category" on next page)
\$10,113,586	4.5%	Other LPE (miscellaneous allowed items such as real estate taxes and utilities paid by veteran and fraternal organizations that own their own buildings)
\$109,042,281	48.1%	Total Lawful Purpose Expenditures

Organization Type:			
Veterans	314	27.5%	American Legions, VFWs, Auxiliaries, Servicemen's Clubs, etc.
Fire	171	15.0%	Firefighter relief associations
Lions	157	13.7%	Lions clubs
Youth Hockey	88	7.7%	Youth hockey associations and ice arenas
Outdoor	88	7.7%	Wildlife conservation, snowmobile and ATV trails, etc.
Youth	89	7.8%	Youth sports other than hockey, youth arts, and other youth activities
Fraternal	86	7.5%	Eagles, Elks, Moose, Jaycees, etc.
Civic	70	6.1%	Chambers of Commerce, commercial clubs, community clubs, lake associations, etc.
Miscellaneous	49	4.3%	Festivals, animal shelters, arts, library, medical, etc.
Religious	30	2.6%	Churches, schools, Knights of Columbus
*Total	1,142	100%	

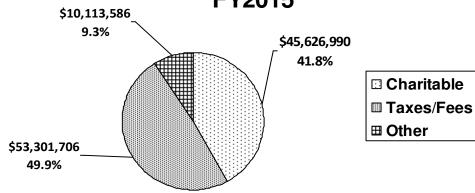
^{*} Report does not include organizations that did not actively conduct gambling for the entire fiscal year or organizations that did not submit accurate monthly reports to the board in time to be included in this summary.

LAWFUL GAMBLING FUNDS SPENT FY2015



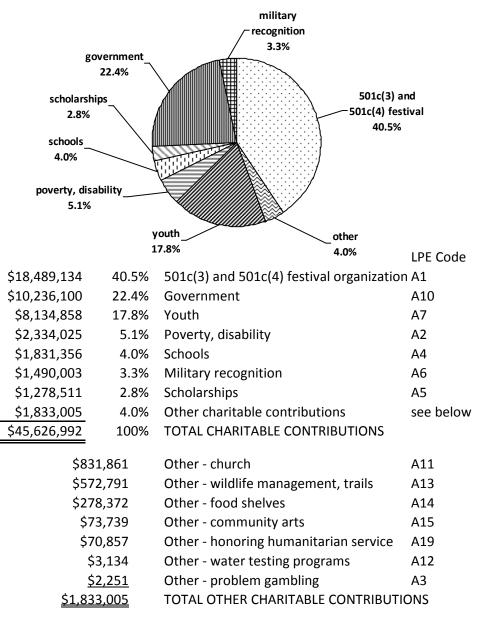
FY2014 Total Gambling Funds Spent \$223,010,945

LAWFUL PURPOSES BY CATEGORY FY2015



FY2015 Total Lawful Purpose Expenditures \$109,042,281

FY2015 CHARITABLE CONTRIBUTIONS BY CATEGORY



FY2015 Organization Annual Report Summary

Star Rating

Each licensed organization is evaluated by the Gambling Control Board to determine a rating based on the percentage of its annual net receipts (gross receipts less prizes paid) spent on lawful purpose expenditures (LPE).

Lawful purpose expenditures include charitable contributions, payments to local units of government, lawful gambling taxes, and building expenses related to veteran and fraternal organizations (Minnesota Statute 349.12 Subd. 25).

Organizations are evaluated according to the following criteria.

% Spent on LPE	Rating
50% or more	5 star
40% or more	4 star
30% or more	3 star
20% or more	2 star
Less than 20%	1 star

Organizations with less than a three-star rating are placed on probationary status. Probationary organizations must increase their star rating to three or more stars by the end of the following fiscal year to avoid possible sanctions.

Exception: An organization that only conducts lawful gambling in a location where the primary business is bingo must be rated at two or more stars to avoid probation and possible sanctions.

Lawful Purpose Expenditures A-Code Summary

- festival organizations.
- A 2 Relieving the effects of poverty. homelessness, or disability.
- A 3 Program for education, prevention, or treatment of problem gambling.
- A 4 Funding a public or private nonprofit education institution registered with or accredited by Minnesota or another state.
- A 5 Scholarships
- A 6 Recognition of military service. Active military personnel in need.
- A 7 Activities and facilities benefitting youth under age 21.
- A 8 Payment of local, state, and federal taxes on receipts from lawful gambling.
- A 9 Real estate taxes and assessments on gambling premises that are either owned by a licensed organization (includes veterans organizations) or wholly leased by a 501c19 veterans organization.
- A 10 Contribution to the United States, state of Minnesota, or any of its subdivisions or agencies or instrumentalities (except a direct contribution to a law enforcement or prosecutorial agency.

A fund administered and regulated by a city or county (for lawful purposes).

- A 1 To and by 501c3 organizations or 501c4 A 11 To and by a nonprofit organization which A 18 Fees paid to the state for organization is a church or a body of communicants.
 - A 12 Water quality testing for public waters, with MPCA approval.
 - A 13 Wildlife management project that benefits the public-at-large, with DNR approval.

Costs related to grooming and maintaining snowmobile or all-terrain vehicle trails that to public use, with DNR approval. Supplies/materials for safety education programs coordinated by the DNR.

- A 14 Conducting nutritional programs, food shelves, and congregate dining programs primarily for persons who are age 62 or older or disabled.
- A 15 To community arts organizations or expenditures to community arts.
- A 16 Utility costs (fuel for heating, water, electricity, and sewer costs) for building wholly owned or wholly leased by licensed veteran or fraternal organizations and used as their primary headquarters (if portion leased out, percentage for primary headquarters allowed with GCB approval).
- A 17 Membership events of licensed veteran organization, limited to members and spouses only, held in recognition of military service (limit \$5,000 per year for all organizations at post home).

- license, premises permits, and gambling manager license.
- A 19 Recognizing humanitarian service (volunteerism and philanthropy).
- A 20 Contribution to another licensed organization, with GCB approval.
- are grant-in-aid trails, or other trails open A 21 Contribution to a parent organization that has received prior GCB approval.
 - A-22 Repair, maintenance, or improvement of owned real property and capital assets, or replacement of unrepairable capital assets. subject to annual limit.
 - A 23 Acquisition, erection, or improvement of capital assets used exclusively for lawful purpose, with a cost greater than \$2,000, with GCB approval.
 - A 24 Acquisition, erection, improvement, or expansion of real property used exclusively for lawful purpose with GCB approval.
 - A 25 Replacement of building made uninhabitable by fire or catastrophe, or taken under eminent domain, with GCB
 - A 26 Contribution to a non-licensed 501c19 organization that is not affiliated with contributing organization and whose owned or leased property is not a permitted premises.

		License	Gross		Net	ALLOWABLE EX	PENSES			LAWFUL	PURPOS	E EXPENDITU	JRES		į	
Organization Name	City	Number	Receipts	Prizes	Receipts	TOTAL	%	Charitable	%	Other	%	Taxes/Fees	%	TOTAL	%	STAR RATING
100 Yard Club Inc.	Willmar	93006	\$37,609	\$28,664	\$8,945	\$5,147	57.54%	\$3,000	33.54%	\$0	0.00%	\$843	9.42%	\$3,843	42.96%	***
Abate of Minn	Marshall	03470	\$126,404	\$81,004	\$45,400	\$10,575	23.29%	\$28,348	62.44%	\$0	0.00%	\$1,933	4.26%	\$30,281	66.70%	XXXXX
Adonis Eco-Housing	St. Paul	93083	\$1,161,326	\$931,622	\$229,704	\$149,508	65.09%	\$25,878	11.27%	\$0	0.00%	\$56,030	24.39%	\$81,908	35.66%	***
Air Force Assoc General EW Rawling	Minneapolis	02905	\$1,589,746	\$1,230,163	\$359,583	\$232,630	64.69%	\$17,660	4.91%	\$8,062	2.24%	\$110,391	30.70%	\$136,113	37.85%	***
Airport Foundation MSP	St. Paul	02752	\$527,008	\$405,520	\$121,488	\$47,935	39.46%	\$50,000	41.16%	\$0	0.00%	\$15,370	12.65%	\$65,370	53.81%	***
Aitkin Fire Dept Relief Assoc	Aitkin	03027	\$455,290	\$388,041	\$67,249	\$48,875	72.68%	\$11,450	17.03%	\$0	0.00%	\$8,422	12.52%	\$19,872	29.55%	**
Aitkin Lions Club	Aitkin	01694	\$3,372,583	\$2,986,542	\$386,041	\$212,731	55.11%	\$53,959	13.98%	\$0	0.00%	\$110,347	28.58%	\$164,306	42.56%	***
Aitkin Quarterbacks Club	Aitkin	02032	\$537,327	\$402,066	\$135,261	\$53,456	39.52%	\$33,885	25.05%	\$0	0.00%	\$14,638	10.82%	\$48,524	35.87%	***
Akeley Lions Club	Akeley	02904	\$18,692	\$6,965	\$11,727	\$6,474	55.20%	\$4,550	38.80%	\$0	0.00%	\$2,319	19.77%	\$6,869	58.57%	***
Albany Fire Dept, Inc	Albany	02784	\$688,182	\$577,723	\$110,459	\$61,626	55.79%	\$31,435	28.46%	\$0	0.00%	\$12,223	11.07%	\$43,658	39.52%	***
Albany Jaycees	Albany	02474	\$438,740	\$350,393	\$88,347	\$45,954	52.02%	\$24,254	27.45%	\$0	0.00%	\$8,229	9.31%	\$32,483	36.77%	***
Albany Lions Club	Albany	02337	\$332,593	\$264,106	\$68,487	\$32,713	47.77%	\$18,593	27.15%	\$0	0.00%	\$7,339	10.72%	\$25,932	37.86%	***
Albert Lea Amateur Hockey Assoc.	Albert Lea	01250	\$1,008,709	\$796,478	\$212,230	\$117,774	55.49%	\$60,959	28.72%	\$0	0.00%	\$34,501	16.26%	\$95,460	44.98%	***
Albert Lea Wrestling Booster Club	Clarks Grove	35014	\$212,165	\$167,500	\$44,665	\$33,544	75.10%	\$5,000	11.19%	\$0	0.00%	\$4,983	11.16%	\$9,983	22.35%	**
Albertville Lions Club	Albertville	01535	\$3,065,810	\$2,634,108	\$431,702	\$193,740	44.88%	\$93,848	21.74%	\$0	0.00%	\$133,409	30.90%	\$227,257	52.64%	***
Alborn Sno Devils	Alborn Twp	02479	\$1,068,680	\$944,484	\$124,196	\$66,899	53.87%	\$10,604	8.54%	\$16,005	12.89%	\$15,968	12.86%	\$42,577	34.28%	***
Aldrich Lions Club	Aldrich	04000	\$110,990	\$93,731	\$17,259	\$11,080	64.20%	\$2,916	16.90%	\$0	0.00%	\$2,264	13.12%	\$5,180	30.01%	***
Alexandria Area Hockey Assoc.	Alexandria	01739	\$559,428	\$421,236	\$138,192	\$73,678	53.32%	\$60,898	44.07%	\$0	0.00%	\$14,227	10.29%	\$75,125	54.36%	****
Alexandria Area USBC	Alexandria	93086	\$405,484	\$332,930	\$72,554	\$30,441	41.96%	\$20,222	27.87%	\$0	0.00%	\$9,572	13.19%	\$29,794	41.06%	***
Alexandria Wrestling Booster Club	Alexandria	93176	\$264,190	\$207,050	\$57,140	\$22,319	39.06%	\$13,925	24.37%	\$0	0.00%	\$8,740	15.30%	\$22,665	39.67%	***
Aliveness Project Inc	Minneapolis	04988	\$2,264,938	\$1,827,272	\$437,666	\$226,954	51.86%	\$73,226	16.73%	\$0	0.00%	\$122,206	27.92%	\$195,432	44.65%	***
Aliveo Learning Center	Red Wing	36138	\$534,902	\$443,293	\$91,609	\$60,210	65.73%	\$15,150	16.54%	\$0	0.00%	\$10,493	11.45%	\$25,643	27.99%	**
Altura Vol. Fire Relief Assoc.	Altura	04240	\$456,196	\$345,913	\$110,283	\$66,897	60.66%	\$22,881	20.75%	\$0	0.00%	\$13,482	12.22%	\$36,363	32.97%	***
Alvarado Lions Club	Alvarado	03154	\$380,544	\$327,910	\$52,634	\$29,542	56.13%	\$11,080	21.05%	\$0	0.00%	\$5,717	10.86%	\$16,797	31.91%	***
Am. Leg. Post 101 Melrose	Melrose	01053	\$727,819	\$584,528	\$143,291	\$67,920	47.40%	\$18,547	12.94%	\$36,403	25.41%	\$23,471	16.38%	\$78,422	54.73%	***
Am. Leg. Post 102 Anoka	Anoka	00010	\$1,117,612	\$861,339	\$256,273	\$137,194	53.53%	\$27,877	10.88%	\$46,319	18.07%	\$48,323	18.86%	\$122,519	47.81%	***
Am. Leg. Post 104 Litchfield	Litchfield	00518	\$499,371	\$397,520	\$101,850	\$27,262	26.77%	\$18,224	17.89%	\$37,749	37.06%	\$12,446	12.22%	\$68,419	67.18%	***
Am. Leg. Post 105 Lyle	Lyle	00247	\$693,037	\$588,719	\$104,318	\$60,192	57.70%	\$18,382	17.62%	\$8,236	7.89%	\$15,285	14.65%	\$41,902	40.17%	***
Am. Leg. Post 108 Le Center	Le Center	00587	\$134,945	\$103,746	\$31,199	\$11,970	38.37%	\$550	1.76%	\$10,191	32.67%	\$3,871	12.41%	\$14,612	46.83%	***
Am. Leg. Post 109 Two Harbors	Two Harbors	00368	\$407,397	\$331,204	\$76,193	\$54,598	71.66%	\$4,226	5.55%	\$14,590	19.15%	\$8,452	11.09%	\$27,269	35.79%	***
Am. Leg. Post 11 Mankato	Mankato	00524	\$280,412	\$217,716	\$62,696	\$26,284	41.92%	\$1,760	2.81%	\$22,063	35.19%	\$9,128	14.56%	\$32,951	52.56%	***
Am. Leg. Post 113 Marshall	Marshall	00746	\$390,976	\$286,717	\$104,260	\$67,089	64.35%	\$12,757	12.24%	\$22,667	21.74%	\$11,110	10.66%	\$46,535	44.63%	***
Am. Leg. Post 117 Thief River Falls	Thief River Falls	00794	\$1,803,177	\$1,536,624	\$266,554	\$118,443	44.43%	\$47,663	17.88%	\$16,986	6.37%	\$62,717	23.53%	\$127,366	47.78%	***
Am. Leg. Post 118 Wayzata	Wayzata	01006	\$328,430	\$247,954	\$80,476	\$10,186	12.66%	\$42,110	52.33%	\$26,357	32.75%	\$9,870	12.26%	\$78,337	97.34%	

		License	Gross		Net	ALLOWABLE EX	PENSES			LAWFUL	PURPOS	SE EXPENDITU	JRES		i	
Organization Name	City	Number	Receipts	Prizes	Receipts	TOTAL	%	Charitable	%	Other	%	Taxes/Fees	%	TOTAL	%	STAR RATING
Am. Leg. Post 119 Byron	Byron	01156	\$326,959	\$242,459	\$84,500	\$34,086	40.34%	\$25,524	30.21%	\$9,616	11.38%	\$8,229	9.74%	\$43,369	51.32%	****
Am. Leg. Post 12 Long Prairie	Long Prairie	00739	\$646,762	\$525,116	\$121,646	\$61,692	50.71%	\$15,302	12.58%	\$27,919	22.95%	\$14,840	12.20%	\$58,061	47.73%	***
Am. Leg. Post 121 Watertown	Watertown	02418	\$199,635	\$146,495	\$53,140	\$35,379	66.58%	\$13,359	25.14%	\$1,070	2.01%	\$5,767	10.85%	\$20,195	38.00%	***
Am. Leg. Post 122 Deer River	Deer River	00510	\$555,407	\$428,865	\$126,542	\$68,735	54.32%	\$18,157	14.35%	\$19,714	15.58%	\$20,546	16.24%	\$58,417	46.16%	***
Am. Leg. Post 123 Luverne	Luverne	00498	\$72,956	\$57,527	\$15,429	\$5,674	36.78%	\$6,725	43.59%	\$5,004	32.43%	\$2,236	14.49%	\$13,965	90.51%	***
Am. Leg. Post 126 Cosmos	Cosmos	00833	\$288,560	\$240,921	\$47,639	\$16,015	33.62%	\$2,990	6.28%	\$21,116	44.33%	\$6,240	13.10%	\$30,346	63.70%	***
Am. Leg. Post 130 Jackson	Jackson	00251	\$221,911	\$177,443	\$44,468	\$27,010	60.74%	\$2,447	5.50%	\$10,913	24.54%	\$4,664	10.49%	\$18,024	40.53%	***
Am. Leg. Post 131 Maple Lake	Maple Lake	00623	\$1,389,776	\$1,141,661	\$248,115	\$88,014	35.47%	\$93,747	37.78%	\$37,365	15.06%	\$52,487	21.15%	\$183,599	74.00%	***
Am. Leg. Post 132 New Ulm	New Ulm	00417	\$338,316	\$266,152	\$72,164	\$32,678	45.28%	\$700	0.97%	\$26,970	37.37%	\$8,045	11.15%	\$35,715	49.49%	***
Am. Leg. Post 134 Aux Walker	Walker	00105	\$68,028	\$45,694	\$22,334	\$10,840	48.53%	\$3,773	16.90%	\$600	2.69%	\$2,566	11.49%	\$6,939	31.07%	***
Am. Leg. Post 134 Walker	Walker	00115	\$1,803,171	\$1,482,217	\$320,954	\$136,597	42.56%	\$50,751	15.81%	\$45,976	14.32%	\$88,967	27.72%	\$185,695	57.86%	***
Am. Leg. Post 136 Flensburg	Flensburg	02663	\$210,243	\$168,788	\$41,455	\$26,751	64.53%	\$7,531	18.17%	\$945	2.28%	\$4,491	10.83%	\$12,967	31.28%	***
Am. Leg. Post 137 Royalton	Royalton	00785	\$105,244	\$75,373	\$29,871	\$6,459	21.62%	\$9,339	31.26%	\$4,146	13.88%	\$3,408	11.41%	\$16,893	56.55%	***
Am. Leg. Post 141 Silver Lake	Silver Lake	00123	\$218,556	\$176,774	\$41,782	\$18,510	44.30%	\$13,846	33.14%	\$12,049	28.84%	\$5,005	11.98%	\$30,900	73.95%	***
Am. Leg. Post 145 Howard Lake	Howard Lake	01342	\$1,136,770	\$1,011,714	\$125,056	\$53,561	42.83%	\$9,321	7.45%	\$40,300	32.23%	\$17,297	13.83%	\$66,918	53.51%	***
Am. Leg. Post 146 Adams	Adams	00352	\$173,523	\$139,534	\$33,989	\$13,503	39.73%	\$13,001	38.25%	\$1,292	3.80%	\$4,253	12.51%	\$18,546	54.56%	***
Am. Leg. Post 147 Big Lake	Big Lake	01195	\$1,776,221	\$1,473,653	\$302,568	\$179,866	59.45%	\$73,387	24.25%	\$511	0.17%	\$58,976	19.49%	\$132,874	43.92%	***
Am. Leg. Post 149 Morristown	Morristown	00660	\$258,603	\$190,758	\$67,845	\$33,382	49.20%	\$9,296	13.70%	\$18,755	27.64%	\$7,209	10.63%	\$35,260	51.97%	***
Am. Leg. Post 157 East Grand Forks	East Grand Forks	00456	\$2,968,875	\$2,513,329	\$455,546	\$174,039	38.20%	\$65,617	14.40%	\$39,071	8.58%	\$132,795	29.15%	\$237,483	52.13%	***
Am. Leg. Post 16 Bagley	Bagley	00977	\$941,694	\$784,947	\$156,747	\$91,668	58.48%	\$9,742	6.21%	\$30,633	19.54%	\$26,839	17.12%	\$67,214	42.88%	***
Am. Leg. Post 164 Stewartville	Stewartville	01093	\$564,058	\$460,250	\$103,808	\$43,992	42.38%	\$16,277	15.68%	\$6,825	6.58%	\$33,634	32.40%	\$56,737	54.66%	***
Am. Leg. Post 165 Bricelyn	Bricelyn	01183	\$83,736	\$69,936	\$13,800	\$4,670	33.84%	\$1,764	12.78%	\$4,506	32.65%	\$1,323	9.59%	\$7,593	55.02%	***
Am. Leg. Post 167 Willmar	Willmar	00586	\$1,362,400	\$1,132,169	\$230,231	\$118,391	51.42%	\$39,396	17.11%	\$26,259	11.41%	\$45,952	19.96%	\$111,607	48.48%	***
Am. Leg. Post 168 White Bear Lake	White Bear Lake	00539	\$1,222,547	\$1,016,840	\$205,707	\$102,642	49.90%	\$4,925	2.39%	\$43,811	21.30%	\$47,033	22.86%	\$95,769	46.56%	***
Am. Leg. Post 172 Osseo	Osseo	00104	\$4,691,006	\$4,054,508	\$636,498	\$220,138	34.59%	\$40,625	6.38%	\$112,716	17.71%	\$190,780	29.97%	\$344,122	54.06%	***
Am. Leg. Post 173 Tracy	Tracy	00327	\$279,449	\$225,022	\$54,428	\$32,715	60.11%	\$13,745	25.25%	\$327	0.60%	\$5,737	10.54%	\$19,808	36.39%	***
Am. Leg. Post 1776 Apple Valley	Apple Valley	00694	\$6,607,028	\$5,670,809	\$936,219	\$276,638	29.55%	\$236,619	25.27%	\$174,489	18.64%	\$301,370	32.19%	\$712,478	76.10%	***
Am. Leg. Post 178 Milaca	Milaca	00530	\$347,100	\$269,669	\$77,432	\$49,169	63.50%	\$845	1.09%	\$16,774	21.66%	\$10,122	13.07%	\$27,741	35.83%	***
Am. Leg. Post 179 Plainview	Plainview	00090	\$362,576	\$288,934	\$73,642	\$42,134	57.21%	\$13,716	18.63%	\$8,011	10.88%	\$7,554	10.26%	\$29,281	39.76%	***
Am. Leg. Post 181 Lake Park	Lake Park	00577	\$140,453	\$105,709	\$34,744	\$19,167	55.17%	\$1,600	4.60%	\$10,097	29.06%	\$3,063	8.82%	\$14,759	42.48%	***
Am. Leg. Post 184 Pine Island	Pine Island	00308	\$532,579	\$425,874	\$106,705	\$51,603	48.36%	\$5,013	4.70%	\$28,895	27.08%	\$11,960	11.21%	\$45,869	42.99%	***
Am. Leg. Post 187 Glenwood	Glenwood	00509	\$194,159	\$153,449	\$40,710	\$22,975	56.44%	\$2,149	5.28%	\$8,728	21.44%	\$4,634	11.38%	\$15,511	38.10%	***
Am. Leg. Post 19 Madelia	Madelia	02091	\$412,839	\$348,785	\$64,054	\$22,665	35.38%	\$9,465	14.78%	\$26,940	42.06%	\$7,488	11.69%	\$43,893	68.52%	****
Am. Leg. Post 190 St. Charles	St. Charles	00093	\$190,222	\$156,179	\$34,043	\$18,746	55.07%	\$9,282	27.27%	\$666	1.96%	\$4,315	12.67%	\$14,263	41.90%	***

		License	Gross		Net	ALLOWABLE EX	PENSES			LAWFUL	PURPOS	E EXPENDITU	JRES		i	
Organization Name	City	Number	Receipts	Prizes	Receipts	TOTAL	%	Charitable	%	Other	%	Taxes/Fees	%	TOTAL	%	STAR RATING
Am. Leg. Post 191 Caledonia	Caledonia	00773	\$279,942	\$234,950	\$44,992	\$15,669	34.83%	\$13,351	29.67%	\$8,892	19.76%	\$4,927	10.95%	\$27,170	60.39%	***
Am. Leg. Post 192 Elmore	Elmore	01699	\$224,305	\$177,691	\$46,614	\$35,448	76.05%	\$5,335	11.45%	\$7,281	15.62%	\$6,175	13.25%	\$18,791	40.31%	***
Am. Leg. Post 20 Crookston	Crookston	00471	\$885,420	\$701,476	\$183,944	\$107,423	58.40%	\$19,688	10.70%	\$20,851	11.34%	\$34,218	18.60%	\$74,757	40.64%	***
Am. Leg. Post 202 Hackensack	Hackensack	00972	\$860,838	\$738,261	\$122,577	\$79,152	64.57%	\$19,157	15.63%	\$5,388	4.40%	\$15,770	12.87%	\$40,315	32.89%	***
Am. Leg. Post 207 Cleveland	Cleveland	01227	\$136,453	\$109,702	\$26,751	\$10,592	39.60%	\$5,853	21.88%	\$6,228	23.28%	\$3,518	13.15%	\$15,598	58.31%	***
Am. Leg. Post 21 Moorhead	Moorhead	00507	\$1,653,499	\$1,302,573	\$350,926	\$197,049	56.15%	\$57,850	16.49%	\$58,546	16.68%	\$63,836	18.19%	\$180,232	51.36%	***
Am. Leg. Post 210 Wells	Wells	00360	\$119,473	\$81,624	\$37,849	\$11,635	30.74%	\$2,900	7.66%	\$16,383	43.29%	\$4,158	10.99%	\$23,441	61.93%	***
Am. Leg. Post 211 Holdingford	Holdingford	01416	\$252,304	\$184,801	\$67,503	\$23,885	35.38%	\$25,027	37.08%	\$5,811	8.61%	\$6,798	10.07%	\$37,636	55.75%	***
Am. Leg. Post 212 Park Rapids	Park Rapids	00220	\$3,369,886	\$2,960,183	\$409,703	\$191,061	46.63%	\$33,513	8.18%	\$58,799	14.35%	\$115,853	28.28%	\$208,165	50.81%	***
Am. Leg. Post 214 Lancaster	Lancaster	01075	\$175,811	\$144,321	\$31,490	\$14,070	44.68%	\$14,245	45.24%	\$0	0.00%	\$4,104	13.03%	\$18,349	58.27%	***
Am. Leg. Post 217 Baudette	Baudette	00088	\$1,151,604	\$994,319	\$157,285	\$62,629	39.82%	\$42,943	27.30%	\$30,264	19.24%	\$26,669	16.96%	\$99,876	63.50%	***
Am. Leg. Post 22 Red Lake Falls	Red Lake Falls	01101	\$286,348	\$240,567	\$45,781	\$20,344	44.44%	\$5,958	13.01%	\$14,775	32.27%	\$5,449	11.90%	\$26,181	57.19%	***
Am. Leg. Post 220 Mountain Iron	Mountain Iron	00751	\$19,533	\$16,035	\$3,498	\$1,113	31.81%	\$865	24.73%	\$0	0.00%	\$632	18.07%	\$1,497	42.80%	***
Am. Leg. Post 221 St. Stephen	St Joseph	03156	\$165,871	\$132,212	\$33,659	\$13,858	41.17%	\$13,679	40.64%	\$1,865	5.54%	\$4,085	12.14%	\$19,629	58.32%	***
Am. Leg. Post 225 Forest Lake	Forest Lake	00131	\$1,502,071	\$1,124,916	\$377,155	\$162,417	43.06%	\$25,146	6.67%	\$97,288	25.80%	\$89,123	23.63%	\$211,557	56.09%	***
Am. Leg. Post 228 Waseca	Waseca	00135	\$373,779	\$294,423	\$79,356	\$30,360	38.26%	\$5,394	6.80%	\$26,307	33.15%	\$9,502	11.97%	\$41,203	51.92%	***
Am. Leg. Post 234 Minneapolis	Minneapolis	00733	\$369,730	\$310,286	\$59,444	\$19,158	32.23%	\$9,413	15.83%	\$21,060	35.43%	\$11,391	19.16%	\$41,863	70.42%	***
Am. Leg. Post 237 Balaton	Balaton	00747	\$73,948	\$57,177	\$16,771	\$8,780	52.35%	\$5,387	32.12%	\$0	0.00%	\$2,329	13.89%	\$7,716	46.01%	***
Am. Leg. Post 24 Roseau	Roseau	00118	\$1,047,446	\$838,152	\$209,294	\$124,223	59.35%	\$13,325	6.37%	\$23,795	11.37%	\$45,083	21.54%	\$82,203	39.28%	***
Am. Leg. Post 241 Aurora	Aurora	00130	\$823,722	\$718,009	\$105,714	\$75,064	71.01%	\$16,457	15.57%	\$14,388	13.61%	\$11,949	11.30%	\$42,794	40.48%	***
Am. Leg. Post 242 Fisher	Fisher	00865	\$299,040	\$249,434	\$49,606	\$32,641	65.80%	\$8,557	17.25%	\$4,081	8.23%	\$6,169	12.44%	\$18,807	37.91%	***
Am. Leg. Post 243 Askov	Askov	02392	\$511,215	\$424,162	\$87,053	\$50,428	57.93%	\$19,810	22.76%	\$0	0.00%	\$8,948	10.28%	\$28,758	33.04%	***
Am. Leg. Post 249 Spring Grove	Spring Grove	01443	\$267,187	\$207,066	\$60,120	\$27,137	45.14%	\$7,083	11.78%	\$18,512	30.79%	\$5,871	9.77%	\$31,467	52.34%	***
Am. Leg. Post 25 Warroad	Warroad	01593	\$424,429	\$360,303	\$64,126	\$34,246	53.40%	\$985	1.54%	\$22,821	35.59%	\$7,571	11.81%	\$31,376	48.93%	***
Am. Leg. Post 251 Robbinsdale	Robbinsdale	01173	\$1,017,267	\$888,041	\$129,226	\$111,546	86.32%	\$10,660	8.25%	\$0	0.00%	\$16,545	12.80%	\$27,205	21.05%	**
Am. Leg. Post 253 Lowry	Lowry	02319	\$760,671	\$647,331	\$113,340	\$45,620	40.25%	\$24,555	21.66%	\$13,799	12.17%	\$17,612	15.54%	\$55,966	49.38%	***
Am. Leg. Post 255 Brainerd	Brainerd	00529	\$1,296,366	\$1,067,844	\$228,522	\$110,573	48.39%	\$47,643	20.85%	\$38,600	16.89%	\$34,142	14.94%	\$120,386	52.68%	***
Am. Leg. Post 257 Springfield	Springfield	00106	\$334,468	\$270,418	\$64,050	\$25,763	40.22%	\$20,416	31.87%	\$6,568	10.25%	\$6,194	9.67%	\$33,178	51.80%	***
Am. Leg. Post 259 Excelsior	Shorewood	00229	\$604,484	\$474,442	\$130,042	\$76,194	58.59%	\$14,860	11.43%	\$19,862	15.27%	\$18,136	13.95%	\$52,858	40.65%	***
Am. Leg. Post 260 Monticello	Monticello	00672	\$2,129,133	\$1,842,941	\$286,192		50.32%	\$15,138	5.29%	\$49,135	17.17%	\$62,121	21.71%	\$126,394	44.16%	***
Am. Leg. Post 261 Kimball	Kimball	00575	\$484,231	\$392,366	\$91,865		58.21%	\$15,206	16.55%	\$15,485	16.86%	\$10,326	11.24%	\$41,017	44.65%	***
Am. Leg. Post 262 Cloquet	Cloquet	00355	\$175,919	\$144,407	\$31,512		25.25%	\$2,450	7.78%	\$13,390	42.49%	\$5,695	18.07%	\$21,535	68.34%	***
Am. Leg. Post 264 Glenville	Glenville	01304	\$184,385	\$147,920	\$36,465		60.98%	\$876	2.40%	\$6,200	17.00%	\$4,504	12.35%	\$11,580	31.76%	***
Am. Leg. Post 269 Madison Lake	Madison Lake	01248	\$428,776	\$343,972	\$84,804		60.29%	\$20,590	24.28%	\$0	0.00%	\$8,597	10.14%	\$29,187	34.42%	***

		License	Gross		Net	ALLOWABLE EX	PENSES			LAWFUL	PURPOS	SE EXPENDITU	JRES		i	
Organization Name	City	Number	Receipts	Prizes	Receipts	TOTAL	%	Charitable	%	Other	%	Taxes/Fees	%	TOTAL	%	STAR RATING
Am. Leg. Post 27 Warren	Warren	00325	\$635,009	\$544,560	\$90,449	\$38,626	42.70%	\$7,628	8.43%	\$22,922	25.34%	\$9,041	10.00%	\$39,591	43.77%	***
Am. Leg. Post 270 Buffalo	Buffalo	00917	\$5,647,330	\$4,964,242	\$683,088	\$241,506	35.36%	\$79,793	11.68%	\$78,059	11.43%	\$217,932	31.90%	\$375,784	55.01%	XXXXX
Am. Leg. Post 271 Paynesville	Paynesville	00296	\$678,000	\$522,969	\$155,031	\$71,791	46.31%	\$9,732	6.28%	\$31,705	20.45%	\$16,150	10.42%	\$57,587	37.15%	***
Am. Leg. Post 29 Morris	Morris	00324	\$454,784	\$368,383	\$86,401	\$57,566	66.63%	\$12,832	14.85%	\$5,701	6.60%	\$8,753	10.13%	\$27,286	31.58%	***
Am. Leg. Post 290 Aux Cambridge	Cambridge	01000	\$1,163,696	\$974,960	\$188,736	\$149,420	79.17%	\$26,701	14.15%	\$2	0.00%	\$24,355	12.90%	\$51,058	27.05%	**
Am. Leg. Post 290 Cambridge	Cambridge	00034	\$950,522	\$806,967	\$143,556	\$102,484	71.39%	\$27,979	19.49%	\$11,359	7.91%	\$16,550	11.53%	\$55,889	38.93%	***
Am. Leg. Post 294 Lake Crystal	Lake Crystal	00343	\$328,964	\$250,842	\$78,123	\$41,426	53.03%	\$2,924	3.74%	\$23,754	30.41%	\$8,565	10.96%	\$35,243	45.11%	***
Am. Leg. Post 298 Foley	Foley	00138	\$400,155	\$335,839	\$64,316	\$32,789	50.98%	\$9,071	14.10%	\$7,799	12.13%	\$8,617	13.40%	\$25,487	39.63%	***
Am. Leg. Post 299 Mabel	Mabel	00208	\$488,344	\$393,665	\$94,679	\$48,854	51.60%	\$9,671	10.21%	\$14,278	15.08%	\$12,812	13.53%	\$36,761	38.83%	***
Am. Leg. Post 30 Fergus Falls	Fergus Falls	00095	\$916,075	\$718,251	\$197,824	\$90,611	45.80%	\$15,128	7.65%	\$38,339	19.38%	\$27,717	14.01%	\$81,184	41.04%	***
Am. Leg. Post 303 Fridley	Fridley	00001	\$4,147,767	\$3,486,940	\$660,828	\$343,548	51.99%	\$50,435	7.63%	\$77,409	11.71%	\$210,293	31.82%	\$338,137	51.17%	***
Am. Leg. Post 304 Gonvick	Gonvick	01162	\$57,738	\$47,887	\$9,850	\$7,058	71.66%	\$1,100	11.17%	\$3,267	33.17%	\$1,597	16.22%	\$5,964	60.55%	***
Am. Leg. Post 309 Belview	Belview	01260	\$41,067	\$34,783	\$6,284	\$4,943	78.66%	\$35	0.56%	\$2,005	31.90%	\$747	11.89%	\$2,787	44.35%	***
Am. Leg. Post 311 Elysian	Elysian	01027	\$522,083	\$415,096	\$106,987	\$56,614	52.92%	\$33,453	31.27%	\$11,346	10.61%	\$14,293	13.36%	\$59,091	55.23%	***
Am. Leg. Post 315 Lake Bronson	Lake Bronson	00462	\$229,391	\$184,689	\$44,702	\$23,561	52.71%	\$1,005	2.25%	\$13,851	30.98%	\$5,003	11.19%	\$19,859	44.42%	***
Am. Leg. Post 317 Emmons	Emmons	00300	\$123,194	\$99,398	\$23,796	\$5,929	24.92%	\$1,758	7.39%	\$10,313	43.34%	\$3,157	13.27%	\$15,228	63.99%	XXXXX
Am. Leg. Post 318 Fulda	Fulda	00755	\$173,772	\$140,600	\$33,172	\$16,720	50.40%	\$9,914	29.89%	\$0	0.00%	\$4,210	12.69%	\$14,124	42.58%	***
Am. Leg. Post 320 Hopkins	Hopkins	00225	\$1,854,191	\$1,599,187	\$255,004	\$142,282	55.80%	\$7,674	3.01%	\$43,620	17.11%	\$54,147	21.23%	\$105,442	41.35%	***
Am. Leg. Post 323 Clearwater	Clearwater	00399	\$1,597,905	\$1,245,742	\$352,164	\$157,846	44.82%	\$41,936	11.91%	\$56,094	15.93%	\$83,712	23.77%	\$181,742	51.61%	***
Am. Leg. Post 328 St. Joseph	St. Joseph	01373	\$732,251	\$614,298	\$117,953	\$41,833	35.47%	\$32,748	27.76%	\$26,642	22.59%	\$14,980	12.70%	\$74,371	63.05%	***
Am. Leg. Post 33 St. James	St. James	00190	\$324,894	\$237,961	\$86,933	\$26,003	29.91%	\$16,702	19.21%	\$40,423	46.50%	\$8,539	9.82%	\$65,664	75.53%	***
Am. Leg. Post 330 Hayfield	Hayfield	01404	\$222,505	\$175,794	\$46,711	\$15,241	32.63%	\$4,665	9.99%	\$20,044	42.91%	\$5,036	10.78%	\$29,746	63.68%	***
Am. Leg. Post 333 Kasson	Kasson	00363	\$715,416	\$585,788	\$129,628	\$72,000	55.54%	\$16,422	12.67%	\$15,943	12.30%	\$17,537	13.53%	\$49,903	38.50%	***
Am. Leg. Post 334 Coon Rapids	Coon Rapids	00127	\$2,317,172	\$1,907,144	\$410,029	\$209,303	51.05%	\$24,305	5.93%	\$73,670	17.97%	\$91,578	22.33%	\$189,554	46.23%	***
Am. Leg. Post 343 Norwood	Norwood Young Ar	01863	\$113,908	\$91,721	\$22,187	\$17,843	80.42%	\$4,319	19.46%	\$0	0.00%	\$2,708	12.21%	\$7,027	31.67%	***
Am. Leg. Post 353 Argyle	Argyle	00302	\$91,276	\$73,407	\$17,869	\$10,371	58.04%	\$335	1.87%	\$6,008	33.62%	\$2,530	14.16%	\$8,873	49.65%	***
Am. Leg. Post 357 Ashby	Ashby	01367	\$1,048,734	\$900,124	\$148,610	\$92,348	62.14%	\$14,146	9.52%	\$22,317	15.02%	\$20,231	13.61%	\$56,694	38.15%	***
Am. Leg. Post 36 Fairmont	Fairmont	00351	\$748,203	\$644,189	\$104,014	\$58,497	56.24%	\$30,854	29.66%	\$0	0.00%	\$14,101	13.56%	\$44,955	43.22%	***
Am. Leg. Post 361 Denham	Willow River	02277	\$393,537	\$320,014	\$73,523	\$44,602	60.66%	\$26,727	36.35%	\$0	0.00%	\$7,865	10.70%	\$34,592	47.05%	***
Am. Leg. Post 368 Backus	Backus	02865	\$1,273,061	\$1,093,876	\$179,185	\$96,329	53.76%	\$26,296	14.68%	\$11,576	6.46%	\$28,872	16.11%	\$66,744	37.25%	***
Am. Leg. Post 37 St. Peter	St. Peter	00307	\$650,341	\$511,944	\$138,397	\$85,682	61.91%	\$12,334	8.91%	\$22,562	16.30%	\$17,051	12.32%	\$51,948	37.54%	***
Am. Leg. Post 38 Redwood Falls	Redwood Falls	01339	\$125,334	\$102,005	\$23,329	\$13,760	58.98%	\$3,645	15.63%	\$2,692	11.54%	\$2,938	12.59%	\$9,275	39.76%	***
Am. Leg. Post 381 Eden Valley	Eden Valley	00133	\$390,248	\$306,892	\$83,356	\$49,825	59.77%	\$19,017	22.81%	\$5,892	7.07%	\$10,352	12.42%	\$35,261	42.30%	***
Am. Leg. Post 39 North St. Paul	North St. Paul	01196	\$2,996,748	\$2,538,485	\$458,263	\$208,369	45.47%	\$22,936	5.00%	\$64,899	14.16%	\$127,898	27.91%	\$215,733	47.08%	***

		License	Gross		Net	ALLOWABLE EX	PENSES			LAWFUL	PURPOS	SE EXPENDITU	JRES		i	
Organization Name	City	Number	Receipts	Prizes	Receipts	TOTAL	%	Charitable	%	Other	%	Taxes/Fees	%	TOTAL	%	STAR RATING
Am. Leg. Post 390 Stephen	Stephen	02765	\$360,178	\$306,562	\$53,616	\$26,034	48.56%	\$4,052	7.56%	\$14,827	27.65%	\$6,700	12.50%	\$25,579	47.71%	***
Am. Leg. Post 391 Storden	Storden	00143	\$237,659	\$194,111	\$43,548	\$11,453	26.30%	\$11,823	27.15%	\$20,795	47.75%	\$5,108	11.73%	\$37,726	86.63%	***
Am. Leg. Post 398 Mound	Mound	00137	\$1,464,637	\$1,203,339	\$261,298	\$145,399	55.65%	\$24,298	9.30%	\$25,929	9.92%	\$59,076	22.61%	\$109,303	41.83%	***
Am. Leg. Post 40 Lanesboro	Lanesboro	03053	\$523,564	\$437,418	\$86,146	\$53,201	61.76%	\$7,104	8.25%	\$15,364	17.84%	\$8,877	10.30%	\$31,345	36.39%	***
Am. Leg. Post 400 Canton	Canton	02367	\$155,742	\$121,024	\$34,719	\$15,930	45.88%	\$15,427	44.43%	\$133	0.38%	\$3,972	11.44%	\$19,532	56.26%	***
Am. Leg. Post 404 Alden	Alden	00983	\$136,136	\$107,618	\$28,518	\$6,811	23.88%	\$1,590	5.57%	\$9,768	34.25%	\$3,735	13.10%	\$15,092	52.92%	***
Am. Leg. Post 41 Lamberton	Lamberton	00659	\$82,587	\$62,441	\$20,146	\$11,775	58.45%	\$3,100	15.39%	\$3,567	17.71%	\$2,640	13.10%	\$9,307	46.20%	***
Am. Leg. Post 417 Long Prairie	Long Prairie	92229	\$203,510	\$163,254	\$40,256	\$10,372	25.77%	\$11,050	27.45%	\$10,408	25.85%	\$4,413	10.96%	\$25,871	64.27%	XXXXX
Am. Leg. Post 423 Houston	Houston	02203	\$305,255	\$244,377	\$60,878	\$15,146	24.88%	\$12,323	20.24%	\$18,285	30.04%	\$7,039	11.56%	\$37,647	61.84%	***
Am. Leg. Post 428 Waite Park	Waite Park	00164	\$1,668,454	\$1,343,221	\$325,232	\$162,956	50.10%	\$22,550	6.93%	\$62,436	19.20%	\$70,990	21.83%	\$155,977	47.96%	***
Am. Leg. Post 43 Faribault	Faribault	00275	\$515,899	\$420,162	\$95,737	\$50,485	52.73%	\$23,601	24.65%	\$28,561	29.83%	\$11,383	11.89%	\$63,544	66.37%	***
Am. Leg. Post 431 Twin Valley	Twin Valley	00074	\$305,683	\$258,706	\$46,977	\$23,762	50.58%	\$19,733	42.01%	\$1,994	4.24%	\$5,133	10.93%	\$26,860	57.18%	***
Am. Leg. Post 433 Gaylord	Gaylord	01239	\$60,521	\$42,907	\$17,614	\$12,067	68.51%	\$1,081	6.14%	\$2,741	15.56%	\$1,751	9.94%	\$5,573	31.64%	***
Am. Leg. Post 443 Ironton	Ironton	00148	\$1,054,133	\$898,224	\$155,909	\$99,813	64.02%	\$15,384	9.87%	\$21,100	13.53%	\$21,160	13.57%	\$57,644	36.97%	***
Am. Leg. Post 444 Middle River	Middle River	01567	\$339,676	\$271,467	\$68,209	\$37,412	54.85%	\$3,831	5.62%	\$18,479	27.09%	\$7,589	11.13%	\$29,898	43.83%	***
Am. Leg. Post 445 Karlstad	Karlstad	02820	\$337,628	\$279,480	\$58,148	\$18,326	31.52%	\$14,074	24.20%	\$7,763	13.35%	\$7,046	12.12%	\$28,883	49.67%	***
Am. Leg. Post 452 Keewatin	Keewatin	00551	\$213,265	\$164,659	\$48,606	\$30,482	62.71%	\$3,145	6.47%	\$7,422	15.27%	\$7,345	15.11%	\$17,911	36.85%	***
Am. Leg. Post 454 Kiester	Kiester	00790	\$93,640	\$73,366	\$20,274	\$8,458	41.72%	\$2,955	14.58%	\$4,315	21.29%	\$2,543	12.54%	\$9,813	48.40%	***
Am. Leg. Post 455 Cold Spring	Cold Spring	01579	\$349,888	\$274,949	\$74,939	\$34,820	46.46%	\$13,220	17.64%	\$16,463	21.97%	\$11,331	15.12%	\$41,014	54.73%	XXXXX
Am. Leg. Post 46 Little Falls	Little Falls	00838	\$767,634	\$616,749	\$150,884	\$67,975	45.05%	\$29,094	19.28%	\$20,821	13.80%	\$21,297	14.11%	\$71,212	47.20%	***
Am. Leg. Post 464 Brewster	Brewster	00648	\$76,499	\$60,198	\$16,301	\$4,006	24.57%	\$5,089	31.22%	\$0	0.00%	\$2,062	12.65%	\$7,151	43.87%	***
Am. Leg. Post 47 Hastings	Hastings	00054	\$479,994	\$369,018	\$110,975	\$40,826	36.79%	\$9,542	8.60%	\$42,799	38.57%	\$13,712	12.36%	\$66,053	59.52%	***
Am. Leg. Post 473 Rice	Rice	02521	\$272,127	\$221,478	\$50,649	\$27,123	53.55%	\$11,542	22.79%	\$9,158	18.08%	\$6,436	12.71%	\$27,135	53.58%	***
Am. Leg. Post 475 St. Clair	St. Clair	00478	\$95,659	\$74,834	\$20,825	\$6,297	30.24%	\$8,952	42.99%	\$6,671	32.03%	\$2,843	13.65%	\$18,465	88.67%	***
Am. Leg. Post 478 Hardwick	Hardwick	00661	\$135,555	\$108,305	\$27,250	\$13,960	51.23%	\$7,863	28.85%	\$600	2.20%	\$3,709	13.61%	\$12,171	44.67%	***
Am. Leg. Post 48 Stillwater	Stillwater	00903	\$925,582	\$789,561	\$136,021	\$92,440	67.96%	\$650	0.48%	\$24,138	17.75%	\$21,731	15.98%	\$46,519	34.20%	***
Am. Leg. Post 480 Orr	Orr	01596	\$27,874	\$19,889	\$7,985	\$4,726	59.19%	\$1,025	12.83%	\$5,514	69.06%	\$705	8.83%	\$7,244	90.72%	***
Am. Leg. Post 482 Albany	Albany	01170	\$44,273	\$28,332	\$15,942	\$7,294	45.75%	\$3,108	19.50%	\$400	2.51%	\$2,051	12.86%	\$5,559	34.87%	***
Am. Leg. Post 49 Aux Pequot Lakes	Pequot Lakes	02957	\$355,106	\$272,594	\$82,511	\$60,030	72.75%	\$13,420	16.26%	\$2,931	3.55%	\$8,672	10.51%	\$25,023	30.33%	***
Am. Leg. Post 49 Pequot Lakes	Pequot Lakes	01103	\$331,505	\$257,042	\$74,463	\$45,043	60.49%	\$6,423	8.63%	\$11,524	15.48%	\$7,532	10.12%	\$25,479	34.22%	***
Am. Leg. Post 491 Bayport	Bayport	00467	\$5,087,282	\$4,197,928	\$889,354	\$489,778	55.07%	\$77,710	8.74%	\$28,409	3.19%	\$278,266	31.29%	\$384,386	43.22%	***
Am. Leg. Post 50 Wabasha	Wabasha	00089	\$512,521	\$397,071	\$115,450	\$72,242	62.57%	\$2,835	2.46%	\$16,461	14.26%	\$14,075	12.19%	\$33,371	28.91%	**
Am. Leg. Post 500 Crosslake	Crosslake	00997	\$232,917	\$173,407	\$59,510	\$30,308	50.93%	\$3,603	6.05%	\$18,554	31.18%	\$6,631	11.14%	\$28,789	48.38%	***
Am. Leg. Post 505 Gary	Gary	00677	\$138,169	\$114,684	\$23,485	\$15,227	64.84%	\$2,645	11.26%	\$2,377	10.12%	\$2,517	10.72%	\$7,540	32.11%	***

		License	Gross		Net	ALLOWABLE EX	PENSES			LAWFUL	PURPOS	SE EXPENDITU	JRES		į	
Organization Name	City	Number	Receipts	Prizes	Receipts	TOTAL	%	Charitable	%	Other	%	Taxes/Fees	%	TOTAL	%	STAR RATING
Am. Leg. Post 507 Willernie	Willernie	02208	\$806,573	\$647,082	\$159,491	\$92,678	58.11%	\$36,998	23.20%	\$0	0.00%	\$25,871	16.22%	\$62,869	39.42%	***
Am. Leg. Post 51 Pine City	Pine City	00097	\$519,539	\$403,514	\$116,025	\$62,657	54.00%	\$1,236	1.07%	\$37,428	32.26%	\$14,141	12.19%	\$52,805	45.51%	***
Am. Leg. Post 523 Golden Valley	Golden Valley	00991	\$2,057,903	\$1,700,225	\$357,678	\$166,875	46.65%	\$11,656	3.26%	\$46,180	12.91%	\$87,080	24.35%	\$144,917	40.52%	***
Am. Leg. Post 526 Peterson	Peterson	00209	\$127,267	\$98,081	\$29,186	\$16,931	58.01%	\$865	2.96%	\$7,319	25.08%	\$3,354	11.49%	\$11,538	39.53%	***
Am. Leg. Post 537 New London	New London	00824	\$1,499,637	\$1,261,294	\$238,343	\$153,644	64.46%	\$23,554	9.88%	\$18,895	7.93%	\$49,209	20.65%	\$91,658	38.46%	***
Am. Leg. Post 54 Red Wing	Red Wing	00236	\$266,826	\$205,946	\$60,880	\$18,412	30.24%	\$8,467	13.91%	\$25,031	41.12%	\$9,905	16.27%	\$43,403	71.29%	***
Am. Leg. Post 542 Roseville	Roseville	00113	\$1,378,640	\$1,151,388	\$227,252	\$120,845	53.18%	\$18,799	8.27%	\$36,916	16.24%	\$51,264	22.56%	\$106,979	47.08%	***
Am. Leg. Post 545 Spicer	Spicer	00430	\$1,279,737	\$1,053,315	\$226,422	\$103,712	45.80%	\$18,831	8.32%	\$45,981	20.31%	\$42,372	18.71%	\$107,183	47.34%	***
Am. Leg. Post 550 Bloomington	Bloomington	00234	\$4,989,686	\$4,326,375	\$663,311	\$222,633	33.56%	\$254,179	38.32%	\$1,623	0.24%	\$191,578	28.88%	\$447,380	67.45%	***
Am. Leg. Post 551 Eyota	Eyota	00574	\$280,079	\$214,772	\$65,307	\$13,038	19.96%	\$13,838	21.19%	\$19,269	29.51%	\$6,585	10.08%	\$39,692	60.78%	***
Am. Leg. Post 552 Freeborn	Wells	33189	\$237,949	\$186,869	\$51,080	\$27,953	54.72%	\$14,528	28.44%	\$3,818	7.47%	\$5,420	10.61%	\$23,766	46.53%	***
Am. Leg. Post 553 Welcome	Welcome	00743	\$307,790	\$246,474	\$61,316	\$27,567	44.96%	\$10,944	17.85%	\$9,532	15.55%	\$7,498	12.23%	\$27,974	45.62%	***
Am. Leg. Post 56 Albert Lea	Albert Lea	00213	\$436,999	\$342,135	\$94,865	\$57,613	60.73%	\$2,551	2.69%	\$23,498	24.77%	\$10,486	11.05%	\$36,535	38.51%	***
Am. Leg. Post 560 Zimmerman	Zimmerman	01190	\$1,168,106	\$996,927	\$171,179	\$92,746	54.18%	\$21,396	12.50%	\$26,190	15.30%	\$28,162	16.45%	\$75,749	44.25%	***
Am. Leg. Post 561 Lewisville	Lewisville	00916	\$381,494	\$322,935	\$58,559	\$34,944	59.67%	\$8,544	14.59%	\$8,566	14.63%	\$9,431	16.10%	\$26,540	45.32%	***
Am. Leg. Post 567 St. Michael	St. Michael	00332	\$2,947,809	\$2,526,763	\$421,046	\$177,428	42.14%	\$60,880	14.46%	\$63,827	15.16%	\$119,817	28.46%	\$244,523	58.08%	***
Am. Leg. Post 57 Chaska	Chaska	00114	\$968,258	\$794,989	\$173,269	\$78,788	45.47%	\$26,586	15.34%	\$34,887	20.13%	\$26,381	15.23%	\$87,853	50.70%	***
Am. Leg. Post 577 St. Paul	St. Paul	00935	\$1,415,373	\$1,146,248	\$269,125	\$129,625	48.17%	\$18,676	6.94%	\$50,042	18.59%	\$67,205	24.97%	\$135,923	50.51%	***
Am. Leg. Post 579 Millville	Millville	00292	\$127,045	\$99,939	\$27,106	\$22,436	82.77%	\$6,866	25.33%	\$1,506	5.56%	\$2,569	9.48%	\$10,942	40.37%	***
Am. Leg. Post 580 Chanhassen	Chanhassen	00765	\$6,850,329	\$5,847,577	\$1,002,752	\$260,154	25.94%	\$252,608	25.19%	\$120,417	12.01%	\$326,744	32.58%	\$699,769	69.78%	***
Am. Leg. Post 586 Lonsdale	Lonsdale	02150	\$60,319	\$41,227	\$19,092	\$7,333	38.41%	\$6,702	35.10%	\$0	0.00%	\$2,115	11.08%	\$8,817	46.18%	***
Am. Leg. Post 59 Montevideo	Montevideo	00139	\$834,155	\$689,699	\$144,456	\$78,857	54.59%	\$41,084	28.44%	\$24,890	17.23%	\$17,648	12.22%	\$83,621	57.89%	***
Am. Leg. Post 595 La Crescent	La Crescent	00170	\$613,136	\$487,193	\$125,943	\$59,733	47.43%	\$3,240	2.57%	\$18,748	14.89%	\$16,400	13.02%	\$38,387	30.48%	***
Am. Leg. Post 596 Erskine	Erskine	01902	\$972,177	\$821,411	\$150,766	\$81,373	53.97%	\$45,837	30.40%	\$2,285	1.52%	\$23,679	15.71%	\$71,801	47.62%	***
Am. Leg. Post 6 Pipestone	Pipestone	00425	\$158,657	\$128,363	\$30,294	\$13,413	44.28%	\$1,270	4.19%	\$9,121	30.11%	\$4,449	14.69%	\$14,840	48.99%	***
Am. Leg. Post 60 Grand Rapids	Grand Rapids	00287	\$860,355	\$727,689	\$132,666	\$63,757	48.06%	\$13,664	10.30%	\$15,741	11.87%	\$20,131	15.17%	\$49,537	37.34%	***
Am. Leg. Post 602 Hillman	Hillman	01023	\$394,722	\$313,227	\$81,494	\$49,932	61.27%	\$9,707	11.91%	\$6,820	8.37%	\$9,240	11.34%	\$25,768	31.62%	***
Am. Leg. Post 613 Pine River	Pine River	00492	\$293,629	\$217,944	\$75,685	\$50,918	67.28%	\$1,460	1.93%	\$14,444	19.08%	\$8,198	10.83%	\$24,102	31.84%	***
Am. Leg. Post 617 Eagle Lake	Eagle Lake	00041	\$206,873	\$154,422	\$52,451	\$18,871	35.98%	\$2,410	4.59%	\$27,504	52.44%	\$6,007	11.45%	\$35,921	68.48%	A A A A
Am. Leg. Post 620 Hugo	Hugo	00905	\$1,331,804	\$1,112,082	\$219,722	\$102,722	46.75%	\$3,679	1.67%	\$40,150	18.27%	\$41,708	18.98%	\$85,537	38.93%	***
Am. Leg. Post 621 St. Cloud	St. Cloud	00298	\$650,692	\$533,320	\$117,372	\$42,774	36.44%	\$22,922	19.53%	\$33,091	28.19%	\$13,150	11.20%	\$69,163	58.93%	***
Am. Leg. Post 622 St. Francis	St. Francis	01520	\$1,029,045	\$831,880	\$197,165	\$121,573	61.66%	\$26,049	13.21%	\$12,601	6.39%	\$35,887	18.20%	\$74,538	37.80%	***
Am. Leg. Post 623 Plummer	Plummer	02312	\$161,165	\$132,699	\$28,466	\$6,795	23.87%	\$2,111	7.42%	\$11,671	41.00%	\$3,555	12.49%	\$17,338	60.91%	A A A A A
Am. Leg. Post 627 Nisswa	Nisswa	01124	\$1,563,160	\$1,239,580	\$323,580	\$148,131	45.78%	\$38,381	11.86%	\$50,122	15.49%	\$70,403	21.76%	\$158,906	49.11%	***

		License	Gross		Net	ALLOWABLE EX	KPENSES			LAWFUL	PURPOS	E EXPENDITU	JRES			
Organization Name	City	Number	Receipts	Prizes	Receipts	TOTAL	%	Charitable	%	Other	%	Taxes/Fees	%	TOTAL	%	STAR RATING
Am. Leg. Post 630 Brooklyn Center	Brooklyn Center	00233	\$1,761,447	\$1,516,210	\$245,237	\$110,197	44.94%	\$53,031	21.62%	\$38,845	15.84%	\$58,133	23.71%	\$150,010	61.17%	****
Am. Leg. Post 641 Plato	Plato	02498	\$290,799	\$222,041	\$68,758	\$38,701	56.29%	\$22,710	33.03%	\$324	0.47%	\$6,688	9.73%	\$29,722	43.23%	***
Am. Leg. Post 642 Bowlus	Bowlus	01774	\$114,509	\$93,429	\$21,080	\$4,606	21.85%	\$3,352	15.90%	\$3,234	15.34%	\$2,902	13.77%	\$9,488	45.01%	***
Am. Leg. Post 643 Savage	Savage	00321	\$1,757,982	\$1,450,688	\$307,294	\$135,118	43.97%	\$15,948	5.19%	\$85,189	27.72%	\$65,513	21.32%	\$166,650	54.23%	****
Am. Leg. Post 65 Rosemount	Rosemount	01253	\$651,018	\$519,025	\$131,993	\$77,261	58.53%	\$14,337	10.86%	\$19,250	14.58%	\$14,600	11.06%	\$48,187	36.51%	***
Am. Leg. Post 67 Sauk Centre	Sauk Centre	01780	\$303,643	\$237,283	\$66,360	\$34,310	51.70%	\$9,194	13.85%	\$17,190	25.90%	\$7,322	11.03%	\$33,706	50.79%	***
Am. Leg. Post 69 Granite Falls	Granite Falls	00082	\$270,997	\$223,924	\$47,074	\$26,826	56.99%	\$6,307	13.40%	\$3,283	6.97%	\$5,825	12.37%	\$15,415	32.75%	***
Am. Leg. Post 71 Duluth	Duluth	00966	\$902,598	\$749,176	\$153,422	\$68,306	44.52%	\$18,975	12.37%	\$42,437	27.66%	\$26,551	17.31%	\$87,963	57.33%	***
Am. Leg. Post 77 Owatonna	Owatonna	00337	\$1,593,152	\$1,303,759	\$289,393	\$151,016	52.18%	\$34,800	12.03%	\$16,349	5.65%	\$74,968	25.91%	\$126,117	43.58%	***
Am. Leg. Post 79 Montgomery	Montgomery	00448	\$229,576	\$178,729	\$50,847	\$6,458	12.70%	\$1,346	2.65%	\$21,755	42.79%	\$5,395	10.61%	\$28,496	56.04%	***
Am. Leg. Post 80 Wheaton	Wheaton	00301	\$90,632	\$72,245	\$18,387	\$7,483	40.70%	\$3,985	21.67%	\$0	0.00%	\$1,678	9.13%	\$5,663	30.80%	***
Am. Leg. Post 82 Winnebago	Winnebago	00569	\$568,855	\$441,617	\$127,238	\$86,045	67.62%	\$20,330	15.98%	\$800	0.63%	\$16,637	13.08%	\$37,767	29.68%	**
Am. Leg. Post 84 Northfield	Northfield	00685	\$72,897	\$59,367	\$13,530	\$10,043	74.23%	\$2,276	16.83%	\$0	0.00%	\$2,077	15.35%	\$4,354	32.18%	***
Am. Leg. Post 85 North Branch	North Branch	00140	\$1,216,882	\$999,218	\$217,664	\$121,658	55.89%	\$22,297	10.24%	\$32,530	14.95%	\$36,542	16.79%	\$91,369	41.98%	***
Am. Leg. Post 86 Aitkin	Aitkin	00581	\$898,002	\$758,003	\$139,999	\$81,370	58.12%	\$14,792	10.57%	\$17,117	12.23%	\$15,871	11.34%	\$47,781	34.13%	***
Am. Leg. Post 88 Greenbush	Greenbush	00800	\$367,131	\$301,079	\$66,052	\$26,337	39.87%	\$6,182	9.36%	\$11,524	17.45%	\$7,935	12.01%	\$25,641	38.82%	***
Am. Leg. Post 89 Blue Earth	Blue Earth	00437	\$323,517	\$257,586	\$65,931	\$39,103	59.31%	\$2,090	3.17%	\$11,614	17.61%	\$7,162	10.86%	\$20,866	31.65%	***
Am. Leg. Post 9 Winona	Winona	00075	\$407,513	\$302,962	\$104,551	\$52,514	50.23%	\$15,150	14.49%	\$19,297	18.46%	\$11,989	11.47%	\$46,436	44.41%	***
Am. Leg. Post 91 Austin	Austin	00087	\$686,354	\$549,742	\$136,612	\$71,129	52.07%	\$30,739	22.50%	\$11,957	8.75%	\$19,846	14.53%	\$62,542	45.78%	***
Am. Leg. Post 92 Rochester	Rochester	00254	\$2,110,451	\$1,668,391	\$442,060	\$171,356	38.76%	\$62,804	14.21%	\$69,003	15.61%	\$123,463	27.93%	\$255,270	57.75%	***
Am. Leg. Post 94 Rushford	Rushford	00067	\$169,243	\$131,664	\$37,579	\$19,522	51.95%	\$4,723	12.57%	\$9,276	24.68%	\$4,650	12.38%	\$18,650	49.63%	***
Am. Leg. Post 96 Hutchinson	Hutchinson	00080	\$958,990	\$762,447	\$196,543	\$116,232	59.14%	\$29,829	15.18%	\$12,202	6.21%	\$32,488	16.53%	\$74,519	37.91%	***
Am. Leg. Post 98 St. Paul Park	St. Paul Park	00136	\$1,368,933	\$1,174,885	\$194,048	\$96,566	49.76%	\$24,038	12.39%	\$43,555	22.45%	\$35,398	18.24%	\$102,991	53.08%	***
Am. Leg. Post 99 Minneapolis	Minneapolis	00226	\$143,231	\$116,227	\$27,004	\$7,849	29.07%	\$3,194	11.83%	\$12,966	48.01%	\$4,353	16.12%	\$20,513	75.96%	***
Amboy Fireman's Relief Assoc.	Amboy	02035	\$90,593	\$72,182	\$18,411	\$11,112	60.36%	\$4,000	21.73%	\$0	0.00%	\$2,298	12.48%	\$6,298	34.21%	***
Amvets Post 1 Mendota	Mendota	19091	\$11,139,700	\$9,503,745	\$1,635,955	\$1,048,913	64.12%	\$58,268	3.56%	\$3,000	0.18%	\$527,675	32.25%	\$588,943	36.00%	***
Amvets Post 12 Hibbing	Hibbing	32537	\$2,495,138	\$2,041,523	\$453,614	\$330,781	72.92%	\$12,337	2.72%	\$398	0.09%	\$133,561	29.44%	\$146,296	32.25%	***
Andover Football Assoc.	Andover	36655	\$4,754,532	\$3,893,952	\$860,580	\$382,179	44.41%	\$158,865	18.46%	\$0	0.00%	\$298,174	34.65%	\$457,039	53.11%	***
Andover Huskies Youth Hockey Asso	Andover	35843	\$5,379,637	\$4,536,604	\$843,033	\$376,820	44.70%	\$190,291	22.57%	\$0	0.00%	\$281,594	33.40%	\$471,884	55.97%	***
Annandale Firefighters Relief Assoc	Annandale	02746	\$1,220,107	\$1,079,363	\$140,745	\$91,728	65.17%	\$43,500	30.91%	\$0	0.00%	\$21,511	15.28%	\$65,011	46.19%	***
Annandale Lions Club	Annandale	02921	\$2,218,895	\$1,858,683	\$360,212	\$192,979	53.57%	\$71,995	19.99%	\$0	0.00%	\$86,338	23.97%	\$158,333	43.96%	***
Anoka Area Hockey Assoc	Anoka	03035	\$5,128,293	\$4,385,998	\$742,295	\$319,120	42.99%	\$28,514	3.84%	\$184,373	24.84%	\$215,372	29.01%	\$428,259	57.69%	XXXXX
Anoka Area Ice Arena Assoc	Anoka	02926	\$6,862,622	\$5,899,588	\$963,034	\$520,854	54.08%	\$37,974	3.94%	\$84,464	8.77%	\$306,156	31.79%	\$428,593	44.50%	***
Apple Valley Hockey Assoc.	Apple Valley	01711	\$7,900,221	\$6,829,862	\$1,070,359	\$410,481	38.35%	\$338,487	31.62%	\$0	0.00%	\$338,232	31.60%	\$676,719	63.22%	***

		License	Gross		Net	ALLOWABLE EX	PENSES			LAWFUL	PURPOS	SE EXPENDITU	JRES		į	
Organization Name	City	Number	Receipts	Prizes	Receipts	TOTAL	%	Charitable	%	Other	%	Taxes/Fees	%	TOTAL	%	STAR RATING
Armstrong Cooper Youth Hockey Ass	New Hope	05723	\$5,310,660	\$4,410,445	\$900,215	\$461,827	51.30%	\$113,474	12.61%	\$0	0.00%	\$305,943	33.99%	\$419,417	46.59%	***
Audubon Vol Fire Dept	Audubon	00613	\$227,848	\$179,291	\$48,557	\$37,001	76.20%	\$12,150	25.02%	\$0	0.00%	\$4,821	9.93%	\$16,971	34.95%	***
Austin Area Commission for the Arts	Austin	04427	\$250,317	\$196,839	\$53,478	\$39,772	74.37%	\$10,500	19.63%	\$0	0.00%	\$6,218	11.63%	\$16,718	31.26%	***
Avon Lions Club	Avon	02668	\$794,034	\$703,940	\$90,094	\$59,455	65.99%	\$23,562	26.15%	\$0	0.00%	\$9,757	10.83%	\$33,319	36.98%	***
Babe Ruth League	Brooklyn Park	03273	\$2,688,259	\$1,985,819	\$702,440	\$599,319	85.32%	\$10,171	1.45%	\$0	0.00%	\$99,991	14.23%	\$110,161	15.68%	*
Badger Jaycees	Badger	02315	\$763,607	\$642,084	\$121,523	\$81,287	66.89%	\$26,153	21.52%	\$0	0.00%	\$14,425	11.87%	\$40,578	33.39%	***
Bagley Youth Hockey Assoc.	Bagley	92996	\$301,449	\$236,785	\$64,664	\$34,234	52.94%	\$17,350	26.83%	\$0	0.00%	\$7,257	11.22%	\$24,607	38.05%	***
Barnesville Booster Club	Barnesville	02656	\$612,900	\$501,090	\$111,810	\$55,845	49.95%	\$70,279	62.86%	\$0	0.00%	\$13,714	12.27%	\$83,993	75.12%	***
Barrett Fire Dept Relief Assoc	Elbow Lake	03553	\$477,408	\$417,723	\$59,685	\$33,298	55.79%	\$17,650	29.57%	\$0	0.00%	\$5,849	9.80%	\$23,499	39.37%	***
Baseball Assoc. 191	Apple Valley	05455	\$455,842	\$379,174	\$76,668	\$46,640	60.83%	\$36,924	48.16%	\$0	0.00%	\$8,056	10.51%	\$44,980	58.67%	***
Baudette Area Arena	Baudette	03248	\$1,237,709	\$992,821	\$244,888	\$97,992	40.02%	\$85,279	34.82%	\$0	0.00%	\$56,739	23.17%	\$142,018	57.99%	***
Baudette Fire Dept Relief Assoc	Baudette	02839	\$287,720	\$239,699	\$48,021	\$33,611	69.99%	\$12,000	24.99%	\$0	0.00%	\$5,460	11.37%	\$17,460	36.36%	***
Baxter Lions Club	Baxter	00501	\$770,549	\$622,473	\$148,076	\$89,815	60.65%	\$42,356	28.60%	\$0	0.00%	\$22,903	15.47%	\$65,259	44.07%	***
Baxter Snowmobile Club	Baxter	34879	\$776,922	\$635,787	\$141,135	\$67,337	47.71%	\$29,922	21.20%	\$0	0.00%	\$17,475	12.38%	\$47,397	33.58%	***
B-Dale Club	Roseville	00330	\$219,264	\$170,809	\$48,455	\$26,049	53.76%	\$10,212	21.08%	\$6,968	14.38%	\$7,144	14.74%	\$24,324	50.20%	***
Becker Youth Sports Assoc	Becker	31939	\$146,437	\$116,068	\$30,369	\$29,114	95.87%	\$5,799	19.10%	\$0	0.00%	\$3,447	11.35%	\$9,246	30.44%	***
Belgrade Lions Club	Belgrade	01784	\$622,047	\$518,685	\$103,362	\$49,889	48.27%	\$43,999	42.57%	\$2,000	1.93%	\$11,137	10.77%	\$57,136	55.28%	***
Belle Plaine Chamber of Commerce	Belle Plaine	03153	\$2,165,974	\$1,851,624	\$314,349	\$156,853	49.90%	\$81,374	25.89%	\$0	0.00%	\$76,492	24.33%	\$157,865	50.22%	***
Belle Plaine Friends of the Library	Belle Plaine	03520	\$508,434	\$429,170	\$79,264	\$49,179	62.04%	\$19,383	24.45%	\$0	0.00%	\$15,090	19.04%	\$34,473	43.49%	***
Belview Firemen's Relief Assoc	Belview	05297	\$66,421	\$55,074	\$11,347	\$9,402	82.86%	\$6,000	52.88%	\$0	0.00%	\$1,688	14.87%	\$7,688	67.75%	***
Bemidji Baseball Assoc., Inc	Bemidji	03134	\$735,056	\$605,921	\$129,135	\$64,467	49.92%	\$22,325	17.29%	\$0	0.00%	\$17,443	13.51%	\$39,768	30.80%	***
Benson Hockey Assoc	Benson	01823	\$3,747,568	\$3,207,461	\$540,108	\$225,205	41.70%	\$143,820	26.63%	\$0	0.00%	\$158,815	29.40%	\$302,635	56.03%	***
Bethlehem Academy	Faribault	01795	\$443,427	\$338,207	\$105,220	\$53,560	50.90%	\$39,416	37.46%	\$0	0.00%	\$12,244	11.64%	\$51,660	49.10%	***
Big Falls Lions Club	Big Falls	02989	\$130,383	\$106,285	\$24,098	\$13,133	54.50%	\$8,970	37.22%	\$0	0.00%	\$2,875	11.93%	\$11,845	49.15%	***
Bird Island Lions	Bird Island	04616	\$506,160	\$429,493	\$76,667	\$43,329	56.52%	\$27,006	35.23%	\$0	0.00%	\$8,156	10.64%	\$35,162	45.86%	***
Blackduck Vol. Fire Relief Assoc	Blackduck	01944	\$583,079	\$471,922	\$111,156	\$56,861	51.15%	\$47,164	42.43%	\$0	0.00%	\$11,984	10.78%	\$59,148	53.21%	XXXX
Blaine Youth Hockey Assoc	Blaine	00776	\$13,156,412	\$11,000,106	\$2,156,306	\$588,049	27.27%	\$837,655	38.85%	\$0	0.00%	\$736,178	34.14%	\$1,573,833	72.99%	***
Blaine's Blazin 4th, Inc.	Blaine	92932	\$6,582,841	\$5,420,169	\$1,162,672	\$444,279	38.21%	\$292,045	25.12%	\$0	0.00%	\$380,856	32.76%	\$672,901	57.88%	***
Blooming Prairie Servicemen's Club	Blooming Prairie	00620	\$177,753	\$139,196	\$38,557	\$10,038	26.03%	\$4,469	11.59%	\$20,653	53.56%	\$4,222	10.95%	\$29,344	76.11%	***
Bloomington Lions Club	Bloomington	01670	\$2,723,389	\$2,347,185	\$376,204	\$152,683	40.59%	\$119,411	31.74%	\$0	0.00%	\$104,308	27.73%	\$223,719	59.47%	
Bluffton Baseball Assoc	Bluffton	02267	\$804,215	\$686,574	\$117,641	\$53,842	45.77%	\$43,360	36.86%	\$0	0.00%	\$14,855	12.63%	\$58,215	49.48%	***
Borup Community Club	Borup	01894	\$577,281	\$473,627	\$103,655	\$53,071	51.20%	\$23,364	22.54%	\$3,314	3.20%	\$12,093	11.67%	\$38,771	37.40%	***
Bowlus Firemen's Relief Assoc	Bowlus	02719	\$448,607	\$371,235	\$77,372		50.65%	\$21,300	27.53%	\$0	0.00%	\$8,312	10.74%	\$29,612	38.27%	***
Boyd Firemen's Relief Assoc	Boyd	02747	\$383,831	\$323,160	\$60,671	\$29,329	48.34%	\$18,203	30.00%	\$0	0.00%	\$6,444	10.62%	\$24,647	40.62%	***

		License	Gross		Net	ALLOWABLE EX	PENSES			LAWFUL	PURPOS	SE EXPENDITU	JRES .		į	
Organization Name	City	Number	Receipts	Prizes	Receipts	TOTAL	%	Charitable	%	Other	%	Taxes/Fees	%	TOTAL	%	STAR RATING
Brainerd Lions Club	Brainerd	02761	\$2,042,849	\$1,747,464	\$295,385	\$149,328	50.55%	\$64,712	21.91%	\$0	0.00%	\$76,055	25.75%	\$140,767	47.66%	***
Brainerd Snodeos	Brainerd	05604	\$329,665	\$275,629	\$54,036	\$26,638	49.30%	\$19,216	35.56%	\$0	0.00%	\$6,086	11.26%	\$25,302	46.82%	***
Brandon Firemen's Relief Assoc	Brandon	02289	\$1,646,856	\$1,389,913	\$256,943	\$81,600	31.76%	\$97,919	38.11%	\$0	0.00%	\$61,669	24.00%	\$159,588	62.11%	***
Breckenridge Fire Relief Assoc	Breckenridge	01117	\$385,736	\$328,322	\$57,414	\$37,127	64.67%	\$15,250	26.56%	\$0	0.00%	\$5,553	9.67%	\$20,803	36.23%	***
Breckenridge Youth Hockey Assoc	Breckenridge	01426	\$490,081	\$391,260	\$98,821	\$44,288	44.82%	\$28,527	28.87%	\$0	0.00%	\$10,403	10.53%	\$38,930	39.39%	***
Breezy Point Figure Skating Club	Breezy Point	93244	\$172,821	\$137,572	\$35,249	\$14,383	40.80%	\$21,431	60.80%	\$0	0.00%	\$5,465	15.50%	\$26,896	76.30%	***
Brooklyn Center Lions Club	Brooklyn Center	01834	\$624,444	\$545,778	\$78,666	\$56,481	71.80%	\$24,900	31.65%	\$0	0.00%	\$8,267	10.51%	\$33,167	42.16%	***
Brooten Commercial Club	Brooten	03575	\$875,031	\$684,833	\$190,198	\$90,912	47.80%	\$64,433	33.88%	\$0	0.00%	\$27,223	14.31%	\$91,656	48.19%	***
Browerville Lions Club	Browerville	03194	\$264,578	\$209,979	\$54,599	\$25,637	46.95%	\$21,211	38.85%	\$0	0.00%	\$5,924	10.85%	\$27,135	49.70%	***
Brownsdale Firemen's Relief Assoc.	Brownsdale	02810	\$132,374	\$101,721	\$30,654	\$15,561	50.76%	\$16,936	55.25%	\$0	0.00%	\$3,604	11.76%	\$20,540	67.01%	***
Brownton Lions Club	Brownton	02430	\$564,296	\$473,679	\$90,617	\$46,545	51.36%	\$30,912	34.11%	\$0	0.00%	\$8,698	9.60%	\$39,610	43.71%	***
Buckman Trailblazers Snowmobile Cl	Pierz	03186	\$201,531	\$161,755	\$39,776	\$26,493	66.61%	\$12,799	32.18%	\$0	0.00%	\$4,681	11.77%	\$17,480	43.95%	***
Buffalo Lake Lions Club	Buffalo Lake	02798	\$250,982	\$208,193	\$42,789	\$28,588	66.81%	\$10,131	23.68%	\$0	0.00%	\$4,694	10.97%	\$14,825	34.65%	***
Buffalo Lions Club	Buffalo	01865	\$864,127	\$725,720	\$138,407	\$86,614	62.58%	\$26,198	18.93%	\$0	0.00%	\$19,934	14.40%	\$46,132	33.33%	***
Buffalo Youth Hockey Assoc.	Buffalo	02299	\$3,651,203	\$3,057,989	\$593,215	\$242,384	40.86%	\$150,150	25.31%	\$0	0.00%	\$172,505	29.08%	\$322,655	54.39%	***
Buhl Fire Relief Assoc	Buhl	03601	\$111,113	\$91,465	\$19,648	\$16,608	84.53%	\$510	2.60%	\$0	0.00%	\$1,878	9.56%	\$2,388	12.15%	*
Burnsville Hockey Club	Burnsville	04433	\$3,774,800	\$3,156,725	\$618,075	\$324,455	52.49%	\$89,362	14.46%	\$0	0.00%	\$194,304	31.44%	\$283,666	45.90%	***
Burnsville Lions Club	Burnsville	03336	\$11,010,367	\$9,651,264	\$1,359,103	\$545,631	40.15%	\$347,740	25.59%	\$0	0.00%	\$444,079	32.67%	\$791,819	58.26%	***
Caledonia Sno-Gophers Snowmobile	Brownsville	04864	\$493,696	\$406,395	\$87,301	\$43,751	50.11%	\$2,882	3.30%	\$22,742	26.05%	\$9,398	10.77%	\$35,022	40.12%	***
Caledonia Vol. Fire Department Relie	Caledonia	34760	\$123,414	\$102,720	\$20,694	\$12,305	59.46%	\$7,745	37.43%	\$0	0.00%	\$2,026	9.79%	\$9,771	47.21%	***
Cambridge Drift Dusters	Cambridge	92521	\$467,176	\$374,010	\$93,166	\$58,172	62.44%	\$18,250	19.59%	\$0	0.00%	\$10,775	11.57%	\$29,025	31.15%	***
Cambridge-Isanti Hockey Assoc.	Isanti	03817	\$2,452,899	\$2,051,781	\$401,118	\$213,501	53.23%	\$90,828	22.64%	\$0	0.00%	\$96,113	23.96%	\$186,941	46.61%	***
Cambridge-Isanti Redbirds Inc	Isanti	03510	\$247,946	\$199,643	\$48,303	\$16,528	34.22%	\$43,755	90.58%	\$0	0.00%	\$6,145	12.72%	\$49,900	103.31%	***
Camp Winnebago	Caledonia	05320	\$90,416	\$64,293	\$26,123	\$2,684	10.27%	\$15,000	57.42%	\$0	0.00%	\$3,061	11.72%	\$18,061	69.14%	***
Canby Fire Dept Relief Assoc	Canby	02587	\$228,719	\$184,673	\$44,046	\$14,907	33.84%	\$13,400	30.42%	\$600	1.36%	\$4,181	9.49%	\$18,181	41.28%	***
Cannon Falls Fire Dept Relief Assoc	Cannon Falls	03129	\$576,295	\$462,093	\$114,202	\$68,170	59.69%	\$34,950	30.60%	\$0	0.00%	\$13,299	11.65%	\$48,249	42.25%	***
Carlos Lions Club	Eagle Bend	05899	\$2,275,600	\$2,005,860	\$269,739	\$126,099	46.75%	\$72,255	26.79%	\$500	0.19%	\$64,965	24.08%	\$137,720	51.06%	***
Carver Lions Club	Carver	01745	\$720,954	\$609,261	\$111,693	\$56,669	50.74%	\$37,921	33.95%	\$0	0.00%	\$11,847	10.61%	\$49,768	44.56%	***
Catholic Eldercare Community Found	Minneapolis	30684	\$1,775,869	\$1,478,336	\$297,533	\$165,072	55.48%	\$57,400	19.29%	\$0	0.00%	\$85,449	28.72%	\$142,849	48.01%	***
CC Riders Snowmobile Club	Canyon	05531	\$1,327,543	\$1,102,696	\$224,847	\$151,519	67.39%	\$19,623	8.73%	\$0	0.00%	\$50,548	22.48%	\$70,172	31.21%	***
Centennial HS Football Booster Club	Circle Pines	93215	\$2,236,805	\$1,897,797	\$339,008	\$173,846	51.28%	\$64,535	19.04%	\$0	0.00%	\$89,279	26.34%	\$153,814	45.37%	***
Centennial Youth Hockey Assoc	Circle Pines	03934	\$11,013,351	\$9,392,444	\$1,620,907	\$735,442	45.37%	\$348,467	21.50%	\$0	0.00%	\$523,489	32.30%	\$871,956	53.79%	***
Center City Fire Relief Assoc	Center City	02236	\$881,300	\$767,694	\$113,606		48.15%	\$33,740	29.70%	\$0	0.00%	\$14,205	12.50%	\$47,945	42.20%	***
Central Minn Sexual Assault Ctr	St. Cloud	02169	\$23,228	\$16,593	\$6,635		127.57%	\$0	0.00%	\$0	0.00%		20.38%	\$1,352	20.38%	**

		License	Gross		Net	ALLOWABLE EX	PENSES			LAWFUL	PURPOS	SE EXPENDITI	URES			
Organization Name	City	Number	Receipts	Prizes	Receipts	TOTAL	%	Charitable	%	Other	%	Taxes/Fees	%	TOTAL	%	STAR RATING
Central Minnesota Noon Optimist Clu	t St. Cloud	32368	\$890,574	\$718,549	\$172,025	\$103,403	60.11%	\$34,653	20.14%	\$0	0.00%	\$24,691	14.35%	\$59,344	34.50%	***
Champlin Park Baseball Assoc.	Champlin	92993	\$4,159,419	\$3,437,856	\$721,563	\$334,735	46.39%	\$111,868	15.50%	\$0	0.00%	\$228,160	31.62%	\$340,028	47.12%	***
Champlin Park Hockey Assoc	Champlin	04865	\$4,069,247	\$3,527,902	\$541,345	\$270,542	49.98%	\$88,500	16.35%	\$0	0.00%	\$158,958	29.36%	\$247,458	45.71%	***
Champlin-Dayton Athletic Assoc.	Champlin	31980	\$4,057,088	\$3,529,473	\$527,615	\$221,868	42.05%	\$149,945	28.42%	\$0	0.00%	\$158,512	30.04%	\$308,457	58.46%	***
Chaska Lions Club	Chaska	01070	\$2,244,790	\$1,895,663	\$349,127	\$165,432	47.38%	\$88,444	25.33%	\$3,500	1.00%	\$91,579	26.23%	\$183,523	52.57%	***
Chatfield Athletic's Club	Chatfield	03071	\$459,665	\$371,343	\$88,322	\$34,991	39.62%	\$27,773	31.44%	\$0	0.00%	\$8,208	9.29%	\$35,981	40.74%	***
Chatfield Firefighters Activities Association	Chatfield	03377	\$1,648,976	\$1,425,122	\$223,854	\$109,976	49.13%	\$63,354	28.30%	\$0	0.00%	\$47,878	21.39%	\$111,232	49.69%	***
Chicagami	Eveleth	01483	\$1,902,275	\$1,562,961	\$339,314	\$178,030	52.47%	\$68,769	20.27%	\$0	0.00%	\$93,079	27.43%	\$161,848	47.70%	***
Chisago City Fire Relief Assoc	Chisago City	02391	\$2,568,190	\$2,155,553	\$412,637	\$240,152	58.20%	\$46,852	11.35%	\$0	0.00%	\$120,659	29.24%	\$167,511	40.60%	***
Chisago Lakes Area Rec. Assoc	Lindstrom	02577	\$1,230,580	\$1,009,871	\$220,709	\$116,831	52.93%	\$49,329	22.35%	\$0	0.00%	\$46,383	21.02%	\$95,712	43.37%	***
Chops Inc	Minneapolis	31322	\$8,495,040	\$7,269,897	\$1,225,143	\$581,400	47.46%	\$254,277	20.75%	\$0	0.00%	\$387,180	31.60%	\$641,457	52.36%	***
Church of St. Thomas Aquinas Intern	a International Falls	01336	\$41,246	\$27,066	\$14,180	\$773	5.45%	\$7,000	49.36%	\$0	0.00%	\$1,504	10.61%	\$8,504	59.97%	***
C-I Quarterback Club	Ironton	02536	\$1,666,094	\$1,417,436	\$248,658	\$146,101	58.76%	\$46,685	18.77%	\$0	0.00%	\$54,420	21.89%	\$101,105	40.66%	***
Claremont Area Chamber of Comme	r Claremont	05159	\$888,853	\$719,347	\$169,506	\$94,480	55.74%	\$65,503	38.64%	\$0	0.00%	\$29,734	17.54%	\$95,237	56.19%	***
Clarissa Lions Club	Clarissa	02048	\$219,734	\$180,500	\$39,234	\$23,774	60.60%	\$11,583	29.52%	\$0	0.00%	\$4,350	11.09%	\$15,933	40.61%	***
Clarkfield Lions Club	Clarkfield	33272	\$182,677	\$150,623	\$32,054	\$19,687	61.42%	\$8,401	26.21%	\$0	0.00%	\$3,677	11.47%	\$12,078	37.68%	***
Clear Lake Lions Club	Clear Lake	01790	\$3,737,337	\$3,154,703	\$582,634	\$263,241	45.18%	\$136,784	23.48%	\$1,000	0.17%	\$169,398	29.07%	\$307,182	52.72%	***
Clearbrook Community Club	Clearbrook	00778	\$537,984	\$457,914	\$80,070	\$44,953	56.14%	\$24,527	30.63%	\$600	0.75%	\$7,744	9.67%	\$32,871	41.05%	***
Clearwater Lions Club	Clearwater	02167	\$1,430,375	\$1,198,918	\$231,457	\$121,027	52.29%	\$36,915	15.95%	\$0	0.00%	\$49,428	21.36%	\$86,343	37.30%	***
Clearwater Trail Blazers Snowmobile	Gonvick	32290	\$550,607	\$438,365	\$112,242	\$54,827	48.85%	\$32,347	28.82%	\$10,000	8.91%	\$11,882	10.59%	\$54,229	48.31%	***
Clements Fire Dept Relief Assoc	Clements	31542	\$183,288	\$140,020	\$43,268	\$22,231	51.38%	\$19,660	45.44%	\$0	0.00%	\$5,578	12.89%	\$25,238	58.33%	***
Cleveland Firemen's Relief Assoc.	Cleveland	02951	\$503,188	\$402,580	\$100,608	\$50,143	49.84%	\$28,000	27.83%	\$0	0.00%	\$11,445	11.38%	\$39,445	39.21%	***
Climax Community Club	Climax	01246	\$1,005,778	\$866,621	\$139,157	\$66,362	47.69%	\$51,839	37.25%	\$4,978	3.58%	\$19,680	14.14%	\$76,497	54.97%	***
Climb Inc	Inver Grove Heigh	02002	\$11,880,047	\$9,841,504	\$2,038,544	\$946,093	46.41%	\$311,572	15.28%	\$0	0.00%	\$727,630	35.69%	\$1,039,203	50.98%	***
Cloquet Amateur Hockey Assoc	Cloquet	01224	\$1,283,884	\$1,128,972	\$154,912	\$96,573	62.34%	\$13,528	8.73%	\$0	0.00%	\$23,763	15.34%	\$37,291	24.07%	**
Cloquet Amateur Hockey Womens A	u Cloquet	04882	\$1,162,743	\$977,087	\$185,656	\$105,488	56.82%	\$1,260	0.68%	\$32,000	17.24%	\$32,422	17.46%	\$65,682	35.38%	***
Club Almar Sports Inc	St. Cloud	01557	\$313,273	\$243,486	\$69,787	\$19,130	27.41%	\$38,300	54.88%	\$700	1.00%	\$7,992	11.45%	\$46,992	67.34%	***
Cokato Firefighters Relief Assoc	Cokato	33641	\$184,820	\$128,888	\$55,932	\$24,755	44.26%	\$30,513	54.55%	\$0	0.00%	\$5,178	9.26%	\$35,691	63.81%	***
Cold Spring Fire Dept Relief Assoc	Cold Spring	05054	\$283,346	\$227,796	\$55,550	\$32,352	58.24%	\$17,604	31.69%	\$0	0.00%	\$5,244	9.44%	\$22,848	41.13%	***
Cold Spring Lions Club	Richmond	02364	\$355,194	\$300,798	\$54,396	\$34,821	64.01%	\$16,932	31.13%	\$0	0.00%	\$5,174	9.51%	\$22,106	40.64%	***
Cologne Firemans Relief Assoc	Cologne	00709	\$375,617	\$311,877	\$63,740	\$39,306	61.67%	\$18,764	29.44%	\$0	0.00%	\$7,014	11.00%	\$25,778	40.44%	***
Columbia Heights Athletic Boosters (-	02072	\$1,355,674	\$1,021,470	\$334,204	\$163,302	48.86%		28.22%	\$0	0.00%	\$74,682	22.35%	\$169,011	50.57%	
Community Charities of Minnesota	Mankato	02650	\$9,890,879	\$8,183,253	\$1,707,626		49.28%		16.43%	\$500	0.03%	\$607,892	35.60%	\$888,880	52.05%	A A A A A
Community Connection of Sauk Cent	r Sauk Centre	34704	\$578,684	\$493,036	\$85,648		61.80%		31.61%	\$0	0.00%		9.72%	\$35,399	41.33%	

		License	Gross		Net	ALLOWABLE EX	(PENSES			LAWFUL	PURPOS	E EXPENDITU	JRES		į	
Organization Name	City	Number	Receipts	Prizes	Receipts	TOTAL	%	Charitable	%	Other	%	Taxes/Fees	%	TOTAL	%	STAR RATING
Confidence Learning Center	East Gull Lake	00691	\$8,915,674	\$7,226,046	\$1,689,628	\$849,376	50.27%	\$296,197	17.53%	\$0	0.00%	\$555,454	32.87%	\$851,650	50.40%	***
Cook Firemens Relief Assoc.	Cook	03754	\$253,035	\$197,536	\$55,499	\$31,642	57.01%	\$19,050	34.32%	\$100	0.18%	\$5,998	10.81%	\$25,148	45.31%	***
Cook Timberwolves Snowmobile Clu	b Cook	05108	\$391,085	\$315,785	\$75,300	\$41,268	54.80%	\$21,992	29.21%	\$0	0.00%	\$6,673	8.86%	\$28,665	38.07%	***
Coon Lake Community & Senior Ctr	Wyoming	03403	\$697,407	\$569,475	\$127,932	\$59,555	46.55%	\$20,273	15.85%	\$3,302	2.58%	\$17,899	13.99%	\$41,475	32.42%	***
Coon Rapids Lions Club	Coon Rapids	00013	\$1,664,892	\$1,360,939	\$303,953	\$201,115	66.17%	\$29,923	9.84%	\$0	0.00%	\$72,857	23.97%	\$102,780	33.81%	***
Coon Rapids Mat Bandits Wrestling	Coon Rapids	05645	\$6,916,156	\$5,818,542	\$1,097,615	\$545,492	49.70%	\$212,876	19.39%	\$0	0.00%	\$333,499	30.38%	\$546,375	49.78%	***
Coon Rapids National Little League	Anoka	04404	\$4,088,852	\$3,401,768	\$687,084	\$325,702	47.40%	\$142,236	20.70%	\$0	0.00%	\$216,813	31.56%	\$359,049	52.26%	***
Coon Rapids Youth Hockey Assoc	Coon Rapids	35285	\$5,220,036	\$4,367,035	\$853,000	\$385,888	45.24%	\$201,919	23.67%	\$0	0.00%	\$245,947	28.83%	\$447,866	52.50%	***
Cormorant Lakes Sportsman Club	Audubon	00594	\$1,580,347	\$1,256,272	\$324,075	\$174,757	53.92%	\$93,553	28.87%	\$3,080	0.95%	\$74,828	23.09%	\$171,461	52.91%	***
Cosmos Lions Club	Cosmos	02401	\$92,159	\$77,167	\$14,992	\$8,052	53.71%	\$2,945	19.64%	\$0	0.00%	\$1,690	11.27%	\$4,635	30.92%	***
Cottage Grove Athletic Assoc	Cottage Grove	01612	\$3,065,197	\$2,559,352	\$505,845	\$280,455	55.44%	\$78,935	15.60%	\$0	0.00%	\$138,710	27.42%	\$217,645	43.03%	***
Cotter High School Winona	Winona	00450	\$1,564,894	\$1,271,252	\$293,642	\$155,754	53.04%	\$55,550	18.92%	\$0	0.00%	\$68,856	23.45%	\$124,406	42.37%	***
Cottonwood Co Game & Fish Protect	ti [,] Windom	02553	\$212,902	\$170,750	\$42,152	\$22,243	52.77%	\$17,142	40.67%	\$0	0.00%	\$4,561	10.82%	\$21,703	51.49%	***
Courtland Lions Club	Courtland	01524	\$206,909	\$157,815	\$49,094	\$25,711	52.37%	\$21,781	44.37%	\$0	0.00%	\$5,323	10.84%	\$27,104	55.21%	***
Crooked Lake Fire Fighter's Relief As	s: Outing	92334	\$340,771	\$279,239	\$61,532	\$33,246	54.03%	\$28,400	46.15%	\$100	0.16%	\$8,920	14.50%	\$37,420	60.81%	***
Crookston Baseball Assoc.	Crookston	93145	\$418,689	\$309,116	\$109,573	\$71,258	65.03%	\$26,000	23.73%	\$0	0.00%	\$13,617	12.43%	\$39,617	36.16%	***
Crookston Firefighters Assoc.	Crookston	34918	\$673,148	\$552,590	\$120,558	\$52,348	43.42%	\$3,150	2.61%	\$39,827	33.04%	\$12,019	9.97%	\$54,996	45.62%	***
Crosby Fire Relief Assoc	Crosby	02476	\$3,143,658	\$2,757,595	\$386,063	\$199,031	51.55%	\$63,725	16.51%	\$5,000	1.30%	\$105,886	27.43%	\$174,611	45.23%	***
Crosslake Ideal Lions Club	Crosslake	01487	\$1,064,358	\$856,950	\$207,408	\$93,718	45.19%	\$67,563	32.57%	\$0	0.00%	\$40,180	19.37%	\$107,743	51.95%	XXXXX
Crow River Sno Pros	Hutchinson	04900	\$1,047,355	\$869,177	\$178,178	\$79,323	44.52%	\$50,496	28.34%	\$12,082	6.78%	\$32,716	18.36%	\$95,294	53.48%	***
Crow River Youth Hockey Assoc	Delano	02425	\$2,212,515	\$1,877,858	\$334,657	\$173,093	51.72%	\$68,200	20.38%	\$0	0.00%	\$86,878	25.96%	\$155,078	46.34%	***
Crystal Lions Club	Crystal	01668	\$929,737	\$787,496	\$142,241	\$99,609	70.03%	\$24,786	17.43%	\$500	0.35%	\$21,001	14.76%	\$46,287	32.54%	***
Currie Town & Country Boosters	Currie	02568	\$327,840	\$258,434	\$69,406	\$50,782	73.17%	\$11,845	17.07%	\$0	0.00%	\$9,301	13.40%	\$21,146	30.47%	***
Cuyuna Firemen's Relief Assoc	Deerwood	02163	\$2,051,714	\$1,746,290	\$305,424	\$158,098	51.76%	\$59,314	19.42%	\$0	0.00%	\$69,818	22.86%	\$129,132	42.28%	***
Cyrus Fire Dept Relief Assoc	Cyrus	02171	\$154,097	\$124,634	\$29,463	\$19,907	67.57%	\$10,800	36.66%	\$0	0.00%	\$3,507	11.90%	\$14,307	48.56%	***
Czech & Slovak Sokol Minnesota	St. Paul	03902	\$324,128	\$263,347	\$60,781	\$35,191	57.90%	\$17,266	28.41%	\$0	0.00%	\$6,995	11.51%	\$24,261	39.92%	***
Danube Lions Club	Danube	05631	\$139,337	\$115,461	\$23,876	\$13,183	55.22%	\$10,712	44.87%	\$0	0.00%	\$2,888	12.10%	\$13,600	56.96%	***
Darfur Sportsmens Club	Darfur	34306	\$513,987	\$422,620	\$91,368	\$44,424	48.62%	\$31,234	34.19%	\$0	0.00%	\$11,529	12.62%	\$42,763	46.80%	***
Dawson Fire Department Relief Asso	Dawson	33444	\$2,008,737	\$1,684,755	\$323,982	\$156,302	48.24%	\$99,839	30.82%	\$0	0.00%	\$82,437	25.45%	\$182,276	56.26%	****
Dayton Lions Club	Osseo	01875	\$1,401,343	\$1,169,243	\$232,100	\$107,640	46.38%	\$65,203	28.09%	\$0	0.00%	\$46,488	20.03%	\$111,691	48.12%	***
Dead Broke Saddle Club	Hugo	03800	\$2,153,298	\$1,753,009	\$400,289	\$212,564	53.10%	\$60,396	15.09%	\$3,444	0.86%	\$112,535	28.11%	\$176,375	44.06%	***
Deer Creek Lions Club	Deer Creek	02157	\$425,497	\$336,261	\$89,236	\$54,845	61.46%	\$18,266	20.47%	\$100	0.11%	\$10,111	11.33%	\$28,477	31.91%	***
Deerwood Fire Relief Assoc	Deerwood	03780	\$888,430	\$735,912	\$152,517	\$118,994	78.02%	\$25,954	17.02%	\$0	0.00%	\$23,000	15.08%	\$48,954	32.10%	***
Defeat of Jesse James Days Commi	tt Northfield	05596	\$262,454	\$212,814	\$49,640	\$29,695	59.82%	\$15,750	31.73%	\$0	0.00%	\$4,880	9.83%	\$20,630	41.56%	***

		License	Gross		Net	ALLOWABLE EX	PENSES			LAWFUL	PURPOS	SE EXPENDITU	IRES		i	
Organization Name	City	Number	Receipts	Prizes	Receipts	TOTAL	%	Charitable	%	Other	%	Taxes/Fees	%	TOTAL	%	STAR RATING
Dennison Lions Club	Dennison	02762	\$104,181	\$75,938	\$28,243	\$20,135	71.29%	\$5,207	18.44%	\$0	0.00%	\$3,449	12.21%	\$8,656	30.65%	***
Dent Firefighters Relief Assoc	Dent	02891	\$1,054,611	\$862,204	\$192,407	\$95,290	49.53%	\$61,950	32.20%	\$0	0.00%	\$38,296	19.90%	\$100,246	52.10%	XXXX
Dent Lions Club	Dent	01980	\$445,322	\$366,962	\$78,360	\$51,958	66.31%	\$22,607	28.85%	-\$1,000	-1.28%	\$7,498	9.57%	\$29,105	37.14%	***
Detroit Lakes Shrine Club	Detroit Lakes	02477	\$1,171,836	\$982,230	\$189,607	\$114,764	60.53%	\$33,091	17.45%	\$0	0.00%	\$34,001	17.93%	\$67,092	35.38%	***
Detroit Lakes Youth Hockey Assoc	Detroit Lakes	99011	\$349,501	\$264,552	\$84,949	\$38,875	45.76%	\$30,500	35.90%	\$0	0.00%	\$8,826	10.39%	\$39,326	46.29%	***
Dexter Firefighters Relief Assoc	Dexter	03143	\$506,386	\$415,237	\$91,149	\$43,652	47.89%	\$26,500	29.07%	\$1,200	1.32%	\$8,684	9.53%	\$36,384	39.92%	***
Dilworth Lions Club	Dilworth	01877	\$611,808	\$478,872	\$132,936	\$57,027	42.90%	\$49,373	37.14%	\$700	0.53%	\$12,532	9.43%	\$62,606	47.09%	***
District 284 Youth Hockey Assoc	Plymouth	27345	\$2,183,501	\$1,813,341	\$370,160	\$168,456	45.51%	\$114,902	31.04%	\$0	0.00%	\$86,930	23.48%	\$201,832	54.53%	XXXX
Divine Mercy Church & School	Faribault	01632	\$926,222	\$758,283	\$167,939	\$66,502	39.60%	\$77,008	45.85%	\$200	0.12%	\$24,228	14.43%	\$101,436	60.40%	XXXX
Douglas Area Trail Assoc	Alexandria	05642	\$2,118,262	\$1,747,179	\$371,083	\$164,587	44.35%	\$71,474	19.26%	\$22,719	6.12%	\$103,977	28.02%	\$198,171	53.40%	***
Dover Fire Relief Assoc.	Dover	03056	\$2,615,761	\$2,102,762	\$512,999	\$280,602	54.70%	\$53,460	10.42%	\$0	0.00%	\$178,407	34.78%	\$231,867	45.20%	***
Dr. J. E. Le Clerc Council 2895 K of	C Le Sueur	33450	\$1,046,096	\$883,117	\$162,979	\$84,566	51.89%	\$56,576	34.71%	\$0	0.00%	\$27,857	17.09%	\$84,433	51.81%	***
Duelm Area Lions Club	Duelm	35992	\$150,393	\$78,626	\$71,767	\$6,393	8.91%	\$20,588	28.69%	\$4,281	5.97%	\$6,912	9.63%	\$31,782	44.28%	***
Duluth Curling Club	Duluth	05277	\$1,072,757	\$896,032	\$176,725	\$84,701	47.93%	\$57,982	32.81%	\$0	0.00%	\$36,891	20.87%	\$94,873	53.68%	***
Duluth Softball Players Assoc.	Duluth	02794	\$910,695	\$748,930	\$161,764	\$123,346	76.25%	\$2,751	1.70%	\$0	0.00%	\$31,700	19.60%	\$34,452	21.30%	**
Dundas Baseball Assoc	Dundas	02112	\$412,276	\$340,610	\$71,666	\$43,698	60.97%	\$24,180	33.74%	\$0	0.00%	\$7,424	10.36%	\$31,604	44.10%	***
Eagan Hockey Assoc	Eagan	02145	\$9,804,420	\$8,605,505	\$1,198,915	\$487,630	40.67%	\$323,965	27.02%	-\$150	-0.01%	\$403,157	33.63%	\$726,972	60.64%	***
Eagan Lions Club	Eagan	02228	\$2,397,302	\$2,071,859	\$325,443	\$160,202	49.23%	\$76,703	23.57%	\$0	0.00%	\$81,042	24.90%	\$157,746	48.47%	***
Eagle Bend Fire Dept Relief Assoc	Eagle Bend	02356	\$311,365	\$240,746	\$70,619	\$38,681	54.77%	\$22,625	32.04%	\$0	0.00%	\$7,254	10.27%	\$29,879	42.31%	***
Eagle Bend Lions Club	Eagle Bend	05417	\$371,389	\$292,819	\$78,570	\$30,516	38.84%	\$43,325	55.14%	\$0	0.00%	\$7,944	10.11%	\$51,269	65.25%	***
Eagle Lake Fire Relief Assoc	Eagle Lake	02142	\$594,432	\$499,356	\$95,076	\$46,292	48.69%	\$32,350	34.03%	\$0	0.00%	\$10,433	10.97%	\$42,783	45.00%	***
Eagles Aerie 1243 Winona	Winona	00242	\$1,761,633	\$1,393,883	\$367,750	\$187,886	51.09%	\$35,427	9.63%	\$42,717	11.62%	\$99,091	26.95%	\$177,236	48.19%	***
Eagles Aerie 1460 Faribault	Faribault	00741	\$762,335	\$596,189	\$166,146	\$106,637	64.18%	\$18,031	10.85%	\$24,475	14.73%	\$19,115	11.50%	\$61,621	37.09%	***
Eagles Aerie 1791 Owatonna	Owatonna	00333	\$1,108,869	\$872,619	\$236,251	\$105,203	44.53%	\$1,078	0.46%	\$85,107	36.02%	\$37,308	15.79%	\$123,493	52.27%	***
Eagles Aerie 2228 Zumbro Rocheste	er Rochester	00674	\$1,452,879	\$1,110,319	\$342,560	\$143,525	41.90%	\$54,318	15.86%	\$75,831	22.14%	\$65,002	18.98%	\$195,151	56.97%	***
Eagles Aerie 2242 Northfield	Northfield	00318	\$380,804	\$305,858	\$74,945	\$44,606	59.52%	\$2,100	2.80%	\$25,896	34.55%	\$6,989	9.33%	\$34,985	46.68%	***
Eagles Aerie 2258 Albert Lea	Albert Lea	00060	\$809,550	\$646,640	\$162,910	\$80,717	49.55%	\$21,692	13.32%	\$40,229	24.69%	\$22,541	13.84%	\$84,462	51.85%	***
Eagles Aerie 2334 Willmar	Willmar	00245	\$1,112,685	\$905,744	\$206,941	\$94,780	45.80%	\$30,545	14.76%	\$29,645	14.33%	\$33,372	16.13%	\$93,563	45.21%	***
Eagles Aerie 2339 Fergus Falls	Fergus Falls	00400	\$2,393,246	\$2,050,198	\$343,048	\$151,702	44.22%	\$26,705	7.78%	\$50,004	14.58%	\$91,375	26.64%	\$168,084	49.00%	***
Eagles Aerie 2342 Past Presidents (Detroit Lakes	04238	\$952,889	\$797,443	\$155,446	\$115,367	74.22%	\$12,310	7.92%	\$100	0.06%	\$18,821	12.11%	\$31,231	20.09%	**
Eagles Aerie 2368 Thief River Falls	Thief River Falls	00092	\$1,119,402	\$878,522	\$240,880	\$98,587	40.93%	\$74,450	30.91%	\$25,051	10.40%	\$26,544	11.02%	\$126,045	52.33%	***
Eagles Aerie 2469 Grand Rapids	Grand Rapids	01038	\$1,606,540	\$1,315,984	\$290,556		57.64%	\$47,359	16.30%	\$47,566	16.37%	\$59,727	20.56%	\$154,652	53.23%	***
Eagles Aerie 2617 Hallock	Hallock	01223	\$142,839	\$114,525	\$28,314	\$15,138	53.46%	\$10,800	38.14%	\$1,881	6.64%	\$3,570	12.61%	\$16,251	57.40%	XXXX
Eagles Aerie 269 Mankato	Mankato	00420	\$3,779,799	\$3,074,989	\$704,810		48.44%	\$42,279	6.00%	\$67,441	9.57%		31.33%	\$330,531	46.90%	***

		License	Gross		Net	ALLOWABLE EX	PENSES			LAWFUL	PURPOS	E EXPENDITU	JRES		į	
Organization Name	City	Number	Receipts	Prizes	Receipts	TOTAL	%	Charitable	%	Other	%	Taxes/Fees	%	TOTAL	%	STAR RATING
Eagles Aerie 287 Brainerd	Brainerd	00627	\$837,884	\$694,760	\$143,124	\$92,262	64.46%	\$21,423	14.97%	\$17,804	12.44%	\$17,543	12.26%	\$56,770	39.66%	***
Eagles Aerie 3063 Runestone Alexan	Alexandria	00046	\$1,903,112	\$1,635,658	\$267,454	\$143,349	53.60%	\$31,143	11.64%	\$33,163	12.40%	\$58,453	21.86%	\$122,758	45.90%	***
Eagles Aerie 3208 Richfield Blooming	Bloomington	00757	\$1,126,502	\$949,576	\$176,926	\$94,412	53.36%	\$14,765	8.35%	\$19,293	10.90%	\$28,695	16.22%	\$62,752	35.47%	***
Eagles Aerie 3264 Elk River	Elk River	00668	\$488,981	\$411,384	\$77,597	\$54,310	69.99%	\$6,210	8.00%	\$10,774	13.88%	\$9,744	12.56%	\$26,729	34.45%	***
Eagles Aerie 3282 Worthington	Worthington	00395	\$145,844	\$103,644	\$42,201	\$12,171	28.84%	\$5,500	13.03%	\$15,051	35.67%	\$9,199	21.80%	\$29,750	70.50%	***
Eagles Aerie 3394 Fairmont	Fairmont	00122	\$67,985	\$51,260	\$16,725	\$5,227	31.25%	\$387	2.31%	\$6,922	41.39%	\$2,123	12.69%	\$9,431	56.39%	***
Eagles Aerie 34 Minneapolis	Minneapolis	00364	\$2,459,831	\$1,991,344	\$468,487	\$232,949	49.72%	\$11,307	2.41%	\$56,280	12.01%	\$146,181	31.20%	\$213,768	45.63%	***
Eagles Aerie 3403 Luverne	Luverne	00258	\$121,115	\$87,460	\$33,655	\$16,307	48.45%	\$1,347	4.00%	\$7,388	21.95%	\$3,701	11.00%	\$12,437	36.95%	***
Eagles Aerie 3405 Marshall	Marshall	00237	\$118,672	\$78,706	\$39,966	\$26,576	66.50%	\$2,450	6.13%	\$7,907	19.78%	\$4,275	10.70%	\$14,632	36.61%	***
Eagles Aerie 3420 St. James	St. James	00323	\$1,266,629	\$1,059,035	\$207,594	\$118,180	56.93%	\$16,870	8.13%	\$24,861	11.98%	\$46,837	22.56%	\$88,568	42.66%	***
Eagles Aerie 3424 Litchfield	Litchfield	00645	\$621,516	\$520,818	\$100,698	\$40,690	40.41%	\$7,900	7.85%	\$27,603	27.41%	\$11,704	11.62%	\$47,207	46.88%	***
Eagles Aerie 3486 Karlstad	Karlstad	01585	\$264,139	\$215,513	\$48,626	\$18,857	38.78%	\$8,665	17.82%	\$10,879	22.37%	\$5,698	11.72%	\$25,241	51.91%	***
Eagles Aerie 350 Dacotah East Grand	East Grand Forks	00543	\$2,077,622	\$1,760,243	\$317,379	\$176,105	55.49%	\$19,838	6.25%	\$38,632	12.17%	\$83,141	26.20%	\$141,611	44.62%	***
Eagles Aerie 3718 New Brighton	New Brighton	00541	\$940,836	\$802,108	\$138,728	\$71,947	51.86%	\$6,675	4.81%	\$58,557	42.21%	\$16,406	11.83%	\$81,638	58.85%	***
Eagles Aerie 3918 Tracy	Tracy	00326	\$87,158	\$68,297	\$18,861	\$7,507	39.80%	\$5,100	27.04%	\$7,729	40.98%	\$2,708	14.36%	\$15,537	82.38%	***
Eagles Aerie 4031 Farmington	Farmington	01264	\$1,102,507	\$927,223	\$175,284	\$100,299	57.22%	\$16,670	9.51%	\$27,600	15.75%	\$25,745	14.69%	\$70,015	39.94%	***
Eagles Aerie 4120 Shakopee	Shakopee	01623	\$1,147,262	\$909,277	\$237,985	\$108,449	45.57%	\$43,560	18.30%	\$16,544	6.95%	\$41,418	17.40%	\$101,522	42.66%	***
Eagles Aerie 620 Morris	Morris	00260	\$583,228	\$476,418	\$106,810	\$54,630	51.15%	\$37,707	35.30%	\$2,927	2.74%	\$11,331	10.61%	\$51,965	48.65%	***
Eagles Aerie 622 St. Cloud	St. Cloud	00381	\$888,004	\$709,126	\$178,878	\$111,736	62.47%	\$16,284	9.10%	\$36,672	20.50%	\$26,291	14.70%	\$79,247	44.30%	***
Eagles Aerie 703 Lookout Austin	Austin	00412	\$1,598,687	\$1,276,732	\$321,955	\$130,654	40.58%	\$14,956	4.65%	\$83,336	25.88%	\$76,353	23.72%	\$174,646	54.25%	***
Eagles Aerie 873 Crookston	Crookston	00449	\$884,611	\$755,050	\$129,561	\$85,376	65.90%	\$11,954	9.23%	\$19,478	15.03%	\$17,942	13.85%	\$49,373	38.11%	***
Eagles Aerie 94 Stillwater	Stillwater	00259	\$2,067,860	\$1,736,621	\$331,239	\$192,118	58.00%	\$7,715	2.33%	\$42,883	12.95%	\$88,774	26.80%	\$139,372	42.08%	***
East Grand Forks Blue Line Club	East Grand Forks	01656	\$389,966	\$264,372	\$125,594	\$41,200	32.80%	\$46,445	36.98%	\$0	0.00%	\$12,389	9.86%	\$58,834	46.84%	***
East Hubbard Co Fire Dist	Akeley	05312	\$446,222	\$380,321	\$65,901	\$34,963	53.05%	\$18,006	27.32%	\$0	0.00%	\$6,977	10.59%	\$24,983	37.91%	***
Eastern Morrison County 4 Wheeler C	Pierz	05106	\$568,010	\$430,419	\$137,591	\$79,537	57.81%	\$51,500	37.43%	\$0	0.00%	\$14,782	10.74%	\$66,282	48.17%	***
Eastview Hockey Assoc	Apple Valley	36438	\$3,493,659	\$3,009,006	\$484,653	\$199,053	41.07%	\$146,760	30.28%	\$0	0.00%	\$134,437	27.74%	\$281,197	58.02%	***
Eden Valley Hawks Baseball Club	Eden Valley	02120	\$238,714	\$200,006	\$38,708	\$26,692	68.96%	\$7,900	20.41%	\$0	0.00%	\$4,891	12.64%	\$12,791	33.04%	***
Eden Valley Lions Club	Eden Valley	01530	\$1,097,749	\$892,365	\$205,383	\$97,424	47.44%	\$56,713	27.61%	\$900	0.44%	\$37,306	18.16%	\$94,919	46.22%	***
Edinburgh USA Pro Am Foundation	Brooklyn Park	36222	\$2,692,795	\$2,298,038	\$394,757	\$262,344	66.46%	\$35,538	9.00%	\$0	0.00%	\$107,020	27.11%	\$142,558	36.11%	***
Edison Community Sports Foundation	Minneapolis	01861	\$790,642	\$633,066	\$157,576	\$111,869	70.99%	\$25,000	15.87%	\$0	0.00%	\$25,313	16.06%	\$50,313	31.93%	***
Eitzen Fire & Rescue Assoc. Inc	Eitzen	32660	\$259,134	\$206,449	\$52,685	\$19,378	36.78%	\$20,873	39.62%	\$0	0.00%	\$5,867	11.14%	\$26,740	50.76%	***
Elbow Lake Firemens Relief Assoc	Elbow Lake	01968	\$1,468,750	\$1,247,809	\$220,941	\$82,627	37.40%	\$91,075	41.22%	\$0	0.00%	\$46,450	21.02%	\$137,525	62.25%	***
Elgin Fire Relief Assoc.	Elgin	05658	\$599,442	\$486,129	\$113,313	\$49,694	43.86%	\$48,566	42.86%	\$0	0.00%	\$10,857	9.58%	\$59,423	52.44%	***
Elizabeth Fire Dept Relief Assoc	Elizabeth	01686	\$481,156	\$401,117	\$80,039	\$32,968	41.19%	\$38,101	47.60%	\$0	0.00%	\$8,642	10.80%	\$46,743		***

		License	Gross		Net	ALLOWABLE EX	PENSES			LAWFUL	PURPOS	E EXPENDITU	JRES			
Organization Name	City	Number	Receipts	Prizes	Receipts	TOTAL	%	Charitable	%	Other	%	Taxes/Fees	%	TOTAL	%	STAR RATING
Elk River Lions Club	Elk River	02257	\$3,247,175	\$2,794,013	\$453,162	\$231,340	51.05%	\$108,270	23.89%	\$0	0.00%	\$136,768	30.18%	\$245,038	54.07%	***
Elk River Youth Hockey Assoc	Elk River	01536	\$2,400,932	\$2,035,658	\$365,274	\$182,828	50.05%	\$98,000	26.83%	\$0	0.00%	\$90,197	24.69%	\$188,197	51.52%	***
Elko Baseball Club	Elko New Market	02943	\$410,491	\$316,558	\$93,932	\$55,075	58.63%	\$28,355	30.19%	\$600	0.64%	\$9,769	10.40%	\$38,724	41.23%	***
Elks Lodge 1003 Virginia	Virginia	01191	\$1,705,469	\$1,441,176	\$264,293	\$137,175	51.90%	\$32,287	12.22%	\$27,055	10.24%	\$60,082	22.73%	\$119,423	45.19%	***
Elks Lodge 1091 Rochester	Rochester	00288	\$225,466	\$171,796	\$53,670	\$39,747	74.06%	\$11,328	21.11%	\$0	0.00%	\$4,913	9.15%	\$16,241	30.26%	***
Elks Lodge 1161 Eveleth	Eveleth	01637	\$242,740	\$183,053	\$59,687	\$25,919	43.42%	\$8,038	13.47%	\$15,197	25.46%	\$9,564	16.02%	\$32,799	54.95%	***
Elks Lodge 1166 Faribault	Faribault	00872	\$184,926	\$140,510	\$44,416	\$24,270	54.64%	\$18,468	41.58%	\$100	0.23%	\$5,329	12.00%	\$23,898	53.80%	***
Elks Lodge 1308 Thief River Falls	Thief River Falls	00358	\$107,349	\$78,057	\$29,292	\$7,673	26.20%	\$9,406	32.11%	\$10,176	34.74%	\$2,935	10.02%	\$22,518	76.87%	***
Elks Lodge 1395 Owatonna	Owatonna	01169	\$654,159	\$503,546	\$150,614	\$74,933	49.75%	\$33,525	22.26%	\$34,592	22.97%	\$18,243	12.11%	\$86,360	57.34%	***
Elks Lodge 1685 Alexandria	Alexandria	01110	\$4,135,496	\$3,602,306	\$533,189	\$283,239	53.12%	\$35,849	6.72%	\$22,297	4.18%	\$164,206	30.80%	\$222,352	41.70%	***
Elks Lodge 179 Stillwater	Stillwater	01058	\$569,409	\$475,461	\$93,948	\$58,398	62.16%	\$17,110	18.21%	\$0	0.00%	\$11,300	12.03%	\$28,410	30.24%	***
Elks Lodge 2221 Hopkins	Hopkins	00365	\$448,958	\$373,663	\$75,295	\$33,801	44.89%	\$12,317	16.36%	\$11,500	15.27%	\$7,787	10.34%	\$31,604	41.97%	***
Elks Lodge 2287 Worthington	Worthington	00192	\$142,411	\$121,526	\$20,885	\$9,323	44.64%	\$4,553	21.80%	\$5,073	24.29%	\$3,288	15.75%	\$12,915	61.84%	***
Elks Lodge 2386 Wadena	Wadena	00802	\$550,765	\$463,253	\$87,512	\$61,339	70.09%	\$11,995	13.71%	\$6,527	7.46%	\$10,248	11.71%	\$28,770	32.88%	***
Elks Lodge 2427 Hutchinson	Hutchinson	00196	\$342,763	\$253,289	\$89,474	\$46,898	52.41%	\$4,763	5.32%	\$15,022	16.79%	\$9,416	10.52%	\$29,202	32.64%	***
Elks Lodge 327 Winona	Goodview	00546	\$283,075	\$220,789	\$62,286	\$29,589	47.51%	\$11,477	18.43%	\$13,139	21.09%	\$6,566	10.54%	\$31,182	50.06%	***
Elks Lodge 44 Minneapolis	Brooklyn Park	00244	\$1,315,629	\$1,147,619	\$168,010	\$105,902	63.03%	\$25,546	15.21%	\$12,396	7.38%	\$25,577	15.22%	\$63,520	37.81%	***
Elks Lodge 615 Brainerd	Brainerd	00496	\$351,769	\$272,409	\$79,360	\$40,927	51.57%	\$16,216	20.43%	\$3,606	4.54%	\$13,821	17.42%	\$33,643	42.39%	***
Elks Lodge 845 Red Wing	Red Wing	00979	\$252,316	\$206,262	\$46,054	\$11,997	26.05%	\$16,052	34.85%	\$9,403	20.42%	\$3,905	8.48%	\$29,360	63.75%	***
Elks Lodge 952 Willmar	Willmar	00398	\$85,521	\$70,207	\$15,314	\$8,694	56.77%	\$3,727	24.34%	\$1,607	10.50%	\$2,192	14.32%	\$7,527	49.15%	***
Elrosa Baseball Club	Elrosa	01955	\$353,272	\$282,053	\$71,219	\$29,208	41.01%	\$27,952	39.25%	\$5,836	8.19%	\$7,610	10.69%	\$41,398	58.13%	***
Ely Igloo Snowmobile Club	Ely	04652	\$365,397	\$290,418	\$74,979	\$43,397	57.88%	\$20,849	27.81%	\$0	0.00%	\$8,464	11.29%	\$29,313	39.09%	***
Ely Winton Rod and Gun Club	Winton	04828	\$1,008,614	\$838,568	\$170,046	\$95,878	56.38%	\$15,586	9.17%	\$20,074	11.80%	\$32,696	19.23%	\$68,356	40.20%	***
Elysian Fire Dept Relief Assoc	Elysian	02222	\$306,631	\$243,771	\$62,860	\$35,231	56.05%	\$14,819	23.57%	\$0	0.00%	\$5,947	9.46%	\$20,766	33.03%	***
Emily Firemen's Relief Assoc	Emily	02215	\$300,840	\$223,385	\$77,455	\$43,561	56.24%	\$17,649	22.79%	\$0	0.00%	\$7,735	9.99%	\$25,384	32.77%	***
Essig Baseball Club Inc	New Ulm	01614	\$354,242	\$274,501	\$79,741	\$29,875	37.47%	\$41,789	52.41%	\$0	0.00%	\$8,200	10.28%	\$49,989	62.69%	***
Evansville Firemens Relief Assoc	Evansville	02399	\$1,388,623	\$1,208,504	\$180,119	\$93,913	52.14%	\$50,029	27.78%	\$0	0.00%	\$34,361	19.08%	\$84,390	46.85%	***
Fairfax Baseball Assoc	Fairfax	02240	\$195,498	\$162,022	\$33,476	\$16,374	48.91%	\$12,807	38.26%	\$0	0.00%	\$4,184	12.50%	\$16,991	50.76%	***
Fairmont Fire Department Relief Ass	o Fairmont	03050	\$970,770	\$811,380	\$159,390	\$83,368	52.30%	\$51,398	32.25%	\$0	0.00%	\$26,027	16.33%	\$77,425	48.58%	***
Fairmont Youth Hockey Assoc	Fairmont	01209	\$3,581,993	\$3,036,838	\$545,155	\$318,221	58.37%	\$72,963	13.38%	\$0	0.00%	\$166,717	30.58%	\$239,680	43.97%	***
Faribault Hockey Assoc	Faribault	03911	\$551,394	\$411,744	\$139,650	\$59,450	42.57%	\$69,870	50.03%	\$0	0.00%	\$16,375	11.73%	\$86,245	61.76%	***
Faribault Wrestling Club	Faribault	07193	\$153,351	\$116,404	\$36,947	\$15,535	42.05%	\$14,525	39.31%	\$0	0.00%	\$4,541	12.29%	\$19,066		***
Farming Baseball Club Inc.	Farming	93266	\$255,753	\$211,055	\$44,698	\$10,468	23.42%	\$10,181	22.78%	\$5,100	11.41%	\$8,839	19.77%	\$24,120		***
Farmington Firefighters Relief Associ	Farmington	04609	\$1,978,747	\$1,700,862	\$277,885	\$124,856	44.93%	\$72,393	26.05%	\$0	0.00%	\$68,982	24.82%	\$141,376		***

		License	Gross		Net	ALLOWABLE EX	PENSES			LAWFUL	PURPOS	SE EXPENDITU	JRES		į	
Organization Name	City	Number	Receipts	Prizes	Receipts	TOTAL	%	Charitable	%	Other	%	Taxes/Fees	%	TOTAL	%	STAR RATING
Farmington Wrestling Club	Hampton	92995	\$836,275	\$715,863	\$120,412	\$68,899	57.22%	\$63,514	52.75%	\$0	0.00%	\$24,354	20.23%	\$87,868	72.97%	***
Farmington Youth Hockey Assoc.	Farmington	03762	\$1,509,667	\$1,274,630	\$235,037	\$78,920	33.58%	\$81,317	34.60%	\$0	0.00%	\$46,011	19.58%	\$127,328	54.17%	***
Fergus Falls Hockey Assoc	Fergus Falls	02107	\$347,369	\$259,858	\$87,510	\$50,907	58.17%	\$22,800	26.05%	\$0	0.00%	\$9,666	11.05%	\$32,466	37.10%	***
Fertile Firemen's Relief Assoc.	Fertile	01871	\$1,359,034	\$1,173,316	\$185,718	\$88,893	47.86%	\$56,880	30.63%	\$0	0.00%	\$36,042	19.41%	\$92,922	50.03%	***
Fifty Lakes Fire Relief Assoc	Fifty Lakes	01732	\$511,492	\$414,159	\$97,333	\$45,396	46.64%	\$38,570	39.63%	\$0	0.00%	\$9,078	9.33%	\$47,648	48.95%	***
Finlayson & Giese Lions Club	Finlayson	02158	\$506,396	\$408,983	\$97,414	\$41,667	42.77%	\$47,311	48.57%	\$0	0.00%	\$9,789	10.05%	\$57,100	58.62%	***
Flom Community Club, Inc	Flom	33534	\$14,763	\$6,922	\$7,841	\$984	12.55%	\$11,446	145.98%	\$0	0.00%	\$912	11.64%	\$12,359	157.62%	XXXXX
Floodwood Business & Community Pa	Floodwood	35753	\$108,913	\$87,566	\$21,348	\$12,136	56.85%	\$5,165	24.19%	\$0	0.00%	\$2,629	12.32%	\$7,794	36.51%	***
Flyer Athletic Boosters	Little Falls	35880	\$570,724	\$460,843	\$109,881	\$59,932	54.54%	\$31,250	28.44%	\$0	0.00%	\$12,465	11.34%	\$43,715	39.78%	***
Forada Firemens Relief Assoc.	Alexandria	01879	\$948,910	\$809,104	\$139,806	\$70,389	50.35%	\$46,618	33.34%	\$0	0.00%	\$20,547	14.70%	\$67,165	48.04%	***
Forest Lake Athletic Assoc	Forest Lake	04354	\$2,956,120	\$2,484,288	\$471,832	\$279,842	59.31%	\$40,628	8.61%	\$0	0.00%	\$145,588	30.86%	\$186,216	39.47%	***
Foreston Firemen's Relief Assoc.	Foreston	00754	\$346,203	\$273,321	\$72,882	\$39,809	54.62%	\$25,766	35.35%	\$0	0.00%	\$7,643	10.49%	\$33,409	45.84%	***
Fountain Firefighters Relief Assoc	Fountain	03105	\$602,873	\$492,589	\$110,284	\$62,320	56.51%	\$29,191	26.47%	\$0	0.00%	\$12,968	11.76%	\$42,160	38.23%	***
Fourtown Grygla Sportsman Club	Thief River Falls	02435	\$19,396	\$11,278	\$8,118	\$5,496	67.70%	\$300	3.70%	\$0	0.00%	\$2,829	34.85%	\$3,129	38.54%	***
Fox Lake Conservation League	Sherburn	05344	\$3,269,789	\$2,725,727	\$544,062	\$245,738	45.17%	\$117,265	21.55%	\$0	0.00%	\$161,805	29.74%	\$279,070	51.29%	***
Foxtailers Snowmobile Club	St. Michael	04858	\$103,627	\$80,267	\$23,360	\$11,112	47.57%	\$8,385	35.89%	\$0	0.00%	\$2,766	11.84%	\$11,151	47.74%	***
Franklin Lions Club	Franklin	02804	\$82,063	\$64,312	\$17,751	\$12,503	70.44%	\$4,000	22.53%	\$0	0.00%	\$2,373	13.37%	\$6,373	35.90%	***
Fraternal Order of Police Minn Lodge	Inver Grove Height	05453	\$1,015,917	\$824,738	\$191,179	\$129,736	67.86%	\$30,462	15.93%	\$0	0.00%	\$37,338	19.53%	\$67,800	35.46%	***
Frazee Lions Club	Frazee	01763	\$1,351,272	\$1,131,939	\$219,333	\$149,406	68.12%	\$21,828	9.95%	\$0	0.00%	\$45,564	20.77%	\$67,392	30.73%	***
Freeborn County Humane Society	Albert Lea	04538	\$307,901	\$249,250	\$58,651	\$33,268	56.72%	\$21,727	37.05%	\$0	0.00%	\$5,383	9.18%	\$27,110	46.22%	***
Freeport Lions Club	Freeport	01465	\$1,139,828	\$937,387	\$202,441	\$89,916	44.42%	\$93,523	46.20%	\$0	0.00%	\$36,564	18.06%	\$130,087	64.26%	***
Fridley Lions Club	Fridley	00306	\$6,185,031	\$5,151,676	\$1,033,355	\$386,536	37.41%	\$295,804	28.63%	\$0	0.00%	\$346,086	33.49%	\$641,890	62.12%	***
Frontenac Sportsman's Club	Frontenac	03000	\$401,299	\$314,153	\$87,146	\$49,596	56.91%	\$37,104	42.58%	\$0	0.00%	\$8,946	10.27%	\$46,050	52.84%	***
Garrison Commercial Club	Garrison	02666	\$1,024,322	\$800,778	\$223,544	\$120,262	53.80%	\$48,655	21.77%	\$5,662	2.53%	\$51,757	23.15%	\$106,074	47.45%	***
Garrison Vol Fire Dept Relief Assoc	Garrison	01962	\$352,382	\$271,953	\$80,429	\$42,986	53.45%	\$30,100	37.42%	\$0	0.00%	\$8,474	10.54%	\$38,574	47.96%	***
Gaylord Fire Dept Relief Assoc	Gaylord	02541	\$638,760	\$534,553	\$104,207	\$46,435	44.56%	\$42,970	41.24%	\$0	0.00%	\$12,121	11.63%	\$55,091	52.87%	***
Gaylord Game Protective League	Gaylord	32323	\$548,303	\$425,254	\$123,049	\$55,486	45.09%	\$33,600	27.31%	\$4,871	3.96%	\$12,438	10.11%	\$50,909	41.37%	***
German Days Incorporated	Belle Plaine	35239	\$3,945,749	\$3,376,373	\$569,376	\$248,509	43.65%	\$148,365	26.06%	\$12,000	2.11%	\$164,443	28.88%	\$324,808	57.05%	***
Gibbon Lions Club	Gibbon	05807	\$146,431	\$106,746	\$39,685	\$28,759	72.47%	\$8,349	21.04%	\$0	0.00%	\$3,741	9.43%	\$12,090	30.46%	***
Gilbert Fire Department Relief Assoc.	Gilbert	05549	\$175,820	\$157,072	\$18,748	\$13,976	74.55%	\$2,050	10.93%	\$0	0.00%	\$2,989	15.95%	\$5,039	26.88%	**
Glen Avon Hockey Club	Duluth	02883	\$462,277	\$359,325	\$102,952		42.83%	\$45,693	44.38%	\$0	0.00%	\$16,082	15.62%	\$61,776	60.00%	***
Glencoe Lions Club	Glencoe	02235	\$190,125	\$153,609	\$36,516		47.01%	\$11,684	32.00%	\$0	0.00%	\$3,447	9.44%	\$15,131	41.44%	***
Glenwood Fire Dept Relief Assoc	Glenwood	01480	\$2,604,726	\$2,214,466	\$390,260		44.66%	\$64,524	16.53%	\$0	0.00%	\$112,640	28.86%	\$177,164	45.40%	***
Gnesen Vol. Fire Department Relief A	Duluth	00662	\$667,165	\$544,907	\$122,258		59.35%			\$0	0.00%		11.47%	\$57,176	46.77%	***

		License	Gross		Net	ALLOWABLE EX	(PENSES			LAWFUL	PURPOS	SE EXPENDITU	JRES		į	
Organization Name	City	Number	Receipts	Prizes	Receipts	TOTAL	%	Charitable	%	Other	%	Taxes/Fees	%	TOTAL	%	STAR RATING
Gonvick 75th Diamond Jubilee	Gonvick	01302	\$273,260	\$222,361	\$50,899	\$29,135	57.24%	\$16,253	31.93%	\$0	0.00%	\$5,457	10.72%	\$21,709	42.65%	***
Gonvick Lions Club	Gonvick	02125	\$164,494	\$129,220	\$35,274	\$20,626	58.47%	\$14,200	40.26%	\$0	0.00%	\$3,912	11.09%	\$18,112	51.35%	****
Good Thunder Fire Dept Relief Assoc	Good Thunder	02149	\$647,085	\$538,279	\$108,806	\$47,799	43.93%	\$33,132	30.45%	\$0	0.00%	\$12,473	11.46%	\$45,605	41.91%	***
Goodhue Lions Club	Goodhue	25001	\$1,111,459	\$912,204	\$199,255	\$71,140	35.70%	\$93,909	47.13%	\$0	0.00%	\$35,231	17.68%	\$129,140	64.81%	***
Goodridge Area Development	Goodridge	00173	\$310,633	\$257,731	\$52,902	\$28,582	54.03%	\$22,831	43.16%	\$750	1.42%	\$5,811	10.98%	\$29,391	55.56%	***
Goodview Activity Group	Winona	01002	\$1,839,111	\$1,521,737	\$317,374	\$177,740	56.00%	\$75,283	23.72%	\$0	0.00%	\$84,968	26.77%	\$160,251	50.49%	***
Goodview Winona Area Hockey Asso	Winona	02090	\$1,878,145	\$1,541,891	\$336,254	\$153,070	45.52%	\$88,558	26.34%	\$0	0.00%	\$85,693	25.48%	\$174,251	51.82%	***
Goose Lake Assoc.	Harris	93325	\$15,589	\$11,597	\$3,992	\$3,455	86.56%	\$300	7.52%	\$0	0.00%	\$1,124	28.15%	\$1,424	35.67%	***
Govenaires Drum and Bugle Corps	St. Peter	04870	\$1,329,384	\$1,090,263	\$239,121	\$121,360	50.75%	\$52,853	22.10%	\$6,743	2.82%	\$61,505	25.72%	\$121,101	50.64%	***
Grand Rapids Amateur Hockey Association	Grand Rapids	02682	\$3,380,675	\$2,855,676	\$524,999	\$241,840	46.06%	\$152,432	29.03%	\$0	0.00%	\$169,791	32.34%	\$322,223	61.38%	***
Grandy Lions Club	Grandy	02829	\$1,355,729	\$1,101,331	\$254,398	\$151,704	59.63%	\$49,998	19.65%	\$0	0.00%	\$55,389	21.77%	\$105,387	41.43%	***
Granite City Lumberjacks Inc.	Sauk Rapids	92564	\$3,453,300	\$2,900,021	\$553,278	\$220,107	39.78%	\$147,313	26.63%	\$0	0.00%	\$165,800	29.97%	\$313,113	56.59%	***
Green Isle Firemens Relief Assoc	Green Isle	02584	\$144,408	\$101,078	\$43,330	\$21,369	49.32%	\$17,987	41.51%	\$0	0.00%	\$4,272	9.86%	\$22,259	51.37%	***
Greenwald Community Rec. Club	Greenwald	00888	\$133,660	\$107,503	\$26,157	\$16,762	64.08%	\$5,748	21.98%	\$0	0.00%	\$3,236	12.37%	\$8,984	34.35%	***
Greenway Lions Club	Bovey	01504	\$397,787	\$318,998	\$78,789	\$62,622	79.48%	\$13,989	17.75%	\$0	0.00%	\$7,487	9.50%	\$21,476	27.26%	**
Grey Eagle-Burtrum Lions Club	Grey Eagle	01292	\$2,217,997	\$1,854,872	\$363,125	\$170,829	47.04%	\$91,424	25.18%	\$0	0.00%	\$99,940	27.52%	\$191,364	52.70%	***
Grygla Gatzke Jaycees	Grygla	00953	\$320,750	\$277,499	\$43,251	\$27,778	64.22%	\$9,867	22.81%	\$0	0.00%	\$4,819	11.14%	\$14,687	33.96%	***
Grygla Lions Club	Grygla	00782	\$149,685	\$125,076	\$24,609	\$14,871	60.43%	\$5,175	21.03%	\$0	0.00%	\$3,065	12.45%	\$8,240	33.48%	***
Hackensack Lions Club	Hackensack	01740	\$635,793	\$545,267	\$90,526	\$43,679	48.25%	\$21,350	23.58%	\$0	0.00%	\$10,134	11.19%	\$31,484	34.78%	***
Hackensack Vol Fire Department	Hackensack	02654	\$142,338	\$113,490	\$28,848	\$22,621	78.41%	\$5,500	19.07%	\$0	0.00%	\$3,611	12.52%	\$9,111	31.58%	***
Hadley Lions Club	Hadley	02492	\$90,640	\$73,770	\$16,870	\$8,234	48.81%	\$6,550	38.83%	\$0	0.00%	\$2,359	13.98%	\$8,909	52.81%	***
Halstad Firemens Benefit Assoc	Halstad	02609	\$283,027	\$243,687	\$39,340	\$29,954	76.14%	\$14,050	35.71%	\$0	0.00%	\$5,435	13.82%	\$19,485	49.53%	***
Ham Lake Chamber of Commerce	Ham Lake	02948	\$4,092,780	\$3,417,446	\$675,335	\$451,061	66.79%	\$46,865	6.94%	\$0	0.00%	\$197,683	29.27%	\$244,549	36.21%	***
Ham Lake Lions Club	Cedar	02618	\$1,232,546	\$1,046,593	\$185,953	\$89,819	48.30%	\$42,052	22.61%	\$0	0.00%	\$41,115	22.11%	\$83,167	44.72%	***
Hamburg Fire Dept Relief Assoc	Hamburg	02329	\$95,544	\$72,982	\$22,562	\$14,326	63.50%	\$6,473	28.69%	\$0	0.00%	\$2,282	10.11%	\$8,755	38.80%	***
Hamel Lions Club	Hamel	03851	\$949,208	\$781,142	\$168,066	\$110,800	65.93%	\$33,315	19.82%	\$0	0.00%	\$28,978	17.24%	\$62,292	37.06%	***
Hamel Vol Fire Relief Assoc	Hamel	01926	\$728,903	\$622,767	\$106,136	\$67,276	63.39%	\$23,675	22.31%	\$0	0.00%	\$12,061	11.36%	\$35,736	33.67%	***
Hancock Firemen's Relief Assoc	Hancock	05472	\$188,601	\$150,689	\$37,912	\$24,895	65.67%	\$28,050	73.99%	\$0	0.00%	\$4,200	11.08%	\$32,250	85.07%	***
Hanley Falls Firemens Relief Assoc.	Hanley Falls	02791	\$211,428	\$166,991	\$44,437	\$20,904	47.04%	\$9,660	21.74%	\$0	0.00%	\$5,133	11.55%	\$14,793	33.29%	***
Hanover Athletic Assoc	Hanover	02415	\$6,448,109	\$5,441,313	\$1,006,796	\$377,139	37.46%	\$235,853	23.43%	\$36,372	3.61%	\$327,381	32.52%	\$599,606	59.56%	****
Hanover Lions Club	Hanover	00591	\$1,280,340	\$1,137,974	\$142,366	\$87,639	61.56%	\$40,050	28.13%	\$0	0.00%	\$22,380	15.72%	\$62,430	43.85%	***
Hanska Baseball Assoc	Hanska	02461	\$294,090	\$227,599	\$66,492	\$31,124	46.81%	\$19,250	28.95%	\$0	0.00%	\$6,974	10.49%	\$26,224	39.44%	***
Harding Lastrup Snodusters Snowmo	l Hillman	02716	\$533,012	\$423,667	\$109,345	\$62,387	57.06%	\$24,200	22.13%	\$0	0.00%	\$12,086	11.05%	\$36,286	33.18%	***
Harding Sportsmen's Club	Pierz	02269	\$265,267	\$199,891	\$65,376	\$37,044	56.66%	\$19,000	29.06%	\$0	0.00%	\$6,999	10.71%	\$25,999	39.77%	***

		License	Gross		Net	ALLOWABLE EX	PENSES			LAWFUL	PURPOS	SE EXPENDITU	JRES		į	
Organization Name	City	Number	Receipts	Prizes	Receipts	TOTAL	%	Charitable	%	Other	%	Taxes/Fees	%	TOTAL	%	STAR RATING
Harmony Fire Relief Assoc.	Harmony	04184	\$262,612	\$207,322	\$55,290	\$26,572	48.06%	\$23,450	42.41%	\$0	0.00%	\$6,126	11.08%	\$29,576	53.49%	***
Hartland Firemens Relief Assoc	Hartland	35378	\$515,904	\$430,872	\$85,032	\$32,470	38.19%	\$35,750	42.04%	\$0	0.00%	\$12,046	14.17%	\$47,796	56.21%	***
Hawley Firemens Relief Assoc	Hawley	02860	\$1,718,475	\$1,439,518	\$278,957	\$150,364	53.90%	\$26,886	9.64%	\$0	0.00%	\$68,226	24.46%	\$95,112	34.10%	***
Hayfield Commercial Club	Hayfield	02310	\$377,420	\$317,715	\$59,706	\$30,367	50.86%	\$16,100	26.97%	\$0	0.00%	\$6,446	10.80%	\$22,546	37.76%	***
Hayfield Fire Relief Assoc	Hayfield	02807	\$62,067	\$47,025	\$15,042	\$6,389	42.47%	\$3,450	22.94%	\$0	0.00%	\$2,606	17.32%	\$6,056	40.26%	***
Hayward Fire Department Relief Asso	Albert Lea	02869	\$435,665	\$346,711	\$88,954	\$58,464	65.72%	\$25,862	29.07%	\$0	0.00%	\$9,324	10.48%	\$35,186	39.56%	***
Heartland Animal Rescue Team	Brainerd	04797	\$336,831	\$285,535	\$51,296	\$49,002	95.53%	\$9,700	18.91%	\$0	0.00%	\$5,854	11.41%	\$15,554	30.32%	***
Heartland Racing Pigeon Federation	l St. Paul	36695	\$1,367,193	\$1,139,319	\$227,874	\$127,525	55.96%	\$30,237	13.27%	\$0	0.00%	\$53,130	23.32%	\$83,367	36.58%	***
Heather Curling Club	Mapleton	04760	\$340,753	\$280,423	\$60,330	\$36,807	61.01%	\$13,865	22.98%	\$379	0.63%	\$6,957	11.53%	\$21,201	35.14%	***
Hector Vol. Fire Dept	Hector	03169	\$238,077	\$187,699	\$50,378	\$29,327	58.21%	\$18,353	36.43%	\$0	0.00%	\$5,519	10.96%	\$23,872	47.39%	***
Henderson Fire Dept Relief Assoc	Henderson	02409	\$565,109	\$474,090	\$91,020	\$45,727	50.24%	\$35,645	39.16%	\$400	0.44%	\$8,660	9.51%	\$44,705	49.12%	***
Henderson Lions Club	Henderson	02647	\$87,498	\$66,022	\$21,476	\$10,107	47.06%	\$10,360	48.24%	\$0	0.00%	\$1,999	9.31%	\$12,359	57.55%	***
Heritage Community Center	Thief River Falls	00175	\$30,003	\$21,191	\$8,812	\$1,322	15.00%	\$6,300	71.50%	\$0	0.00%	\$1,029	11.68%	\$7,329	83.18%	***
Herman Development Corp	Herman	02977	\$105,574	\$88,456	\$17,118	\$9,490	55.44%	\$3,450	20.15%	\$0	0.00%	\$2,245	13.11%	\$5,695	33.27%	***
Hermantown Amateur Hockey Assoc	Hermantown	02165	\$1,876,951	\$1,542,502	\$334,449	\$156,183	46.70%	\$83,514	24.97%	\$0	0.00%	\$88,597	26.49%	\$172,111	51.46%	***
Hermantown Youth Soccer Assoc	Duluth	03182	\$886,895	\$752,310	\$134,585	\$92,069	68.41%	\$39,628	29.44%	\$0	0.00%	\$18,919	14.06%	\$58,547	43.50%	***
Hiawatha Sno-Seekers	Dover	04463	\$3,238,729	\$2,567,656	\$671,073	\$349,448	52.07%	\$53,153	7.92%	\$210,364	31.35%	\$211,083	31.45%	\$474,600	70.72%	***
Hill City Firemens Relief Assoc	Hill City	01157	\$1,140,228	\$967,867	\$172,361	\$79,600	46.18%	\$76,339	44.29%	\$0	0.00%	\$30,435	17.66%	\$106,774	61.95%	***
Hill City Lions Club	Hill City	04089	\$456,267	\$378,054	\$78,213	\$35,154	44.95%	\$46,692	59.70%	\$0	0.00%	\$8,087	10.34%	\$54,779	70.04%	***
Hill Murray Mothers Club	Maplewood	04435	\$2,683,576	\$2,269,400	\$414,176	\$187,358	45.24%	\$80,291	19.39%	\$0	0.00%	\$125,387	30.27%	\$205,678	49.66%	***
Hinckley Lions Club	Hinckley	01803	\$908,883	\$693,174	\$215,709	\$113,533	52.63%	\$67,688	31.38%	\$0	0.00%	\$42,749	19.82%	\$110,437	51.20%	***
Hinckley Pine City Flames Snowmob	il Pine City	04385	\$1,022,552	\$833,062	\$189,490	\$129,389	68.28%	\$29,275	15.45%	\$0	0.00%	\$33,328	17.59%	\$62,603	33.04%	***
Hitterdal Lions Club	Hitterdal	02015	\$647,306	\$583,924	\$63,382	\$33,623	53.05%	\$24,630	38.86%	\$0	0.00%	\$7,751	12.23%	\$32,381	51.09%	***
Hoffman Lions Club	Hoffman	01636	\$417,750	\$356,790	\$60,960	\$30,395	49.86%	\$22,416	36.77%	\$0	0.00%	\$6,506	10.67%	\$28,922	47.44%	***
Hoffman Senior Citizen's Club	Hoffman	33884	\$36,915	\$31,431	\$5,484	\$3,128	57.05%	\$2,700	49.23%	\$0	0.00%	\$1,426	26.00%	\$4,126	75.23%	***
Holdingford Fire Dept Relief Assoc	Holdingford	02667	\$93,410	\$72,810	\$20,600	\$14,805	71.87%	\$7,850	38.11%	\$0	0.00%	\$2,548	12.37%	\$10,398	50.48%	***
Holdingford Sno Flyers	Holdingford	03012	\$312,247	\$257,424	\$54,823	\$35,839	65.37%	\$11,622	21.20%	\$0	0.00%	\$6,648	12.13%	\$18,270	33.33%	***
Holloway Rod and Gun Club	Holloway	00897	\$214,221	\$178,437	\$35,784	\$19,315	53.98%	\$11,069	30.93%	\$0	0.00%	\$3,983	11.13%	\$15,052	42.06%	***
Holy Trinity Winsted	Winsted	01288	\$628,305	\$488,212	\$140,093	\$39,737	28.36%	\$79,500	56.75%	\$0	0.00%	\$13,679	9.76%	\$93,179	66.51%	
Hopkins Raspberry Assoc	Hopkins	02297	\$5,023,782	\$4,382,335	\$641,447	\$401,262	62.56%	\$55,885	8.71%	\$0	0.00%	\$184,892	28.82%	\$240,777	37.54%	***
Hopkins Youth Hockey Assoc.	Hopkins	04157	\$4,260,439	\$3,628,308	\$632,131	\$292,505	46.27%	\$140,000	22.15%	\$0	0.00%	\$198,170	31.35%	\$338,170	53.50%	***
Houston Money Creek Snowriders Sr	Houston	92320	\$254,919	\$205,475	\$49,444	\$20,085	40.62%	\$6,350	12.84%	\$13,709	27.73%	\$5,306	10.73%	\$25,365	51.30%	***
Hoyt Lakes Chamber of Commerce	Hoyt Lakes	04943	\$783,425	\$688,200	\$95,225	\$53,982	56.69%	\$21,178	22.24%	\$0	0.00%	\$12,549	13.18%	\$33,727	35.42%	***
Hrvatski Dom Assoc	South St. Paul	00146	\$851,519	\$698,484	\$153,035	\$119,666	78.19%	\$14,893	9.73%	\$0	0.00%	\$25,651	16.76%	\$40,545	26.49%	**

		License	Gross		Net	ALLOWABLE EX	PENSES			LAWFUL	PURPOS	E EXPENDITU	JRES		į	
Organization Name	City	Number	Receipts	Prizes	Receipts	TOTAL	%	Charitable	%	Other	%	Taxes/Fees	%	TOTAL	%	STAR RATING
Huskers Athletic Boosters Club	Holdingford	03961	\$419,335	\$324,794	\$94,540	\$45,537	48.17%	\$30,807	32.59%	\$0	0.00%	\$9,835	10.40%	\$40,642	42.99%	***
Ideal Community Service Organizatio	r Pequot Lakes	01152	\$300,985	\$244,475	\$56,510	\$39,395	69.71%	\$16,395	29.01%	\$0	0.00%	\$5,389	9.54%	\$21,784	38.55%	***
International Falls Rec. Hockey Associ	International Falls	05298	\$275,826	\$214,237	\$61,590	\$35,676	57.93%	\$20,447	33.20%	\$0	0.00%	\$6,321	10.26%	\$26,768	43.46%	***
International Voyageurs Snowmobile	International Falls	05012	\$345,851	\$274,656	\$71,195	\$37,314	52.41%	\$855	1.20%	\$13,413	18.84%	\$7,958	11.18%	\$22,226	31.22%	***
Inver Grove Heights Soccer Assoc	Inver Grove Height	30084	\$497,307	\$399,967	\$97,341	\$52,658	54.10%	\$7,175	7.37%	\$15,000	15.41%	\$14,784	15.19%	\$36,959	37.97%	***
Irish Football Boosters	Rosemount	93224	\$1,707,410	\$1,456,369	\$251,041	\$113,108	45.06%	\$32,000	12.75%	\$0	0.00%	\$62,295	24.81%	\$94,295	37.56%	***
Irving Community Assoc.	Duluth	02305	\$11,948,507	\$9,975,157	\$1,973,350	\$949,319	48.11%	\$331,644	16.81%	\$0	0.00%	\$706,009	35.78%	\$1,037,653	52.58%	***
Isabella Community Council	Isabella	02612	\$245,557	\$206,709	\$38,848	\$31,917	82.16%	\$7,707	19.84%	\$0	0.00%	\$8,125	20.91%	\$15,832	40.75%	***
Isanti County Sportsmens Club	Cambridge	02581	\$2,775,738	\$2,364,260	\$411,478	\$222,985	54.19%	\$65,541	15.93%	\$0	0.00%	\$110,502	26.85%	\$176,043	42.78%	***
Isle Lions Club	Isle	01844	\$547,809	\$459,927	\$87,882	\$66,237	75.37%	\$18,690	21.27%	\$0	0.00%	\$8,347	9.50%	\$27,037	30.76%	***
Italian Am. Club Foundation	Minneapolis	00511	\$5,181,184	\$4,251,465	\$929,719	\$436,768	46.98%	\$180,000	19.36%	\$0	0.00%	\$294,517	31.68%	\$474,517	51.04%	****
Itasca Drift Skippers Snowmobile Clul	Grand Rapids	05107	\$422,252	\$353,208	\$69,044	\$34,650	50.19%	\$23,150	33.53%	\$0	0.00%	\$7,479	10.83%	\$30,629	44.36%	***
Izaak Walton League Chapter 79	New Ulm	02352	\$240,640	\$196,546	\$44,094	\$18,717	42.45%	\$23,101	52.39%	\$0	0.00%	\$4,759	10.79%	\$27,860	63.18%	***
Janesville Rotary Club	Janesville	03859	\$83,679	\$66,750	\$16,929	\$5,046	29.81%	\$4,387	25.91%	\$0	0.00%	\$2,560	15.12%	\$6,947	41.04%	***
Jasper Lions Club	Jasper	01717	\$33,387	\$24,750	\$8,637	\$7,102	82.23%	\$2,300	26.63%	\$0	0.00%	\$1,011	11.70%	\$3,311	38.33%	***
Johnson Area Hockey Assoc.	St. Paul	00756	\$514,026	\$392,116	\$121,910	\$87,408	71.70%	\$10,863	8.91%	\$0	0.00%	\$16,753	13.74%	\$27,616	22.65%	**
Jordan Fire Department Relief Assoc	Jordan	02662	\$1,032,526	\$857,131	\$175,395	\$99,335	56.64%	\$36,498	20.81%	\$0	0.00%	\$31,595	18.01%	\$68,093	38.82%	***
K of C Council 1551 Montvideo	Montevideo	02514	\$278,030	\$223,605	\$54,425	\$30,176	55.44%	\$18,040	33.15%	\$0	0.00%	\$5,806	10.67%	\$23,846	43.81%	***
K of C Council 1575 Fairmont	Fairmont	00683	\$157,114	\$89,939	\$67,175	\$5,649	8.41%	\$42,337	63.03%	\$10,000	14.89%	\$5,927	8.82%	\$58,264	86.74%	***
K of C Council 1632 Stillwater	Stillwater	04684	\$211,541	\$173,766	\$37,775	\$22,431	59.38%	\$14,000	37.06%	\$0	0.00%	\$5,736	15.18%	\$19,736	52.25%	***
K of C Council 2023 New Prague	New Prague	01187	\$68,512	\$47,386	\$21,126	\$5,458	25.84%	\$6,316	29.90%	\$5,623	26.62%	\$2,661	12.60%	\$14,600	69.11%	***
K of C Council 4174 Albertville	Albertville	02923	\$2,032,190	\$1,702,681	\$329,509	\$146,894	44.58%	\$81,088	24.61%	\$0	0.00%	\$73,293	22.24%	\$154,381	46.85%	***
K of C Council 4653 Delano	Delano	02266	\$1,633,353	\$1,326,080	\$307,273	\$163,136	53.09%	\$75,639	24.62%	\$0	0.00%	\$55,514	18.07%	\$131,153	42.68%	***
K of C Council 4718 Alexandria	Alexandria	01362	\$136,385	\$88,027	\$48,358	\$22,576	46.69%	\$13,522	27.96%	\$7,285	15.06%	\$5,439	11.25%	\$26,246	54.28%	****
K of C Council 6731 Granite Falls	Granite Falls	03434	\$133,787	\$104,938	\$28,849	\$19,440	67.38%	\$8,472	29.37%	\$0	0.00%	\$3,330	11.54%	\$11,802	40.91%	***
K of C Council 8367 Lakeville	Lakeville	03744	\$450,263	\$379,315	\$70,948	\$39,244	55.31%	\$15,391	21.69%	\$0	0.00%	\$7,434	10.48%	\$22,825	32.17%	***
K of C Council 889 Faribault	Faribault	01142	\$284,608	\$212,251	\$72,357	\$21,625	29.89%	\$5,000	6.91%	\$34,827	48.13%	\$11,927	16.48%	\$51,754	71.53%	***
K of C Council 9140 Big Lake	Big Lake	04555	\$2,994,997	\$2,511,688	\$483,310	\$230,828	47.76%	\$97,672	20.21%	\$4,500	0.93%	\$134,446	27.82%	\$236,617	48.96%	***
K of C Council 945 Owatonna	Owatonna	01090	\$528,139	\$416,838	\$111,301	\$71,695	64.42%	\$9,341	8.39%	\$11,703	10.52%	\$12,484	11.22%	\$33,528	30.12%	***
Kasota Fire Dept Relief Assoc	Kasota	02880	\$500,966	\$418,731	\$82,235	\$40,149	48.82%	\$30,885	37.56%	\$0	0.00%	\$8,849	10.76%	\$39,734	48.32%	***
Kay Sea Club	Austin	00787	\$375,918	\$299,018	\$76,900	\$51,938	67.54%	\$15,204	19.77%	\$0	0.00%	\$8,275	10.76%	\$23,478	30.53%	***
Keewatin Firemens Relief Assoc	Keewatin	02506	\$2,040,784	\$1,693,264	\$347,519	\$203,000	58.41%	\$70,095	20.17%	\$0	0.00%	\$90,884	26.15%	\$160,979	46.32%	***
Kellogg Fire Department Relief Assoc	Kellogg	03983	\$395,770	\$330,861	\$64,909		56.18%	\$17,339	26.71%	\$0	0.00%	\$8,288	12.77%	\$25,627	39.48%	XXX
Kensington Vol. Firemens Relief Asso	Kensington	02557	\$330,740	\$250,773	\$79,967	\$40,534	50.69%	\$32,157	40.21%	\$0	0.00%	\$8,126	10.16%	\$40,283	50.37%	***

		License	Gross		Net	ALLOWABLE EX	(PENSES			LAWFUL	PURPOS	SE EXPENDITU	JRES		i	
Organization Name	City	Number	Receipts	Prizes	Receipts	TOTAL	%	Charitable	%	Other	%	Taxes/Fees	%	TOTAL	%	STAR RATING
Kenyon Snowdrifters	Kenyon	33481	\$508,547	\$412,542	\$96,005	\$67,265	70.06%	\$6,050	6.30%	\$13,500	14.06%	\$10,815	11.27%	\$30,365	31.63%	***
Kiester Firemans Relief Assoc	Kiester	05648	\$169,358	\$138,314	\$31,044	\$15,065	48.53%	\$9,125	29.39%	\$0	0.00%	\$3,536	11.39%	\$12,661	40.78%	***
Kilkenny Firemens Relief Assoc	Kilkenny	02888	\$61,730	\$47,660	\$14,070	\$5,619	39.94%	\$6,418	45.62%	\$0	0.00%	\$1,988	14.13%	\$8,406	59.74%	***
Kimball Firemens Relief Assoc	Kimball	05835	\$581,152	\$485,075	\$96,077	\$46,141	48.02%	\$41,057	42.73%	\$700	0.73%	\$9,228	9.60%	\$50,985	53.07%	***
Kingsland Athletic Booster Club	Spring Valley	04222	\$1,658,779	\$1,382,742	\$276,037	\$136,339	49.39%	\$71,078	25.75%	\$0	0.00%	\$66,609	24.13%	\$137,687	49.88%	***
Kinney Fire Relief Assoc	Kinney	03103	\$216,662	\$183,867	\$32,795	\$23,500	71.66%	\$5,460	16.65%	\$0	0.00%	\$3,918	11.95%	\$9,378	28.60%	**
Knights Fraternal Corporation of Blo	or Bloomington	00085	\$958,731	\$761,650	\$197,081	\$127,957	64.93%	\$3,361	1.71%	\$26,188	13.29%	\$19,826	10.06%	\$49,374	25.05%	**
La Salle Vol. Firefighters Relief Asso	c La Salle	03759	\$258,267	\$225,050	\$33,217	\$22,769	68.55%	\$8,487	25.55%	\$500	1.51%	\$3,845	11.58%	\$12,832	38.63%	***
Lac Qui Parle Lake Assoc.	Montevideo	02914	\$873,696	\$658,317	\$215,379	\$141,694	65.79%	\$34,400	15.97%	\$0	0.00%	\$37,544	17.43%	\$71,944	33.40%	***
Lafayette & Area Lions Club	Lafayette	02549	\$299,878	\$226,993	\$72,885	\$30,138	41.35%	\$16,199	22.23%	\$0	0.00%	\$7,431	10.20%	\$23,631	32.42%	***
Lake City Chamber Of Commerce	Lake City	01182	\$28,477	\$22,821	\$5,656	\$1,927	34.06%	\$1,595	28.20%	\$0	0.00%	\$786	13.90%	\$2,381	42.10%	***
Lake Crystal Fire Dept Relief Assoc	Lake Crystal	02606	\$796,941	\$667,511	\$129,430	\$55,647	42.99%	\$48,256	37.28%	\$0	0.00%	\$17,592	13.59%	\$65,848	50.88%	***
Lake Elmo Jaycees	Lake Elmo	02225	\$2,264,104	\$1,931,117	\$332,987	\$117,865	35.40%	\$100,970	30.32%	\$10,000	3.00%	\$89,764	26.96%	\$200,734	60.28%	***
Lake Henry Lions Club	Belgrade	04918	\$454,493	\$364,987	\$89,506	\$40,828	45.61%	\$27,694	30.94%	\$0	0.00%	\$12,642	14.12%	\$40,336	45.07%	***
Lake Lillian Civic & Commerce Asso	c Lake Lillian	02920	\$204,198	\$162,773	\$41,425	\$19,299	46.59%	\$16,815	40.59%	\$0	0.00%	\$4,514	10.90%	\$21,330	51.49%	***
Lake of the Woods Drifters Snowmo	bi Baudette	31160	\$527,966	\$421,455	\$106,511	\$58,079	54.53%	\$32,631	30.64%	\$0	0.00%	\$11,824	11.10%	\$44,455	41.74%	***
Lake Park Fire Relief Assoc.	Lake Park	00702	\$578,032	\$504,322	\$73,710	\$46,405	62.96%	\$15,750	21.37%	\$200	0.27%	\$6,563	8.90%	\$22,513	30.54%	***
Lake Region Hockey Assoc.	New Brighton	01837	\$1,154,967	\$957,759	\$197,208	\$155,729	78.97%	\$8,188	4.15%	\$0	0.00%	\$38,227	19.38%	\$46,415	23.54%	**
Lake Sullivan Assoc	Hillman	03118	\$382,937	\$304,400	\$78,537	\$59,014	75.14%	\$15,600	19.86%	\$0	0.00%	\$8,268	10.53%	\$23,868	30.39%	***
Lake Superior Steelhead Assoc	Duluth	01859	\$2,180,754	\$1,826,100	\$354,653	\$182,671	51.51%	\$30,514	8.60%	\$0	0.00%	\$105,402	29.72%	\$135,917	38.32%	***
Lake Washington Improvement Asso	oc Mankato	03528	\$1,842,972	\$1,544,865	\$298,107	\$148,398	49.78%	\$33,000	11.07%	\$0	0.00%	\$83,668	28.07%	\$116,668	39.14%	***
Lakes Area Senior Activity Center	Brainerd	01066	\$32,800	\$20,472	\$12,328	\$2,915	23.65%	\$7,176	58.21%	\$0	0.00%	\$1,393	11.30%	\$8,569	69.51%	***
Lakes Area Youth Service Bureau In	c Forest Lake	34511	\$1,055,774	\$886,640	\$169,134	\$54,766	32.38%	\$81,843	48.39%	\$0	0.00%	\$27,049	15.99%	\$108,892	64.38%	***
Lakeview Booster Club, Inc	Cottonwood	35466	\$211,246	\$164,957	\$46,289	\$14,604	31.55%	\$12,299	26.57%	\$0	0.00%	\$5,088	10.99%	\$17,387	37.56%	***
Lakeville Hockey Assoc.	Lakeville	02059	\$3,590,016	\$2,965,243	\$624,773	\$363,246	58.14%	\$95,000	15.21%	-\$590	-0.09%	\$180,540	28.90%	\$274,950	44.01%	***
Lakeville Lions Club	Lakeville	01947	\$2,260,099	\$1,922,886	\$337,213	\$160,145	47.49%	\$79,658	23.62%	\$0	0.00%	\$91,236	27.06%	\$170,893	50.68%	****
Lamberton Lions Club	Lamberton	05073	\$232,012	\$180,943	\$51,069	\$32,369	63.38%	\$14,549	28.49%	\$0	0.00%	\$5,418	10.61%	\$19,967	39.10%	***
Lancer Youth Hockey Assoc	La Crescent	03796	\$730,646	\$591,920	\$138,726	\$49,623	35.77%	\$75,000	54.06%	\$0	0.00%	\$17,411	12.55%	\$92,411	66.61%	***
Lanesboro Fire Relief Assn	Lanesboro	03119	\$842,655	\$698,661	\$143,994	\$67,358	46.78%	\$33,950	23.58%	\$0	0.00%	\$21,571	14.98%	\$55,521	38.56%	***
Le Center Fire Relief Assoc.	Le Center	02551	\$607,758	\$489,172	\$118,586	\$53,146	44.82%	\$62,565	52.76%	\$0	0.00%	\$14,985	12.64%	\$77,550	65.40%	***
Le Roy Community Foundation	LeRoy	35638	\$211,737	\$171,022	\$40,715	\$23,997	58.94%	\$12,597	30.94%	\$0	0.00%	\$4,627	11.36%	\$17,224	42.30%	***
Leaf Valley Game and Fish Conserv	at Miltona	02355	\$2,330,344	\$2,014,300	\$316,044	\$124,732	39.47%	\$86,419	27.34%	\$1,700	0.54%	\$83,845	26.53%	\$171,963	54.41%	***
Leavenworth Baseball Assoc	Sleepy Eye	02685	\$327,622	\$261,258	\$66,365		59.99%	\$20,406	30.75%	\$0	0.00%	\$8,911	13.43%	\$29,317	44.18%	***
Leech Lake Area Amateur Hockey A		30852	\$682,253	\$506,649	\$175,604	\$96,098	54.72%	\$33,028	18.81%	\$0	0.00%	\$22,759	12.96%	\$55,787	31.77%	***

		License	Gross		Net	ALLOWABLE EX	PENSES			LAWFUL	PURPOS	SE EXPENDITU	JRES			
Organization Name	City	Number	Receipts	Prizes	Receipts	TOTAL	%	Charitable	%	Other	%	Taxes/Fees	%	TOTAL	%	STAR RATING
Lester Prairie Lions Club	Lester Prairie	02982	\$192,253	\$154,181	\$38,072	\$15,669	41.16%	\$17,207	45.20%	\$0	0.00%	\$4,367	11.47%	\$21,574	56.67%	****
Lewiston Vol. Fire Co	Lewiston	03750	\$734,905	\$599,646	\$135,259	\$76,355	56.45%	\$43,375	32.07%	\$0	0.00%	\$16,038	11.86%	\$59,413	43.93%	***
Lexington Fire Relief	Lexington	00007	\$1,241,358	\$1,022,033	\$219,325	\$105,525	48.11%	\$58,573	26.71%	\$0	0.00%	\$43,371	19.77%	\$101,944	46.48%	***
Lincoln Area Business Assoc	Cushing	01074	\$849,179	\$684,746	\$164,433	\$88,298	53.70%	\$45,015	27.38%	\$0	0.00%	\$23,143	14.07%	\$68,158	41.45%	***
Lindstrom Fire Dept Relief Assoc	Lindstrom	01950	\$1,778,749	\$1,565,246	\$213,503	\$92,195	43.18%	\$77,900	36.49%	\$0	0.00%	\$45,049	21.10%	\$122,949	57.59%	***
Lions Club of Forest Lake	Forest Lake	02190	\$266,491	\$211,717	\$54,774	\$30,152	55.05%	\$9,023	16.47%	\$0	0.00%	\$5,797	10.58%	\$14,820	27.06%	**
Lions Club of Waconia	Waconia	32393	\$946,379	\$764,786	\$181,593	\$58,254	32.08%	\$105,303	57.99%	\$0	0.00%	\$24,345	13.41%	\$129,648	71.39%	***
Lions International Gateway Lions Cl	u Park Rapids	02086	\$689,424	\$581,855	\$107,569	\$62,490	58.09%	\$28,048	26.07%	\$0	0.00%	\$12,422	11.55%	\$40,470	37.62%	***
Little Canada Canadian Days	Little Canada	04219	\$596,923	\$485,744	\$111,178	\$76,250	68.58%	\$22,598	20.33%	\$0	0.00%	\$13,017	11.71%	\$35,615	32.03%	***
Little Canada Fire Department	Little Canada	00864	\$2,816,670	\$2,321,193	\$495,477	\$235,857	47.60%	\$123,927	25.01%	\$0	0.00%	\$134,839	27.21%	\$258,766	52.23%	***
Little Canada Rec. Assoc.	Little Canada	34510	\$3,726,849	\$2,890,646	\$836,204	\$537,943	64.33%	\$103,103	12.33%	\$0	0.00%	\$124,926	14.94%	\$228,028	27.27%	**
Little Falls Lindbergh Lions Club	Little Falls	03031	\$1,536,348	\$1,297,006	\$239,342	\$140,419	58.67%	\$19,275	8.05%	\$0	0.00%	\$60,677	25.35%	\$79,952	33.40%	***
Little Falls Lions Club	Little Falls	02565	\$639,538	\$520,114	\$119,424	\$72,772	60.94%	\$30,650	25.66%	\$0	0.00%	\$15,027	12.58%	\$45,677	38.25%	***
Little Falls Youth Hockey	Little Falls	02347	\$744,315	\$543,613	\$200,702	\$90,790	45.24%	\$70,772	35.26%	\$0	0.00%	\$34,078	16.98%	\$104,851	52.24%	***
Long Lake Homeowners Assn Inc	Hillman	05442	\$233,109	\$183,975	\$49,134	\$35,801	72.86%	\$12,000	24.42%	\$0	0.00%	\$5,397	10.98%	\$17,397	35.41%	***
Long Prairie Hockey Assoc	Long Prairie	02079	\$612,187	\$503,711	\$108,476	\$71,740	66.13%	\$32,422	29.89%	\$0	0.00%	\$13,448	12.40%	\$45,870	42.29%	***
Long Prairie Lions Club	Long Prairie	04429	\$503,413	\$405,776	\$97,638	\$48,400	49.57%	\$35,945	36.81%	\$0	0.00%	\$10,562	10.82%	\$46,507	47.63%	***
Longville Lakes Area Chamber of Co	n Longville	01185	\$1,143,321	\$940,535	\$202,786	\$125,256	61.77%	\$37,755	18.62%	\$4,900	2.42%	\$32,181	15.87%	\$74,836	36.90%	***
Lonsdale Firemen's Relief Assoc.	Lonsdale	02136	\$294,962	\$223,936	\$71,026	\$32,194	45.33%	\$26,300	37.03%	\$0	0.00%	\$8,832	12.43%	\$35,132	49.46%	***
Loretto Lions Club	Loretto	02054	\$2,217,625	\$1,914,524	\$303,101	\$129,597	42.76%	\$65,773	21.70%	\$16,000	5.28%	\$74,213	24.48%	\$155,986	51.46%	***
Loretto Vol. Fire Dept Inc	Loretto	93303	\$599,012	\$502,753	\$96,259	\$56,139	58.32%	\$37,099	38.54%	\$0	0.00%	\$12,948	13.45%	\$50,047	51.99%	***
Lowry Fire Mens Relief Assoc	Lowry	03760	\$1,200,597	\$983,350	\$217,247	\$80,641	37.12%	\$88,453	40.72%	\$0	0.00%	\$46,829	21.56%	\$135,281	62.27%	***
Loyola Booster Club	Mankato	92384	\$280,644	\$217,000	\$63,644	\$20,166	31.69%	\$27,159	42.67%	\$1,000	1.57%	\$12,850	20.19%	\$41,010	64.44%	***
Mabel Fire Relief Assoc	Mabel	05195	\$664,524	\$537,598	\$126,926	\$52,751	41.56%	\$102,741	80.95%	\$0	0.00%	\$16,120	12.70%	\$118,861	93.65%	***
Mankato Area Hockey Assoc.	Mankato	02759	\$1,853,049	\$1,469,622	\$383,427	\$200,511	52.29%	\$101,540	26.48%	\$0	0.00%	\$90,840	23.69%	\$192,380	50.17%	***
Mankato Area Youth Baseball Assn	North Mankato	31040	\$2,896,624	\$2,431,172	\$465,451	\$226,820	48.73%	\$82,781	17.79%	\$0	0.00%	\$152,870	32.84%	\$235,651	50.63%	***
Mankato Sertoma Club	Mankato	03311	\$231,734	\$190,736	\$40,998	\$25,696	62.68%	\$18,990	46.32%	\$0	0.00%	\$5,908	14.41%	\$24,898	60.73%	***
Mantorville Restoration Assoc	Mantorville	01982	\$1,260,180	\$1,003,996	\$256,184	\$145,922	56.96%	\$53,718	20.97%	\$0	0.00%	\$58,102	22.68%	\$111,820	43.65%	***
Maple Grove Fire Fighters Relief Ass	Maple Grove	02363	\$2,696,642	\$2,319,879	\$376,763	\$162,494	43.13%	\$113,159	30.03%	\$0	0.00%	\$104,301	27.68%	\$217,460	57.72%	
Maple Grove Lions Club	Maple Grove	02411	\$5,145,954	\$4,441,689	\$704,265	\$280,438	39.82%	\$189,884	26.96%	\$0	0.00%	\$228,128	32.39%	\$418,012	59.35%	***
Maple Island Park Assoc.	Hollandale	05323	\$394,986	\$299,661	\$95,325	\$55,459	58.18%	\$30,833	32.35%	\$0	0.00%	\$8,892	9.33%	\$39,725	41.67%	***
Maple Lake Lions Club	Maple Lake	02284	\$1,666,524	\$1,327,044	\$339,480	\$181,423	53.44%	\$87,343	25.73%	\$0	0.00%	\$76,576	22.56%	\$163,919	48.29%	***
Mapleton Area Chamber of Commerc	Mapleton	00603	\$685,152	\$576,574	\$108,578		44.19%	\$40,306	37.12%	\$134	0.12%	\$12,954	11.93%	\$53,394	49.18%	***
Marshall Amateur Hockey Assoc	Marshall	02395	\$133,139	\$100,853	\$32,286	\$10,718	33.20%	\$3,423	10.60%	\$0	0.00%	\$4,226	13.09%	\$7,650	23.69%	**

		License	Gross		Net	ALLOWABLE EX	(PENSES			LAWFUL	PURPOS	SE EXPENDITU	JRES		i	
Organization Name	City	Number	Receipts	Prizes	Receipts	TOTAL	%	Charitable	%	Other	%	Taxes/Fees	%	TOTAL	%	STAR RATING
Marshall Baseball Assoc	Marshall	05765	\$56,066	\$45,075	\$10,991	\$7,759	70.59%	\$1,650	15.01%	\$0	0.00%	\$1,652	15.03%	\$3,302	30.04%	***
Marshall Co Central Sports Booster C	Newfolden	03533	\$206,943	\$170,785	\$36,158	\$20,328	56.22%	\$8,671	23.98%	\$0	0.00%	\$4,061	11.23%	\$12,732	35.21%	***
Marshall County Driftskippers Snowm	Newfolden	05370	\$224,498	\$182,950	\$41,548	\$20,574	49.52%	\$16,150	38.87%	\$0	0.00%	\$4,564	10.98%	\$20,714	49.86%	***
Mayer Baseball Club	Mayer	01772	\$616,787	\$489,894	\$126,893	\$70,958	55.92%	\$37,605	29.64%	\$0	0.00%	\$15,221	12.00%	\$52,826	41.63%	***
Maynard Lions Club	Maynard	02414	\$253,201	\$217,428	\$35,772	\$15,665	43.79%	\$21,000	58.70%	\$0	0.00%	\$4,229	11.82%	\$25,229	70.53%	***
Mazeppa Firefighters Relief Assoc	Махерра	03057	\$618,470	\$472,926	\$145,544	\$52,644	36.17%	\$61,850	42.50%	\$0	0.00%	\$17,365	11.93%	\$79,215	54.43%	***
Mazeppa Lions Club	Mazeppa	01978	\$499,619	\$396,887	\$102,732	\$40,519	39.44%	\$26,430	25.73%	\$1,800	1.75%	\$10,519	10.24%	\$38,749	37.72%	***
McGrath Fire Dept Relief Assoc	McGrath	02545	\$213,734	\$175,428	\$38,306	\$27,231	71.09%	\$11,258	29.39%	\$0	0.00%	\$4,410	11.51%	\$15,668	40.90%	***
McGregor Fire Department Relief Ass	McGregor	02840	\$1,293,870	\$1,120,359	\$173,511	\$76,413	44.04%	\$69,563	40.09%	\$0	0.00%	\$35,676	20.56%	\$105,239	60.65%	***
McGregor Lions Club	McGregor	01826	\$1,449,466	\$1,215,428	\$234,038	\$116,371	49.72%	\$54,780	23.41%	\$0	0.00%	\$51,289	21.91%	\$106,069	45.32%	***
McIntosh Firemen's Relief Assoc.	McIntosh	33348	\$519,931	\$438,683	\$81,249	\$40,983	50.44%	\$29,450	36.25%	\$0	0.00%	\$8,519	10.49%	\$37,969	46.73%	***
Medford Firemens Relief Assoc	Medford	01665	\$408,814	\$323,020	\$85,794	\$25,137	29.30%	\$39,620	46.18%	\$0	0.00%	\$8,066	9.40%	\$47,686	55.58%	***
Meire Grove Athletic Club	Melrose	02052	\$63,506	\$53,302	\$10,204	\$8,191	80.27%	\$5,897	57.79%	\$0	0.00%	\$1,666	16.33%	\$7,563	74.12%	****
Meisville Lions Club	Vermillion	01762	\$565,010	\$455,009	\$110,001	\$64,708	58.82%	\$33,190	30.17%	\$0	0.00%	\$13,691	12.45%	\$46,881	42.62%	***
Melrose Lions Club	Melrose	02396	\$525,788	\$441,701	\$84,087	\$38,118	45.33%	\$40,634	48.32%	\$0	0.00%	\$9,140	10.87%	\$49,774	59.19%	****
Mentor Firefighters Relief Assoc	Mentor	05817	\$1,510,178	\$1,228,242	\$281,935	\$127,956	45.38%	\$95,190	33.76%	\$0	0.00%	\$61,594	21.85%	\$156,784	55.61%	****
Merrick Inc	Vadnais Heights	00264	\$15,432,162	\$13,022,664	\$2,409,498	\$1,200,106	49.81%	\$325,254	13.50%	\$0	0.00%	\$808,600	33.56%	\$1,133,854	47.06%	***
Merrifield Marathons Inc	Merrifield	04720	\$637,725	\$502,161	\$135,564	\$74,204	54.74%	\$8,093	5.97%	\$260	0.19%	\$18,173	13.41%	\$26,526	19.57%	*
Middle River Sportsmens Club	Middle River	35825	\$436,250	\$364,949	\$71,301	\$36,499	51.19%	\$18,075	25.35%	\$0	0.00%	\$7,455	10.46%	\$25,530	35.81%	***
Midway Speedskating Club Inc	Roseville	00070	\$3,384,002	\$2,496,364	\$887,638	\$431,435	48.60%	\$324,252	36.53%	\$22,904	2.58%	\$119,359	13.45%	\$466,515	52.56%	****
Midwest Ski Otter Water Ski Club	White Bear Lake	05703	\$111,499	\$91,850	\$19,649	\$20,108	102.34%	\$5,828	29.66%	\$28	0.14%	\$2,345	11.93%	\$8,201	41.74%	***
Milaca Firefighters Relief Assoc	Milaca	02413	\$2,283,437	\$1,932,579	\$350,858	\$157,384	44.86%	\$99,715	28.42%	\$0	0.00%	\$94,749	27.00%	\$194,464	55.43%	****
Milan Firemen's Relief Assoc.	Milan	92889	\$63,083	\$46,259	\$16,824	\$7,012	41.68%	\$3,500	20.80%	\$0	0.00%	\$2,300	13.67%	\$5,800	34.47%	***
Military Service Assoc.	Isle	34291	\$879,189	\$726,934	\$152,255	\$64,590	42.42%	\$233	0.15%	\$59,996	39.40%	\$19,338	12.70%	\$79,566	52.26%	****
Mille Lacs Drift Skippers Snowmobile	Isle	04206	\$2,515,240	\$2,121,437	\$393,803	\$184,236	46.78%	\$66,705	16.94%	\$49,099	12.47%	\$109,921	27.91%	\$225,724	57.32%	****
Mille Lacs Raiders Wrestling Club	Onamia	31880	\$246,319	\$196,197	\$50,122	\$25,632	51.14%	\$15,950	31.82%	\$0	0.00%	\$5,348	10.67%	\$21,298	42.49%	***
Mille Lacs Trails Snowmobile Club	Aitkin	05241	\$2,241,602	\$1,834,329	\$407,274	\$241,722	59.35%	\$61,018	14.98%	\$0	0.00%	\$105,800	25.98%	\$166,818	40.96%	***
Millerville Firemens Relief Assoc	Brandon	02374	\$1,291,750	\$1,130,835	\$160,915	\$78,869	49.01%	\$65,946	40.98%	\$0	0.00%	\$26,746	16.62%	\$92,692	57.60%	****
Millville Sportsman's Club	Millville	05379	\$475,380	\$393,367	\$82,013	\$52,531	64.05%	\$22,804	27.81%	\$0	0.00%	\$8,601	10.49%	\$31,405	38.29%	***
Miltona Lions Club	Parkers Prairie	03743	\$942,802	\$818,584	\$124,218	\$49,987	40.24%	\$52,272	42.08%	\$850	0.68%	\$15,198	12.24%	\$68,320	55.00%	****
Miltona Vol. Firemen's Relief Assoc	Miltona	01849	\$1,074,849	\$923,128	\$151,721	\$69,756	45.98%	\$49,844	32.85%	\$0	0.00%	\$22,490	14.82%	\$72,334	47.68%	***
Minn Brass St. Paul	St. Paul	00444	\$498,267	\$395,448	\$102,819	\$51,084	49.68%	\$33,308	32.39%	\$0	0.00%	\$14,290	13.90%	\$47,598	46.29%	***
Minneapolis Northeast Lions Club	Minneapolis	02677	\$7,302,716	\$6,046,270	\$1,256,446	\$642,683	51.15%	\$148,771	11.84%	\$5,500	0.44%	\$420,461	33.46%	\$574,732	45.74%	***
Minneapolis Riverview Lions Club	Minneapolis	01096	\$1,303,472	\$1,042,658	\$260,814	\$190,732	73.13%	\$22,488	8.62%	\$0	0.00%	\$71,178	27.29%	\$93,665	35.91%	***

		License	Gross		Net	ALLOWABLE EX	PENSES			LAWFUL	PURPOS	SE EXPENDITU	JRES		į	
Organization Name	City	Number	Receipts	Prizes	Receipts	TOTAL	%	Charitable	%	Other	%	Taxes/Fees	%	TOTAL	%	STAR RATING
Minnesota Fishing Museum	Little Falls	05844	\$4,019,217	\$3,312,053	\$707,164	\$328,733	46.49%	\$134,351	19.00%	\$0	0.00%	\$233,742	33.05%	\$368,093	52.05%	***
Minnesota Flyers Gymnastics	Detroit Lakes	05663	\$1,381,729	\$1,080,806	\$300,922	\$178,357	59.27%	\$26,716	8.88%	\$0	0.00%	\$79,877	26.54%	\$106,593	35.42%	***
Minnesota Jaycees Charitable Founda	Burnsville	02237	\$744,033	\$614,297	\$129,736	\$83,419	64.30%	\$35,600	27.44%	\$0	0.00%	\$15,827	12.20%	\$51,427	39.64%	***
Minnesota Lake Firemens Relief Asso	Minnesota Lake	02195	\$373,764	\$300,335	\$73,429	\$36,291	49.42%	\$31,350	42.69%	\$0	0.00%	\$7,783	10.60%	\$39,133	53.29%	***
Minnesota USA Wrestling	Minneapolis	03074	\$2,755,367	\$2,217,105	\$538,262	\$287,002	53.32%	\$71,248	13.24%	\$0	0.00%	\$163,688	30.41%	\$234,937	43.65%	***
Minnesota Youth Athletic Services	Spring Lake Park	04819	\$5,873,370	\$4,783,371	\$1,089,999	\$428,503	39.31%	\$314,376	28.84%	\$0	0.00%	\$356,747	32.73%	\$671,123	61.57%	XXXXX
Minnetonka Youth Hockey Assoc.	Minnetonka	05103	\$778,608	\$621,277	\$157,331	\$77,107	49.01%	\$60,872	38.69%	\$0	0.00%	\$23,442	14.90%	\$84,314	53.59%	***
Minnewawa Sportsmens Club	McGregor	01160	\$1,040,958	\$874,455	\$166,502	\$83,789	50.32%	\$48,389	29.06%	\$8,603	5.17%	\$24,157	14.51%	\$81,149	48.74%	***
MOC Pup Tent 51 Bloomington	Bloomington	00555	\$1,679,970	\$1,355,610	\$324,360	\$265,293	81.79%	\$16,077	4.96%	\$0	0.00%	\$31,036	9.57%	\$47,113	14.52%	*
Mohawk Jaycees of Westonka	Mound	02886	\$1,768,680	\$1,424,945	\$343,735	\$208,730	60.72%	\$48,004	13.97%	\$0	0.00%	\$94,457	27.48%	\$142,461	41.44%	***
Montevideo Fire Department Relief As	Montevideo	02965	\$303,538	\$230,605	\$72,933	\$26,893	36.87%	\$44,325	60.78%	\$0	0.00%	\$7,349	10.08%	\$51,674	70.85%	***
Montevideo Lions Club	Montevideo	04018	\$312,617	\$257,666	\$54,951	\$33,189	60.40%	\$18,150	33.03%	\$0	0.00%	\$5,866	10.68%	\$24,016	43.71%	***
Montgomery Firemen's Relief Assoc.	Montgomery	02152	\$254,107	\$199,349	\$54,758	\$23,864	43.58%	\$21,000	38.35%	\$0	0.00%	\$6,059	11.06%	\$27,059	49.42%	***
Montgomery Sportsman Club Inc	Le Sueur	02438	\$305,309	\$235,105	\$70,204	\$36,142	51.48%	\$26,201	37.32%	\$0	0.00%	\$7,222	10.29%	\$33,423	47.61%	***
Monticello Lions Club	Monticello	01825	\$3,040,787	\$2,612,944	\$427,843	\$258,406	60.40%	\$48,707	11.38%	\$0	0.00%	\$119,959	28.04%	\$168,666	39.42%	***
Monticello Youth Hockey Program	Monticello	04147	\$3,596,896	\$2,930,474	\$666,422	\$393,710	59.08%	\$33,735	5.06%	\$0	0.00%	\$196,233	29.45%	\$229,968	34.51%	***
Montrose Lions Club	Montrose	01174	\$563,686	\$449,119	\$114,567	\$58,310	50.90%	\$42,232	36.86%	\$0	0.00%	\$12,483	10.90%	\$54,715	47.76%	***
Moorhead Youth Hockey Assoc	Moorhead	00144	\$7,866,534	\$6,455,032	\$1,411,501	\$617,536	43.75%	\$375,000	26.57%	\$0	0.00%	\$426,764	30.23%	\$801,764	56.80%	***
Moose Lake Area Hockey Assoc. Inc	Moose Lake	02071	\$721,415	\$578,809	\$142,606	\$65,554	45.97%	\$59,264	41.56%	\$0	0.00%	\$17,261	12.10%	\$76,525	53.66%	***
Moose Lodge 1060 Aitkin	Aitkin	00693	\$201,538	\$170,626	\$30,912	\$17,297	55.96%	\$2,764	8.94%	\$10,358	33.51%	\$3,554	11.50%	\$16,676	53.95%	***
Moose Lodge 1114 St. Charles	St. Charles	00373	\$167,004	\$124,337	\$42,667	\$10,768	25.24%	\$6,026	14.12%	\$17,817	41.76%	\$4,773	11.19%	\$28,616	67.07%	***
Moose Lodge 1180 Austin	Austin	00362	\$366,097	\$297,825	\$68,272	\$36,363	53.26%	\$1,767	2.59%	\$22,116	32.39%	\$7,212	10.56%	\$31,095	45.55%	***
Moose Lodge 1274 Cloquet	Cloquet	00955	\$288,504	\$219,429	\$69,076	\$32,074	46.43%	\$2,719	3.94%	\$13,592	19.68%	\$6,140	8.89%	\$22,451	32.50%	***
Moose Lodge 1400 Waite Park	Waite Park	00163	\$698,051	\$564,500	\$133,552	\$57,458	43.02%	\$22,190	16.61%	\$45,209	33.85%	\$13,803	10.34%	\$81,201	60.80%	***
Moose Lodge 1463 Two Harbors	Two Harbors	00367	\$570,114	\$474,196	\$95,918	\$40,767	42.50%	\$9,793	10.21%	\$26,710	27.85%	\$9,147	9.54%	\$45,650	47.59%	***
Moose Lodge 1544 Braham	Braham	01750	\$312,059	\$260,142	\$51,917	\$19,335	37.24%	\$6,473	12.47%	\$11,886	22.89%	\$4,959	9.55%	\$23,317	44.91%	***
Moose Lodge 1703 Albert Lea	Albert Lea	00212	\$324,157	\$257,827	\$66,330	\$39,324	59.29%	\$2,603	3.92%	\$18,155	27.37%	\$6,812	10.27%	\$27,570	41.56%	***
Moose Lodge 2023 Grand Rapids	Grand Rapids	00340	\$639,325	\$552,718	\$86,607	\$25,882	29.88%	\$6,783	7.83%	\$33,111	38.23%	\$8,964	10.35%	\$48,859	56.41%	***
Moose Lodge 2098 Faribault	Faribault	00109	\$323,020	\$258,643	\$64,377	\$29,600	45.98%	\$3,070	4.77%	\$22,730	35.31%	\$6,188	9.61%	\$31,988	49.69%	***
Moose Lodge 407 Ortonville	Ortonville	00687	\$144,441	\$116,321	\$28,120	\$10,838	38.54%	\$5,732	20.38%	\$10,016	35.62%	\$2,606	9.27%	\$18,354	65.27%	XXXXX
Moose Lodge 742 Baudette	Baudette	00371	\$559,036	\$481,654	\$77,382	\$61,835	79.91%	\$12,336	15.94%	\$2,513	3.25%	\$7,494	9.68%	\$22,344	28.87%	**
Moose Lodge 963 Maplewood	Maplewood	00107	\$30,107	\$19,662	\$10,445	\$6,827	65.36%	\$2,438	23.34%	\$0	0.00%	\$1,627	15.58%	\$4,065	38.92%	***
Moose-Willow Sportsmans Club	Hill City	01693	\$410,672	\$353,408	\$57,264	\$32,073	56.01%	\$12,142	21.20%	\$0	0.00%	\$6,252	10.92%	\$18,394	32.12%	***
Mora Area Youth Rec. Assoc Inc	Mora	01119	\$1,496,955	\$1,277,389	\$219,566	\$89,101	40.58%	\$80,000	36.44%	\$0	0.00%	\$40,279	18.34%	\$120,279	54.78%	***

		License	Gross		Net	ALLOWABLE EX	(PENSES			LAWFUL	PURPOS	SE EXPENDITU	JRES		į	
Organization Name	City	Number	Receipts	Prizes	Receipts	TOTAL	%	Charitable	%	Other	%	Taxes/Fees	%	TOTAL	%	STAR RATING
Morris Hockey Assoc	Morris	01860	\$327,711	\$236,876	\$90,835	\$45,445	50.03%	\$33,592	36.98%	\$0	0.00%	\$9,774	10.76%	\$43,366	47.74%	***
Morristown Firemens Relief Assoc.	Morristown	01949	\$878,784	\$716,552	\$162,232	\$83,354	51.38%	\$3,651	2.25%	\$0	0.00%	\$55,984	34.51%	\$59,635	36.76%	***
Morton Fireman's Relief Assoc.	Morton	02560	\$171,585	\$141,831	\$29,754	\$12,438	41.80%	\$10,400	34.95%	\$150	0.50%	\$3,439	11.56%	\$13,989	47.02%	***
Motley Lions Club	Motley	05943	\$945,927	\$807,749	\$138,178	\$62,831	45.47%	\$59,684	43.19%	\$0	0.00%	\$20,773	15.03%	\$80,457	58.23%	***
Mountain Lake Fire Department Relie	Mountain Lake	34499	\$382,948	\$322,892	\$60,056	\$34,065	56.72%	\$32,250	53.70%	\$0	0.00%	\$6,538	10.89%	\$38,788	64.59%	***
Mower Council for the Handicapped	Austin	04348	\$783,662	\$645,058	\$138,604	\$78,320	56.51%	\$38,247	27.59%	\$0	0.00%	\$22,117	15.96%	\$60,364	43.55%	***
Mystic Riders Snowmobile Club	Princeton	03988	\$5,524,289	\$4,713,659	\$810,630	\$392,523	48.42%	\$163,866	20.21%	\$6,000	0.74%	\$259,292	31.99%	\$429,158	52.94%	***
Nashwauk Vol. Firemens Relief Asso	Nashwauk	01961	\$554,385	\$457,885	\$96,500	\$52,096	53.99%	\$22,930	23.76%	\$0	0.00%	\$10,451	10.83%	\$33,381	34.59%	***
National Exchange Club of Little Falls	Little Falls	00976	\$774,616	\$640,913	\$133,703	\$85,550	63.98%	\$27,638	20.67%	\$0	0.00%	\$19,025	14.23%	\$46,663	34.90%	***
Nelson Community Assoc.	Nelson	36339	\$623,238	\$526,464	\$96,774	\$38,430	39.71%	\$45,000	46.50%	\$0	0.00%	\$10,167	10.51%	\$55,167	57.01%	***
Nevis Fire Persons Relief Assoc	Nevis	02173	\$938,280	\$804,317	\$133,963	\$83,854	62.60%	\$34,492	25.75%	\$0	0.00%	\$17,409	13.00%	\$51,901	38.74%	***
New Auburn Fire Dept Relief Assoc	New Auburn	05937	\$381,810	\$295,705	\$86,105	\$43,648	50.69%	\$27,515	31.95%	\$0	0.00%	\$8,648	10.04%	\$36,162	42.00%	***
New Brighton Lions Club	New Brighton	01754	\$2,207,515	\$1,884,011	\$323,504	\$143,762	44.44%	\$65,195	20.15%	\$0	0.00%	\$84,197	26.03%	\$149,392	46.18%	***
New Germany Fire Dept Relief Assoc	New Germany	02238	\$567,818	\$454,092	\$113,726	\$64,520	56.73%	\$28,740	25.27%	\$0	0.00%	\$13,986	12.30%	\$42,726	37.57%	***
New London-Spicer Booster Club	New London	92282	\$354,269	\$282,737	\$71,532	\$42,868	59.93%	\$20,666	28.89%	\$0	0.00%	\$7,965	11.13%	\$28,631	40.03%	***
New Market Firefighters Relief Assoc	Elko New Market	02324	\$1,294,760	\$1,080,350	\$214,410	\$107,103	49.95%	\$88,285	41.18%	\$0	0.00%	\$49,576	23.12%	\$137,861	64.30%	***
New Munich Jaycees	New Munich	01791	\$441,762	\$353,150	\$88,612	\$42,361	47.81%	\$24,822	28.01%	\$100	0.11%	\$13,913	15.70%	\$38,834	43.83%	***
New Prague Chamber of Commerce	New Prague	05545	\$349,604	\$295,500	\$54,104	\$31,336	57.92%	\$16,100	29.76%	\$1,875	3.47%	\$6,085	11.25%	\$24,060	44.47%	***
New Prague Community Sportsman C	New Prague	02436	\$338,878	\$272,700	\$66,178	\$44,411	67.11%	\$15,868	23.98%	\$0	0.00%	\$7,043	10.64%	\$22,911	34.62%	***
New Prague Firemens Relief Assoc	New Prague	02426	\$370,388	\$289,154	\$81,234	\$39,613	48.76%	\$28,950	35.64%	\$750	0.92%	\$7,682	9.46%	\$37,382	46.02%	***
New Prague Hockey Assoc.	New Prague	02111	\$675,157	\$517,325	\$157,832	\$73,260	46.42%	\$57,500	36.43%	\$0	0.00%	\$17,784	11.27%	\$75,284	47.70%	***
New Richland Firemen's Relief Assoc	New Richland	04863	\$771,405	\$653,786	\$117,619	\$66,415	56.47%	\$30,765	26.16%	\$0	0.00%	\$15,817	13.45%	\$46,582	39.60%	***
New Ulm Hockey Assoc	New Ulm	02223	\$1,317,173	\$1,093,418	\$223,755	\$123,942	55.39%	\$39,973	17.86%	\$0	0.00%	\$49,394	22.08%	\$89,367	39.94%	***
New Ulm Optimist Club	New Ulm	05780	\$630,707	\$517,002	\$113,705	\$63,170	55.56%	\$45,626	40.13%	\$0	0.00%	\$14,125	12.42%	\$59,751	52.55%	***
New Ulm Turnverein	New Ulm	00206	\$155,643	\$123,699	\$31,944	\$15,339	48.02%	\$11,500	36.00%	\$7,500	23.48%	\$2,972	9.30%	\$21,972	68.78%	***
New Ulm Youth Wrestling Assoc	New Ulm	07195	\$888,323	\$745,225	\$143,098	\$59,111	41.31%	\$55,938	39.09%	\$0	0.00%	\$19,804	13.84%	\$75,742	52.93%	****
New York Mills Lions Club	New York Mills	02420	\$586,074	\$496,588	\$89,486	\$48,694	54.42%	\$23,525	26.29%	\$0	0.00%	\$9,569	10.69%	\$33,094	36.98%	***
Nicollet Conservation Club	Nicollet	02379	\$276,446	\$207,430	\$69,016	\$43,720	63.35%	\$28,745	41.65%	\$4,421	6.41%	\$10,213	14.80%	\$43,379	62.85%	****
Nicollet Lions Club	Nicollet	02403	\$297,203	\$240,634	\$56,569	\$30,211	53.41%	\$13,769	24.34%	\$0	0.00%	\$5,988	10.59%	\$19,758	34.93%	***
Nisswa Lions Club	Nisswa	00995	\$855,120	\$659,043	\$196,077	\$97,434	49.69%	\$62,094	31.67%	\$0	0.00%	\$36,825	18.78%	\$98,919	50.45%	***
North Branch Area Hockey Assoc	North Branch	04335	\$2,785,123	\$2,409,048	\$376,075	\$189,399	50.36%	\$34,276	9.11%	\$0	0.00%	\$92,211	24.52%	\$126,487	33.63%	***
North Branch Vol Firefighters Relief A	North Branch	92238	\$1,338,878	\$1,182,199	\$156,679	\$70,906	45.26%	\$59,754	38.14%	\$0	0.00%	\$25,392	16.21%	\$85,146	54.34%	A A A A A
North Country Snowmobile Club	Bemidji	02333	\$2,552,809	\$2,032,191	\$520,618	\$217,137	41.71%	\$122,765	23.58%	\$9,000	1.73%	\$159,149	30.57%	\$290,914	55.88%	***
North Country Trail Busters	Fort Ripley	02974	\$221,632	\$180,960	\$40,672	\$27,745	68.22%	\$3,500	8.61%	\$0	0.00%	\$4,481	11.02%	\$7,981	19.62%	*

		License	Gross		Net	ALLOWABLE EX	PENSES			LAWFUL	PURPOS	SE EXPENDITU	JRES		į	
Organization Name	City	Number	Receipts	Prizes	Receipts	TOTAL	%	Charitable	%	Other	%	Taxes/Fees	%	TOTAL	%	STAR RATING
North Tartan Area Girls Basketball Bo	o Oakdale	03101	\$1,417,137	\$1,160,178	\$256,959	\$190,741	74.23%	\$20,153	7.84%	\$0	0.00%	\$56,845	22.12%	\$76,998	29.97%	**
Northern Lakes Youth Hockey	Crosslake	02055	\$3,598,210	\$2,834,948	\$763,263	\$311,542	40.82%	\$303,524	39.77%	\$0	0.00%	\$217,055	28.44%	\$520,579	68.20%	***
Northern Pine Riders	Willow River	02327	\$1,433,741	\$1,178,316	\$255,425	\$145,751	57.06%	\$50,867	19.91%	\$0	0.00%	\$63,099	24.70%	\$113,966	44.62%	***
Northfield Fire Relief Assoc	Northfield	03451	\$706,735	\$588,463	\$118,272	\$52,869	44.70%	\$44,432	37.57%	\$0	0.00%	\$13,966	11.81%	\$58,398	49.38%	***
Northfield Hockey Assoc.	Northfield	34088	\$40,120	\$18,546	\$21,574	\$1,045	4.84%	\$0	0.00%	\$0	0.00%	\$1,874	8.69%	\$1,874	8.69%	*
Northland Lions Club	Remer	01311	\$744,873	\$592,006	\$152,867	\$78,498	51.35%	\$30,296	19.82%	\$0	0.00%	\$20,143	13.18%	\$50,439	33.00%	***
Northwest Area Jaycees	Corcoran	02463	\$12,930,437	\$11,208,399	\$1,722,039	\$886,059	51.45%	\$110,504	6.42%	\$4,000	0.23%	\$580,694	33.72%	\$695,198	40.37%	***
Northwest Tonka Lions Club	Mound	01830	\$2,085,979	\$1,610,908	\$475,071	\$297,307	62.58%	\$37,562	7.91%	\$0	0.00%	\$131,393	27.66%	\$168,954	35.56%	***
Norwood Young America Lions Club	Norwood Young Ai	03552	\$835,285	\$684,669	\$150,616	\$77,267	51.30%	\$28,842	19.15%	\$0	0.00%	\$35,592	23.63%	\$64,433	42.78%	***
Odessa Farm Fire Dept Relief Assoc	Odessa	36719	\$77,116	\$61,545	\$15,571	\$8,213	52.75%	\$3,800	24.40%	\$646	4.15%	\$2,217	14.24%	\$6,663	42.79%	***
Ogilvie Lions Club	Ogilvie	00823	\$2,415,956	\$2,091,096	\$324,860	\$149,216	45.93%	\$73,200	22.53%	\$0	0.00%	\$89,095	27.43%	\$162,295	49.96%	***
Olivia Ambulance Service Inc	Olivia	34680	\$728,272	\$618,482	\$109,790	\$58,928	53.67%	\$41,903	38.17%	\$0	0.00%	\$12,718	11.58%	\$54,621	49.75%	***
Onamia Lions Club	Onamia	01433	\$332,312	\$267,791	\$64,521	\$45,393	70.35%	\$12,747	19.76%	\$0	0.00%	\$7,190	11.14%	\$19,937	30.90%	***
Opole Baseball Club & Rec. Assoc	Holdingford	02597	\$197,427	\$154,934	\$42,493	\$20,517	48.28%	\$7,565	17.80%	\$7,991	18.81%	\$5,226	12.30%	\$20,783	48.91%	***
Optimist Club of St. Cloud	St. Cloud	02539	\$2,310,615	\$1,897,176	\$413,439	\$201,613	48.76%	\$81,768	19.78%	\$0	0.00%	\$120,529	29.15%	\$202,297	48.93%	***
Optimist International Luverne	Luverne	02400	\$759,086	\$629,071	\$130,015	\$70,057	53.88%	\$47,393	36.45%	\$0	0.00%	\$18,165	13.97%	\$65,558	50.42%	***
Oronoco Firefighters Relief Assoc	Oronoco	03329	\$663,612	\$533,447	\$130,165	\$60,955	46.83%	\$39,467	30.32%	\$0	0.00%	\$19,689	15.13%	\$59,156	45.45%	***
Osakis Economic Development Corp	Osakis	02080	\$1,150,946	\$968,560	\$182,386	\$102,921	56.43%	\$45,000	24.67%	\$0	0.00%	\$34,485	18.91%	\$79,485	43.58%	***
Oslo Lions Club	Oslo	03768	\$84,185	\$68,852	\$15,333	\$9,336	60.89%	\$3,315	21.62%	\$0	0.00%	\$1,373	8.95%	\$4,688	30.57%	***
Osseo Firemens Relief Assoc	Osseo	01851	\$2,960,256	\$2,539,583	\$420,673	\$199,304	47.38%	\$109,935	26.13%	\$0	0.00%	\$117,800	28.00%	\$227,734	54.14%	***
Osseo Lions Club	Osseo	00640	\$2,374,779	\$2,051,099	\$323,680	\$143,425	44.31%	\$96,028	29.67%	\$0	0.00%	\$82,663	25.54%	\$178,691	55.21%	***
Osseo Maple Grove Hockey Assoc	Maple Grove	02505	\$8,865,991	\$7,720,732	\$1,145,259	\$422,746	36.91%	\$368,922	32.21%	\$0	0.00%	\$387,106	33.80%	\$756,028	66.01%	***
Ostrander Lions	Ostrander	35149	\$139,893	\$111,793	\$28,100	\$12,532	44.60%	\$9,411	33.49%	\$500	1.78%	\$3,447	12.27%	\$13,358	47.54%	***
Ottertail Lions Club	Ottertail	00194	\$2,123,764	\$1,799,267	\$324,497	\$178,413	54.98%	\$74,948	23.10%	\$0	0.00%	\$57,459	17.71%	\$132,407	40.80%	***
Ottertail Rod & Gun Club	Ottertail	00986	\$1,125,107	\$960,197	\$164,910	\$96,233	58.35%	\$55,320	33.55%	\$750	0.45%	\$21,959	13.32%	\$78,029	47.32%	***
Outing Chamber Of Commerce	Outing	02769	\$1,001,346	\$762,596	\$238,750	\$130,747	54.76%	\$74,750	31.31%	\$0	0.00%	\$43,446	18.20%	\$118,196	49.51%	***
Owatonna Wrestling Assoc	Owatonna	04798	\$600,864	\$481,579	\$119,286	\$69,949	58.64%	\$37,700	31.60%	\$0	0.00%	\$13,671	11.46%	\$51,371	43.07%	***
Owatonna Youth Hockey Assoc	Owatonna	74008	\$392,664	\$323,618	\$69,046	\$42,688	61.82%	\$20,000	28.97%	\$0	0.00%	\$7,507	10.87%	\$27,507	39.84%	***
Palisade Fire Department Relief Asso	Palisade	01625	\$719,369	\$608,028	\$111,341	\$65,543	58.87%	\$17,221	15.47%	\$0	0.00%	\$14,087	12.65%	\$31,308	28.12%	**
Park Rapids Amateur Hockey Assoc	Park Rapids	01225	\$1,439,186	\$1,220,779	\$218,407	\$136,435	62.47%	\$45,243	20.72%	\$0	0.00%	\$45,821	20.98%	\$91,064	41.69%	***
Parkers Prairie Sportsmen's Club	Parkers Prairie	01970	\$625,426	\$489,009	\$136,417	\$59,387	43.53%	\$49,300	36.14%	\$0	0.00%	\$14,387	10.55%	\$63,687	46.69%	***
Parkway Little League Baseball Inc	St. Paul	36230	\$1,903,434	\$1,625,000	\$278,434	\$124,687	44.78%	\$62,667	22.51%	\$0	0.00%	\$76,563	27.50%	\$139,230	50.00%	***
Pearl Lake Rec. Club	Kimball	03007	\$88,932	\$69,716	\$19,216	\$7,128	37.09%	\$12,500	65.05%	\$0	0.00%	\$1,894	9.86%	\$14,394	74.91%	***
Pelican Lake Conservation Club	Pequot Lakes	02734	\$1,710,673	\$1,354,238	\$356,435		56.74%	\$68,933	19.34%	\$10,195	2.86%	\$78,097	21.91%	\$157,225	44.11%	***

		License	Gross		Net	ALLOWABLE EX	PENSES			LAWFUL	PURPOS	E EXPENDITU	IRES		İ	
Organization Name	City	Number	Receipts	Prizes	Receipts	TOTAL	%	Charitable	%	Other	%	Taxes/Fees	%	TOTAL	%	STAR RATING
Pemberton Firefighters Relief Assoc.	Pemberton	03862	\$378,716	\$305,217	\$73,499	\$40,165	54.65%	\$25,350	34.49%	\$0	0.00%	\$7,590	10.33%	\$32,940	44.82%	***
Pengilly Booster Club	Pengilly	05113	\$1,101,788	\$862,671	\$239,117	\$146,582	61.30%	\$58,735	24.56%	\$0	0.00%	\$37,497	15.68%	\$96,232	40.24%	***
Perham Area Youth Hockey Assoc.	Perham	93151	\$76,882	\$58,200	\$18,682	\$11,353	60.77%	\$4,000	21.41%	\$0	0.00%	\$2,946	15.77%	\$6,946	37.18%	***
Perham Athletic Assoc	Perham	02209	\$380,127	\$309,910	\$70,217	\$47,096	67.07%	\$14,748	21.00%	\$0	0.00%	\$7,850	11.18%	\$22,597	32.18%	***
Perham Lions Club	Perham	00851	\$373,447	\$295,202	\$78,245	\$55,984	71.55%	\$23,294	29.77%	\$0	0.00%	\$8,016	10.24%	\$31,310	40.02%	***
Piedmont Heights Hockey Assoc	Duluth	02912	\$495,296	\$426,416	\$68,880	\$33,775	49.03%	\$19,814	28.77%	\$1,386	2.01%	\$7,294	10.59%	\$28,494	41.37%	***
Pierz Fire Relief Assoc	Pierz	03222	\$200,669	\$157,052	\$43,617	\$26,232	60.14%	\$19,950	45.74%	\$0	0.00%	\$5,177	11.87%	\$25,127	57.61%	***
Pierz Lions Club	Pierz	03174	\$347,345	\$297,966	\$49,380	\$34,206	69.27%	\$9,962	20.17%	\$0	0.00%	\$5,391	10.92%	\$15,353	31.09%	***
Pillager Area Firemen's Dept & Relie	Pillager	04168	\$362,335	\$295,048	\$67,287	\$35,794	53.20%	\$30,000	44.59%	\$0	0.00%	\$7,168	10.65%	\$37,168	55.24%	***
Pillager Lions Club	Pillager	00981	\$657,082	\$531,490	\$125,592	\$56,019	44.60%	\$54,416	43.33%	\$0	0.00%	\$15,987	12.73%	\$70,403	56.06%	***
Pine Center Sportsmen's Club	Brainerd	02394	\$117,643	\$97,442	\$20,201	\$13,178	65.24%	\$8,426	41.71%	\$0	0.00%	\$2,227	11.02%	\$10,653	52.74%	***
Pine City Youth Hockey Assoc	Pine City	01934	\$1,448,304	\$1,193,567	\$254,737	\$145,411	57.08%	\$77,303	30.35%	\$0	0.00%	\$52,552	20.63%	\$129,855	50.98%	***
Pine Island Vol. Firemen's Relief Ass	c Pine Island	03120	\$567,588	\$457,198	\$110,390	\$54,277	49.17%	\$21,200	19.20%	\$750	0.68%	\$12,564	11.38%	\$34,514	31.27%	***
Plainview Firemens Relief Assoc.	Plainview	03223	\$588,576	\$459,469	\$129,107	\$53,907	41.75%	\$59,375	45.99%	\$0	0.00%	\$11,967	9.27%	\$71,342	55.26%	***
Plato Fire Relief Assoc	Plato	04624	\$126,785	\$92,760	\$34,025	\$23,394	68.75%	\$5,954	17.50%	\$0	0.00%	\$3,789	11.14%	\$9,743	28.64%	**
Platte Lake Property Owners Assoc	Minnetrista	31337	\$1,561,726	\$1,243,221	\$318,505	\$202,978	63.73%	\$42,446	13.33%	\$0	0.00%	\$58,719	18.44%	\$101,165	31.76%	***
Plummer Lions Club	Plummer	02402	\$787,067	\$647,974	\$139,093	\$71,582	51.46%	\$59,685	42.91%	\$0	0.00%	\$20,105	14.45%	\$79,790	57.36%	***
Plymouth Lions Club Inc	Plymouth	34308	\$3,482,749	\$2,934,734	\$548,015	\$199,606	36.42%	\$178,600	32.59%	\$0	0.00%	\$167,111	30.49%	\$345,711	63.08%	***
Pokegama Lake Assoc.	Pine City	02992	\$1,202,267	\$968,900	\$233,367	\$135,864	58.22%	\$50,725	21.74%	\$4,590	1.97%	\$53,889	23.09%	\$109,204	46.80%	***
Police Benevolent Assoc. of Rochest	e Rochester	34478	\$409,229	\$311,825	\$97,404	\$43,878	45.05%	\$24,645	25.30%	\$0	0.00%	\$9,425	9.68%	\$34,070	34.98%	***
Porter Firemans Relief Assoc	Porter	02501	\$326,810	\$262,746	\$64,063	\$36,247	56.58%	\$5,530	8.63%	\$0	0.00%	\$6,200	9.68%	\$11,730	18.31%	*
Prairie Ecology Bus Center	Lakefield	33048	\$4,939,754	\$4,142,505	\$797,249	\$368,934	46.28%	\$127,520	16.00%	\$0	0.00%	\$277,135	34.76%	\$404,655	50.76%	***
Prairie Playhouse Child Care Inc	Appleton	32109	\$362,722	\$285,225	\$77,497	\$45,937	59.28%	\$29,700	38.32%	\$0	0.00%	\$8,036	10.37%	\$37,736	48.69%	***
Preston Fire Relief Assoc	Preston	36712	\$185,983	\$139,756	\$46,227	\$17,989	38.91%	\$21,266	46.00%	\$0	0.00%	\$4,936	10.68%	\$26,202	56.68%	***
Preston Servicemen's Club	Preston	01004	\$71,793	\$52,934	\$18,859	\$3,834	20.33%	\$400	2.12%	\$12,494	66.25%	\$2,333	12.37%	\$15,227	80.74%	***
Princeton Jaycees	Princeton	01818	\$971,922	\$806,479	\$165,443	\$134,783	81.47%	\$24,405	14.75%	\$0	0.00%	\$25,500	15.41%	\$49,905	30.16%	***
Princeton Youth Hockey Assoc	Princeton	01414	\$2,113,231	\$1,831,599	\$281,632	\$142,099	50.46%	\$60,000	21.30%	\$0	0.00%	\$58,888	20.91%	\$118,888	42.21%	***
Prior Lake Lions Club	Prior Lake	01558	\$1,685,264	\$1,394,712	\$290,552	\$139,189	47.91%	\$81,876	28.18%	\$0	0.00%	\$74,556	25.66%	\$156,432	53.84%	***
Prior Lake Optimist Club	Prior Lake	02523	\$779,435	\$660,266	\$119,169	\$70,373	59.05%	\$39,315	32.99%	\$0	0.00%	\$17,444	14.64%	\$56,759	47.63%	***
Prior Lake Water Ski Assoc	Prior Lake	35694	\$391,457	\$324,108	\$67,349	\$35,666	52.96%	\$22,000	32.67%	\$0	0.00%	\$7,587	11.27%	\$29,587	43.93%	***
Prosperity Heights Playground Boost	e St. Paul	00651	\$539,280	\$451,971	\$87,309	\$70,279	80.49%	\$2,383	2.73%	\$0	0.00%	\$10,315	11.81%	\$12,698	14.54%	*
Rainy Lake Sportfishing Club	International Falls	36010	\$558,823	\$445,192	\$113,631	\$59,655	52.50%	\$36,972	32.54%	\$0	0.00%	\$12,714	11.19%	\$49,686	43.73%	***
Ramsey Lions Club	Anoka	01203	\$10,199,868	\$8,812,798	\$1,387,070	\$535,957	38.64%	\$363,587	26.21%	\$0	0.00%	\$472,415	34.06%	\$836,002	60.27%	***
Randall Cushing Area Lions Club	Randall	02873	\$422,490	\$348,050	\$74,440		67.34%	\$15,011	20.16%	\$0	0.00%	\$7,973	10.71%	\$22,984	30.88%	***

		License	Gross		Net	ALLOWABLE EX	PENSES			LAWFUL	PURPOS	E EXPENDITU	IRES		į	
Organization Name	City	Number	Receipts	Prizes	Receipts	TOTAL	%	Charitable	%	Other	%	Taxes/Fees	%	TOTAL	%	STAR RATING
Randolph Fire Department Relief As	ss Randolph	03317	\$522,406	\$408,387	\$114,019	\$56,563	49.61%	\$52,781	46.29%	\$0	0.00%	\$12,877	11.29%	\$65,658	57.59%	XXXX
Ranier Rec. Club	Ranier	01431	\$184,117	\$143,564	\$40,553	\$21,931	54.08%	\$15,727	38.78%	\$0	0.00%	\$4,734	11.67%	\$20,461	50.46%	***
REACH	Cloquet	36413	\$386,860	\$296,510	\$90,350	\$54,779	60.63%	\$25,903	28.67%	\$0	0.00%	\$9,030	9.99%	\$34,933	38.66%	***
Reading Community Center	Reading	01351	\$65,206	\$53,274	\$11,932	\$6,402	53.65%	\$5,066	42.46%	\$0	0.00%	\$1,101	9.22%	\$6,167	51.68%	XXXXX
Red Lake Falls Blue Line Club	Red Lake Falls	00171	\$509,556	\$425,303	\$84,253	\$30,528	36.23%	\$46,839	55.59%	\$0	0.00%	\$11,005	13.06%	\$57,844	68.66%	XXXX
Red Men Club	Red Wing	00731	\$417,314	\$342,452	\$74,862	\$38,745	51.76%	\$13,703	18.30%	\$19,747	26.38%	\$8,675	11.59%	\$42,124	56.27%	XXXX
Red Wing Wildlife Protective League	e Red Wing	01733	\$287,115	\$230,050	\$57,065	\$23,631	41.41%	\$16,030	28.09%	\$0	0.00%	\$6,535	11.45%	\$22,565	39.54%	***
Redwood Area Hockey Assoc	Redwood Falls	04345	\$93,748	\$71,625	\$22,123	\$8,362	37.80%	\$10,000	45.20%	\$0	0.00%	\$2,948	13.33%	\$12,948	58.53%	***
Remer Fire Relief Assoc	Remer	03598	\$729,256	\$624,459	\$104,797	\$59,229	56.52%	\$31,662	30.21%	\$0	0.00%	\$12,045	11.49%	\$43,707	41.71%	***
Renville Lions Club	Renville	03006	\$264,806	\$217,611	\$47,195	\$25,938	54.96%	\$15,805	33.49%	\$0	0.00%	\$4,828	10.23%	\$20,632	43.72%	***
Reservoir Riders	Duluth	03836	\$243,140	\$193,788	\$49,352	\$28,417	57.58%	\$900	1.82%	\$0	0.00%	\$5,435	11.01%	\$6,335	12.84%	*
Rice Area Sportsmen's Club	Rice	02338	\$1,040,802	\$823,460	\$217,342	\$130,616	60.10%	\$34,806	16.01%	\$0	0.00%	\$37,224	17.13%	\$72,030	33.14%	***
Rice Lions Club	Rice	01153	\$282,704	\$226,183	\$56,521	\$37,590	66.51%	\$11,074	19.59%	\$300	0.53%	\$6,257	11.07%	\$17,631	31.19%	***
Richfield Lions Club	Richfield	93034	\$489,865	\$381,703	\$108,162	\$71,337	65.95%	\$17,491	16.17%	\$0	0.00%	\$11,593	10.72%	\$29,084	26.89%	**
Richmond Big Lake Aquatic Assoc.	Richmond	02744	\$316,929	\$270,844	\$46,085	\$24,183	52.47%	\$14,329	31.09%	\$0	0.00%	\$5,216	11.32%	\$19,545	42.41%	***
Richmond Firemens Relief Assoc	Richmond	02966	\$343,239	\$269,202	\$74,037	\$34,552	46.67%	\$31,450	42.48%	\$0	0.00%	\$7,534	10.18%	\$38,984	52.65%	***
Richmond Lions Club	Richmond	01552	\$768,952	\$624,650	\$144,302	\$66,962	46.40%	\$52,292	36.24%	\$0	0.00%	\$17,076	11.83%	\$69,368	48.07%	***
Ridge Runners Snowmobile Club, In	nc Northome	06932	\$1,160,373	\$945,580	\$214,793	\$134,765	62.74%	\$26,263	12.23%	\$0	0.00%	\$46,608	21.70%	\$72,871	33.93%	***
River Bend Nature Center	Faribault	02715	\$812,615	\$648,546	\$164,069	\$80,454	49.04%	\$64,123	39.08%	\$0	0.00%	\$20,669	12.60%	\$84,792	51.68%	***
Rochester Juvenile Hockey Assoc	Rochester	03626	\$4,954,027	\$3,915,474	\$1,038,553	\$532,423	51.27%	\$82,422	7.94%	\$0	0.00%	\$338,179	32.56%	\$420,601	40.50%	***
Rock Creek Lions Club	Rock Creek	01412	\$407,883	\$330,609	\$77,275	\$35,930	46.50%	\$33,415	43.24%	\$0	0.00%	\$7,938	10.27%	\$41,353	53.51%	***
Rockville Lions Club	Rockville	01609	\$312,148	\$243,714	\$68,434	\$36,918	53.95%	\$19,380	28.32%	\$0	0.00%	\$8,329	12.17%	\$27,709	40.49%	***
Rocori Community Booster Club	Cold Spring	04174	\$229,976	\$178,092	\$51,884	\$19,660	37.89%	\$23,489	45.27%	\$0	0.00%	\$4,830	9.31%	\$28,318	54.58%	***
Rogers Firemen's Relief Assoc	Rogers	01601	\$2,074,747	\$1,769,464	\$305,283	\$159,327	52.19%	\$77,000	25.22%	\$0	0.00%	\$75,073	24.59%	\$152,073	49.81%	***
Rogers Lions Club	Rogers	02630	\$483,377	\$372,483	\$110,894	\$40,436	36.46%	\$77,500	69.89%	\$0	0.00%	\$11,070	9.98%	\$88,570	79.87%	***
Rogers Youth Hockey Assoc.	Rogers	36161	\$4,432,425	\$3,762,313	\$670,112	\$383,161	57.18%	\$86,253	12.87%	\$0	0.00%	\$217,733	32.49%	\$303,986	45.36%	***
Rollingstone Fire Fighters Relief Ass	so Rollingstone	03951	\$638,147	\$514,883	\$123,264	\$79,709	64.67%	\$27,941	22.67%	\$0	0.00%	\$16,367	13.28%	\$44,308	35.95%	***
Rollingstone Jaycees	Rollingstone	03080	\$245,034	\$203,686	\$41,348	\$21,589	52.21%	\$17,115	41.39%	\$0	0.00%	\$4,566	11.04%	\$21,681	52.44%	***
Roosevelt Arena Assoc	Roosevelt	35373	\$214,103	\$162,938	\$51,165	\$26,496	51.79%	\$18,291	35.75%	\$0	0.00%	\$5,373	10.50%	\$23,664	46.25%	***
Rose Creek Firemens Relief Assoc	Rose Creek	04312	\$76,651	\$61,447	\$15,204	\$10,038	66.02%	\$2,340	15.39%	\$0	0.00%	\$1,425	9.37%	\$3,765	24.76%	**
Rosemount Area Athletic Assoc.	Rosemount	05530	\$488,169	\$366,279	\$121,889	\$68,561	56.25%	\$12,000	9.84%	\$10,000	8.20%	\$15,413	12.65%	\$37,413	30.69%	***
Rosemount Area Hockey Assoc	Rosemount	19062	\$2,744,975	\$2,371,665	\$373,310	\$123,497	33.08%	\$167,765	44.94%	\$0	0.00%	\$95,665	25.63%	\$263,431	70.57%	***
Roseville Youth Hockey Assoc	Little Canada	03191	\$5,938,634	\$4,562,513	\$1,376,121	\$746,880	54.27%	\$298,387	21.68%	\$29,368	2.13%	\$290,325	21.10%	\$618,080	44.91%	***
Rothsay Fire Department Relief Ass	oc Rothsay	35875	\$325,739	\$251,974	\$73,765	\$35,685	48.38%	\$29,250	39.65%	\$0	0.00%	\$7,474	10.13%	\$36,724	49.79%	***

		License	Gross		Net	ALLOWABLE EX	(PENSES			LAWFUL	PURPOS	SE EXPENDITU	JRES			
Organization Name	City	Number	Receipts	Prizes	Receipts	TOTAL	%	Charitable	%	Other	%	Taxes/Fees	%	TOTAL	%	STAR RATING
Royalton Firemens Relief Assoc	Royalton	02681	\$1,923,256	\$1,570,802	\$352,454	\$181,423	51.47%	\$98,964	28.08%	\$0	0.00%	\$93,531	26.54%	\$192,495	54.62%	***
Rush City Sno-Bugs	Rush City	05615	\$1,153,850	\$947,150	\$206,700	\$84,651	40.95%	\$47,970	23.21%	\$15,742	7.62%	\$35,231	17.04%	\$98,942	47.87%	***
Rush Lake Improvement Assoc	Rush City	03123	\$2,725,594	\$2,360,972	\$364,622	\$165,292	45.33%	\$37,302	10.23%	\$0	0.00%	\$101,134	27.74%	\$138,436	37.97%	***
Rushford-Peterson Booster Club	Rushford	04693	\$277,360	\$212,602	\$64,758	\$28,642	44.23%	\$27,515	42.49%	\$0	0.00%	\$7,255	11.20%	\$34,770	53.69%	***
Sacred Heart Firemen's Relief Assoc	Sacred Heart	02434	\$788,842	\$668,231	\$120,611	\$45,024	37.33%	\$74,000	61.35%	\$0	0.00%	\$15,224	12.62%	\$89,224	73.98%	***
Sandstone Lions Club	Sandstone	02057	\$269,399	\$220,767	\$48,632	\$28,993	59.62%	\$10,975	22.57%	\$0	0.00%	\$5,394	11.09%	\$16,369	33.66%	***
Santiago Lions Club Inc	Becker	34025	\$300,014	\$234,340	\$65,674	\$59,579	90.72%	\$17,775	27.07%	\$5,000	7.61%	\$8,479	12.91%	\$31,254	47.59%	***
Sartell Youth Hockey	Sartell	31924	\$927,316	\$687,422	\$239,895	\$103,715	43.23%	\$110,070	45.88%	\$0	0.00%	\$29,893	12.46%	\$139,963	58.34%	***
Sauk Centre Conservation Club	Sauk Centre	01854	\$492,338	\$394,498	\$97,840	\$61,968	63.34%	\$19,244	19.67%	\$0	0.00%	\$10,965	11.21%	\$30,209	30.88%	***
Sauk Centre Fire Relief Assoc	Sauk Centre	05439	\$645,773	\$529,668	\$116,105	\$60,037	51.71%	\$41,000	35.31%	\$0	0.00%	\$14,715	12.67%	\$55,715	47.99%	***
Sauk Centre Youth Hockey Assoc	Sauk Centre	02527	\$458,414	\$372,464	\$85,950	\$53,004	61.67%	\$21,300	24.78%	\$0	0.00%	\$9,195	10.70%	\$30,495	35.48%	***
Sauk Rapids Baseball Assoc	Sauk Rapids	35034	\$911,681	\$733,888	\$177,793	\$99,747	56.10%	\$36,000	20.25%	\$0	0.00%	\$33,242	18.70%	\$69,242	38.95%	***
Sauk Rapids Sportsmen's Club	Sauk Rapids	01329	\$237,736	\$190,049	\$47,687	\$36,502	76.54%	\$17,332	36.35%	\$0	0.00%	\$5,329	11.17%	\$22,661	47.52%	***
Scandia Marine Lions Club	Scandia	06419	\$327,629	\$243,538	\$84,091	\$32,030	38.09%	\$32,766	38.97%	\$0	0.00%	\$8,716	10.36%	\$41,482	49.33%	***
Searles Baseball Assoc	New Ulm	02876	\$269,153	\$203,991	\$65,162	\$33,545	51.48%	\$18,025	27.66%	\$4,150	6.37%	\$6,817	10.46%	\$28,993	44.49%	***
Servicemens Club Inc	Sleepy Eye	01043	\$124,980	\$96,545	\$28,435	\$8,697	30.59%	\$1,297	4.56%	\$8,968	31.54%	\$3,608	12.69%	\$13,873	48.79%	***
Shafer Firemens Vol Benefit Assoc	Shafer	02326	\$2,049,040	\$1,795,194	\$253,846	\$132,637	52.25%	\$49,520	19.51%	\$0	0.00%	\$61,915	24.39%	\$111,435	43.90%	***
Shakopee Lions Club	Shakopee	01576	\$803,734	\$669,773	\$133,961	\$63,079	47.09%	\$55,304	41.28%	\$0	0.00%	\$16,574	12.37%	\$71,878	53.66%	***
Shakopee Rotary Club	Shakopee	02844	\$834,573	\$684,585	\$149,988	\$94,948	63.30%	\$32,300	21.53%	\$0	0.00%	\$23,330	15.55%	\$55,630	37.09%	***
Shakopee Valley Amateur Hockey As	Shakopee	01969	\$540,483	\$418,070	\$122,413	\$78,326	63.98%	\$20,500	16.75%	\$0	0.00%	\$15,762	12.88%	\$36,262	29.62%	**
Shaokatan Sportsmen Club	Lake Benton	02672	\$230,317	\$170,487	\$59,830	\$49,692	83.06%	\$13,049	21.81%	\$0	0.00%	\$5,616	9.39%	\$18,665	31.20%	***
Sibley Hockey Booster Club	West St. Paul	02467	\$2,218,410	\$1,803,299	\$415,111	\$199,659	48.10%	\$104,757	25.24%	\$0	0.00%	\$116,971	28.18%	\$221,728	53.41%	***
Silver Lake Lions Club	Silver Lake	02679	\$260,055	\$210,330	\$49,725	\$33,309	66.99%	\$14,683	29.53%	\$0	0.00%	\$5,336	10.73%	\$20,018	40.26%	***
Slayton Vol. Fire Department Relief A	A: Slayton	35244	\$393,473	\$322,096	\$71,377	\$38,620	54.11%	\$16,575	23.22%	\$0	0.00%	\$7,567	10.60%	\$24,142	33.82%	***
Sleepy Eye Arena Assoc	Sleepy Eye	05389	\$637,043	\$508,911	\$128,132	\$39,070	30.49%	\$65,434	51.07%	\$0	0.00%	\$13,336	10.41%	\$78,770	61.48%	***
Sleepy Eye Hockey Assoc	Sleepy Eye	02449	\$504,988	\$415,708	\$89,280	\$52,091	58.35%	\$9,500	10.64%	\$23,000	25.76%	\$10,639	11.92%	\$43,139	48.32%	***
Sobieski Lions Club	Swanville	03135	\$374,859	\$302,746	\$72,113	\$32,601	45.21%	\$29,035	40.26%	\$0	0.00%	\$7,795	10.81%	\$36,830	51.07%	***
South Haven Firemen's Relief Assoc	South Haven	01976	\$1,496,248	\$1,292,309	\$203,939	\$95,437	46.80%	\$60,650	29.74%	\$0	0.00%	\$41,481	20.34%	\$102,132	50.08%	***
South Metro Baseball League	Burnsville	33822	\$6,900,325	\$5,922,235	\$978,089	\$503,591	51.49%	\$86,115	8.80%	\$0	0.00%	\$323,299	33.05%	\$409,414	41.86%	***
South Robert Street Business Assoc	West St. Paul	00726	\$4,684,826	\$3,981,802	\$703,024	\$331,312	47.13%	\$122,522	17.43%	\$0	0.00%	\$231,361	32.91%	\$353,883	50.34%	***
South St. Paul Lions Club	South St. Paul	02824	\$620,514	\$482,975	\$137,538		56.91%	\$57,264	41.64%	\$0	0.00%	\$16,959	12.33%		53.97%	***
South St. Paul Youth Hockey Assoc	South St. Paul	02851	\$1,180,876	\$985,755	\$195,121	\$131,531	67.41%	\$22,877	11.72%	\$900	0.46%	\$38,499	19.73%		31.92%	***
Spring Grove Commercial Club	Spring Grove	01744	\$74,360	\$60,475	\$13,885	\$5,962	42.94%	\$5,750	41.41%	\$0	0.00%	\$1,924	13.86%		55.27%	XXXXX
Spring Hill Rec. Club	Melrose	02637	\$118,527	\$97,134	\$21,393		58.98%	\$7,478		\$0	0.00%	\$2,768	12.94%		47.89%	

		License	Gross		Net	ALLOWABLE EX	PENSES			LAWFUL	PURPOS	SE EXPENDITU	JRES		İ	
Organization Name	City	Number	Receipts	Prizes	Receipts	TOTAL	%	Charitable	%	Other	%	Taxes/Fees	%	TOTAL	%	STAR RATING
Spring Lake Park Lions Club	Spring Lake Park	00584	\$7,488,495	\$6,154,058	\$1,334,436	\$830,637	62.25%	\$99,531	7.46%	\$0	0.00%	\$405,652	30.40%	\$505,182	37.86%	***
SS. Peter & Paul Church Richmond	Richmond	00912	\$69,736	\$53,369	\$16,367	\$3,524	21.53%	\$9,500	58.04%	\$0	0.00%	\$2,160	13.20%	\$11,660	71.24%	***
St. Charles Firemens Relief Assoc.	St. Charles	05105	\$184,444	\$138,243	\$46,201	\$22,838	49.43%	\$17,500	37.88%	\$105	0.23%	\$4,278	9.26%	\$21,883	47.36%	***
St. Clair Fire Relief Assoc	St. Clair	02358	\$369,966	\$299,821	\$70,145	\$34,119	48.64%	\$4,575	6.52%	\$0	0.00%	\$7,951	11.34%	\$12,526	17.86%	*
St. Cloud All-City High School Band	St. Cloud	32645	\$605,419	\$477,692	\$127,727	\$44,715	35.01%	\$64,000	50.11%	\$0	0.00%	\$15,428	12.08%	\$79,428	62.19%	***
St. Cloud Area Golden Gloves Boxing	St. Cloud	03425	\$2,358,081	\$1,910,017	\$448,064	\$254,431	56.78%	\$75,763	16.91%	\$0	0.00%	\$105,963	23.65%	\$181,726	40.56%	***
St. Cloud Boxing & Wrestling Club	St. Cloud	05223	\$951,423	\$736,148	\$215,274	\$116,336	54.04%	\$40,656	18.89%	\$0	0.00%	\$52,952	24.60%	\$93,608	43.48%	***
St. Cloud Senior Men's Rugby Club	Clearwater	92478	\$951,907	\$741,694	\$210,213	\$121,448	57.77%	\$40,847	19.43%	\$0	0.00%	\$47,334	22.52%	\$88,181	41.95%	***
St. Cloud Youth Hockey Assoc.	St. Cloud	04196	\$5,088,173	\$4,248,783	\$839,390	\$395,549	47.12%	\$143,541	17.10%	\$0	0.00%	\$266,119	31.70%	\$409,660	48.80%	***
St. Hilaire Community Club	St. Hilaire	01076	\$283,428	\$230,215	\$53,213	\$30,760	57.81%	\$11,711	22.01%	\$0	0.00%	\$5,643	10.61%	\$17,354	32.61%	***
St. James Lions Club	St James	05492	\$165,543	\$131,001	\$34,542	\$16,059	46.49%	\$12,880	37.29%	\$0	0.00%	\$3,876	11.22%	\$16,756	48.51%	***
St. John Nepomuk Church Lastrup	Lastrup	02115	\$251,325	\$186,213	\$65,113	\$29,289	44.98%	\$29,667	45.56%	\$0	0.00%	\$6,683	10.26%	\$36,350	55.83%	***
St. Joseph Church Waite Park	Waite Park	01720	\$1,261,702	\$966,368	\$295,334	\$139,717	47.31%	\$63,392	21.46%	\$0	0.00%	\$55,394	18.76%	\$118,786	40.22%	***
St. Joseph Jaycees	St. Joseph	03011	\$391,376	\$311,367	\$80,009	\$39,629	49.53%	\$21,142	26.42%	\$0	0.00%	\$7,940	9.92%	\$29,082	36.35%	***
St. Joseph Lions Club	St. Joseph	02021	\$308,960	\$256,502	\$52,458	\$23,915	45.59%	\$26,222	49.99%	\$0	0.00%	\$5,787	11.03%	\$32,009	61.02%	***
St. Katherine Ukrainian Orthodox Chi	u Arden Hills	31686	\$5,641,635	\$4,360,268	\$1,281,367	\$835,681	65.22%	\$197,490	15.41%	\$0	0.00%	\$203,202	15.86%	\$400,692	31.27%	***
St. Louis Park Hockey Boosters Asso	e Edina	03238	\$7,384,341	\$6,358,268	\$1,026,073	\$253,333	24.69%	\$385,675	37.59%	\$0	0.00%	\$347,295	33.85%	\$732,970	71.43%	***
St. Maron Church Minneapolis	Minneapolis	32235	\$5,469,158	\$4,596,222	\$872,936	\$489,081	56.03%	\$70,000	8.02%	\$0	0.00%	\$279,566	32.03%	\$349,566	40.04%	***
St. Martin Commercial Club	St. Martin	03161	\$249,926	\$208,030	\$41,896	\$13,329	31.81%	\$9,873	23.56%	\$0	0.00%	\$6,722	16.04%	\$16,595	39.61%	***
St. Mathias Parks & Rec.	Fort Ripley	04215	\$633,692	\$523,247	\$110,445	\$52,438	47.48%	\$37,000	33.50%	\$0	0.00%	\$13,390	12.12%	\$50,390	45.62%	***
St. Michael Albertville Youth Hockey	St. Michael	03888	\$1,753,913	\$1,503,992	\$249,922	\$124,266	49.72%	\$87,000	34.81%	\$0	0.00%	\$51,078	20.44%	\$138,078	55.25%	***
St. Paul Catholic Parents Club	Eagan	00812	\$1,067,682	\$903,372	\$164,310	\$106,447	64.78%	\$22,749	13.85%	\$0	0.00%	\$30,448	18.53%	\$53,197	32.38%	***
St. Paul Festival & Heritage Foundati	c St. Paul	04985	\$1,802,280	\$1,447,791	\$354,489	\$221,261	62.42%	\$19,935	5.62%	\$0	0.00%	\$94,273	26.59%	\$114,208	32.22%	***
St. Paul Fire Fighters Local 21	St. Paul	03046	\$6,142,625	\$5,109,548	\$1,033,076	\$621,305	60.14%	\$44,370	4.29%	\$0	0.00%	\$360,768	34.92%	\$405,137	39.22%	***
St. Paul Midway Lions Club Foundati	c St. Paul	05186	\$2,297,192	\$1,894,203	\$402,989	\$239,900	59.53%	\$31,111	7.72%	\$0	0.00%	\$121,906	30.25%	\$153,017	37.97%	***
St. Paul North Ramsey 500 Lions Clu	ıt Roseville	01878	\$849,824	\$736,438	\$113,386	\$87,918	77.54%	\$6,535	5.76%	\$0	0.00%	\$17,048	15.04%	\$23,583	20.80%	**
St. Paul Park Newport Lions Club	Newport	01107	\$3,555,794	\$3,078,784	\$477,009	\$274,829	57.62%	\$63,959	13.41%	\$0	0.00%	\$141,696	29.70%	\$205,654	43.11%	***
St. Peter Red Men Club	St. Peter	00249	\$1,815,552	\$1,509,802	\$305,749	\$150,371	49.18%	\$37,087	12.13%	\$32,266	10.55%	\$76,438	25.00%	\$145,791	47.68%	***
St. Philip Church Litchfield	Litchfield	00809	\$812,469	\$649,665	\$162,804	\$80,834	49.65%	\$55,275	33.95%	\$0	0.00%	\$23,279	14.30%	\$78,554	48.25%	***
St. Rosa Jaycees	Freeport	00975	\$748,315	\$597,260	\$151,055	\$67,848	44.92%	\$65,196	43.16%	\$0	0.00%	\$23,532	15.58%	\$88,728	58.74%	
St. Stanislaus Kostka Church Winona	Winona	01026	\$208,164	\$132,337	\$75,827	\$19,483	25.69%	\$47,500	62.64%	\$0	0.00%	\$7,297	9.62%	\$54,797	72.27%	***
St. Stephen Firefighters Relief Assoc	St. Stephen	00890	\$364,817	\$299,544	\$65,273	\$35,281	54.05%	\$16,100	24.67%	\$0	0.00%	\$7,629	11.69%	\$23,729	36.35%	***
St. Wendel Athletic Assoc	Avon	02780	\$47,285	\$38,218	\$9,067	\$6,986	77.05%	\$2,035	22.45%	\$0	0.00%	\$1,283	14.15%	\$3,319	36.60%	***
Stacy Lions Club	Stacy	01897	\$868,599	\$708,701	\$159,898	\$79,711	49.85%	\$57,873	36.19%	\$0	0.00%	\$24,168	15.11%	\$82,041	51.31%	***

		License	Gross		Net	ALLOWABLE EX	PENSES			LAWFUL	PURPOS	SE EXPENDITU	JRES			
Organization Name	City	Number	Receipts	Prizes	Receipts	TOTAL	%	Charitable	%	Other	%	Taxes/Fees	%	TOTAL	%	STAR RATING
Stacy-Lent Fire Relief Assoc	Stacy	03573	\$1,978,058	\$1,693,826	\$284,232	\$104,286	36.69%	\$100,100	35.22%	\$0	0.00%	\$65,977	23.21%	\$166,077	58.43%	****
Staples Fire Dept Relief Assoc	Staples	77015	\$79,173	\$58,707	\$20,466	\$6,229	30.44%	\$4,232	20.68%	\$0	0.00%	\$5,000	24.43%	\$9,232	45.11%	***
Starbuck Jaycees	Starbuck	01315	\$1,181,321	\$1,002,564	\$178,757	\$78,861	44.12%	\$54,439	30.45%	\$0	0.00%	\$33,159	18.55%	\$87,597	49.00%	***
Steele County Snowmobile Trail Asso	Blooming Prairie	04992	\$1,231,828	\$999,878	\$231,950	\$125,413	54.07%	-\$15,313	-6.60%	\$43,947	18.95%	\$57,029	24.59%	\$85,663	36.93%	***
Stephen Argyle Booster Club	Argyle	04654	\$401,713	\$333,872	\$67,841	\$33,250	49.01%	\$30,000	44.22%	\$0	0.00%	\$7,155	10.55%	\$37,155	54.77%	***
Stewart Lions Club	Stewart	02390	\$858,768	\$727,911	\$130,857	\$71,112	54.34%	\$42,176	32.23%	\$0	0.00%	\$16,373	12.51%	\$58,548	44.74%	***
Stewartville Fire Relief Assoc	Stewartville	04261	\$1,096,987	\$906,802	\$190,185	\$111,134	58.43%	\$25,180	13.24%	\$0	0.00%	\$37,540	19.74%	\$62,720	32.98%	***
Stockton Area Promotional Group	Stockton	00909	\$475,548	\$372,609	\$102,939	\$60,815	59.08%	\$35,596	34.58%	\$0	0.00%	\$10,687	10.38%	\$46,283	44.96%	***
Sturgeon Lake Lions Club	Sturgeon Lake	01888	\$469,697	\$380,373	\$89,324	\$45,847	51.33%	\$31,721	35.51%	\$0	0.00%	\$9,631	10.78%	\$41,352	46.29%	***
Swanville Dollars for Scholars	Swanville	31494	\$174,438	\$139,221	\$35,218	\$29,404	83.49%	\$4,200	11.93%	\$0	0.00%	\$3,336	9.47%	\$7,536	21.40%	**
Swanville Lions Club	Swanville	02126	\$745,852	\$575,464	\$170,388	\$73,549	43.17%	\$65,830	38.64%	\$0	0.00%	\$27,657	16.23%	\$93,487	54.87%	***
Tamarack Sno Flyers Inc	Tamarack	07093	\$1,332,623	\$1,136,056	\$196,567	\$103,348	52.58%	\$86,637	44.07%	\$0	0.00%	\$31,335	15.94%	\$117,972	60.02%	***
Tapemark Charity Pro-Am Golf Tourn	West St. Paul	04888	\$3,034,659	\$2,212,295	\$822,364	\$600,429	73.01%	\$124,986	15.20%	\$0	0.00%	\$99,411	12.09%	\$224,397	27.29%	**
Tartan Area Youth Hockey Assoc	Oakdale	03397	\$5,765,163	\$4,897,111	\$868,052	\$345,951	39.85%	\$180,000	20.74%	\$0	0.00%	\$300,367	34.60%	\$480,367	55.34%	***
Ted Williams Museum & Hitters Hall of	Hernando, FL	93396	\$574,658	\$121,804	\$452,855	\$132,528	29.27%	\$144,968	32.01%	\$0	0.00%	\$47,303	10.45%	\$192,271	42.46%	***
The Church of St. Lawrence of Duelm	Foley	01080	\$387,662	\$291,609	\$96,053	\$38,595	40.18%	\$43,890	45.69%	\$0	0.00%	\$9,979	10.39%	\$53,869	56.08%	***
The Crossing Arts Alliance	Brainerd	33604	\$394,296	\$296,885	\$97,411	\$47,059	48.31%	\$41,000	42.09%	\$0	0.00%	\$10,803	11.09%	\$51,803	53.18%	***
The Lions Club of Staples, Minnesota	Staples	01785	\$1,055,083	\$922,174	\$132,909	\$69,142	52.02%	\$40,383	30.38%	\$0	0.00%	\$17,583	13.23%	\$57,966	43.61%	***
The Oakdale Athletic Assoc.	Oakdale	82019	\$2,496,666	\$2,024,349	\$472,316	\$295,192	62.50%	\$42,677	9.04%	\$0	0.00%	\$124,157	26.29%	\$166,834	35.32%	***
The Twin Cities Wrestling Club, Inc	Minneapolis	30866	\$656,473	\$527,519	\$128,954	\$97,078	75.28%	\$21,000	16.28%	\$0	0.00%	\$19,043	14.77%	\$40,043	31.05%	***
Thief River Falls Amateur Hockey Ass	Thief River Falls	02008	\$3,713,844	\$3,140,492	\$573,352	\$215,671	37.62%	\$199,203	34.74%	\$0	0.00%	\$163,023	28.43%	\$362,226	63.18%	***
TMB Sports Club	Milroy	92328	\$82,356	\$68,457	\$13,899	\$6,302	45.34%	\$3,215	23.13%	\$0	0.00%	\$2,083	14.99%	\$5,298	38.12%	***
Todd Area Trail Assoc	Browerville	05048	\$620,281	\$509,256	\$111,025	\$77,915	70.18%	\$19,990	18.00%	\$1,500	1.35%	\$13,003	11.71%	\$34,493	31.07%	***
Tower Firemens Relief Assoc	Tower	02771	\$507,568	\$422,975	\$84,593	\$56,311	66.57%	\$17,990	21.27%	\$0	0.00%	\$9,019	10.66%	\$27,009	31.93%	***
Tri-Lakes Sportsmen's Club	Lonsdale	02251	\$1,460,635	\$1,209,497	\$251,138	\$140,973	56.13%	\$52,992	21.10%	\$0	0.00%	\$58,990	23.49%	\$111,982	44.59%	***
Truman Baseball/Softball Assoc. Inc	Truman	05716	\$363,449	\$312,408	\$51,041	\$32,599	63.87%	\$20,611	40.38%	\$0	0.00%	\$5,007	9.81%	\$25,618	50.19%	***
Turn In Poachers Ottertail Chapter	Detroit Lakes	05574	\$4,213,183	\$3,473,769	\$739,414	\$410,058	55.46%	\$73,649	9.96%	\$23,675	3.20%	\$200,738	27.15%	\$298,062	40.31%	***
Two Harbors Youth Hockey Assoc.	Two Harbors	05594	\$915,337	\$797,644	\$117,693	\$86,929	73.86%	\$20,637	17.54%	\$0	0.00%	\$14,948	12.70%	\$35,585	30.24%	***
Ulen Fire Dept Relief Assoc	Ulen	02676	\$303,378	\$257,589	\$45,789	\$26,562	58.01%	\$6,000	13.10%	\$0	0.00%	\$5,351	11.69%	\$11,351	24.79%	**
Underwood Lions Club	Underwood	04646	\$623,704	\$508,233	\$115,471	\$55,945	48.45%	\$48,472	41.98%	\$0	0.00%	\$12,725	11.02%	\$61,197	53.00%	***
Union Center Inc	Albert Lea	00423	\$418,491	\$334,356	\$84,135	\$49,180	58.45%	\$15,512	18.44%	\$12,086	14.36%	\$9,710	11.54%	\$37,308	44.34%	***
Upper Red Lake Area Assoc	Waskish	02724	\$652,945	\$524,043	\$128,902	\$67,406	52.29%	\$50,150	38.91%	\$1,500	1.16%	\$17,706	13.74%	\$69,356	53.81%	****
Upsala Lions Club	Upsala	01811	\$517,114	\$430,644	\$86,470	\$39,829	46.06%	\$33,299	38.51%	\$0	0.00%	\$9,198	10.64%	\$42,497	49.15%	***
Urbank Lions Club	Clitherall	01639	\$643,522	\$529,565	\$113,957	\$48,278	42.37%	\$52,521	46.09%	\$0	0.00%	\$10,812	9.49%	\$63,333	55.58%	***

		License	Gross		Net	ALLOWABLE EX	PENSES			LAWFUL	PURPOS	SE EXPENDITU	JRES		į	
Organization Name	City	Number	Receipts	Prizes	Receipts	TOTAL	%	Charitable	%	Other	%	Taxes/Fees	%	TOTAL	%	STAR RATING
Vadnais Heights Firefighters Relief A	s Vadnais Heights	02440	\$5,885,391	\$5,140,714	\$744,677	\$346,065	46.47%	\$192,153	25.80%	\$0	0.00%	\$238,270	32.00%	\$430,423	57.80%	***
Vadnais Heights Lions Club	Vadnais Heights	00655	\$962,583	\$792,565	\$170,018	\$98,335	57.84%	\$42,759	25.15%	\$0	0.00%	\$28,711	16.89%	\$71,470	42.04%	***
Valley Crest Riders Snowmobile Clul	b Rushford	36149	\$391,024	\$302,503	\$88,521	\$40,445	45.69%	\$4,450	5.03%	\$27,917	31.54%	\$9,348	10.56%	\$41,715	47.12%	***
Verndale Lions Club	Verndale	01684	\$278,247	\$228,712	\$49,535	\$22,170	44.76%	\$31,097	62.78%	\$0	0.00%	\$5,465	11.03%	\$36,562	73.81%	XXXXX
Vernon Center Firemen's Relief Asso	Vernon Center	02006	\$107,570	\$87,757	\$19,813	\$7,942	40.08%	\$5,901	29.78%	\$0	0.00%	\$1,874	9.46%	\$7,775	39.24%	***
Veseli Area Lions Club	Wheatland Twp	92581	\$732,249	\$613,983	\$118,266	\$55,648	47.05%	\$30,665	25.93%	\$0	0.00%	\$13,758	11.63%	\$44,424	37.56%	***
Veterans Club Inc	Onamia	00374	\$588,800	\$482,520	\$106,280	\$60,211	56.65%	\$15,390	14.48%	\$24,654	23.20%	\$12,873	12.11%	\$52,918	49.79%	***
VFW Post 10796 Ham Lake	Ham Lake	05861	\$665,745	\$540,259	\$125,486	\$78,039	62.19%	\$0	0.00%	\$37,823	30.14%	\$13,128	10.46%	\$50,951	40.60%	***
VFW Post 1112 Little Falls	Little Falls	00124	\$462,355	\$354,764	\$107,591	\$58,279	54.17%	\$1,020	0.95%	\$31,339	29.13%	\$11,366	10.56%	\$43,725	40.64%	***
VFW Post 1140 Long Prairie	Long Prairie	00535	\$267,283	\$193,797	\$73,486	\$36,867	50.17%	\$4,175	5.68%	\$22,498	30.62%	\$6,707	9.13%	\$33,380	45.42%	***
VFW Post 1210 Hastings	Hastings	00149	\$309,513	\$249,207	\$60,306	\$26,468	43.89%	\$15,872	26.32%	\$2,752	4.56%	\$6,786	11.25%	\$25,410	42.14%	***
VFW Post 1215 Rochester	Rochester	00405	\$1,714,061	\$1,384,237	\$329,824	\$173,987	52.75%	\$31,088	9.43%	\$28,429	8.62%	\$86,814	26.32%	\$146,331	44.37%	***
VFW Post 1216 Austin	Austin	00167	\$610,479	\$499,419	\$111,060	\$68,160	61.37%	\$12,740	11.47%	\$17,096	15.39%	\$12,596	11.34%	\$42,433	38.21%	***
VFW Post 1223	Dilworth	00021	\$2,158,409	\$1,761,733	\$396,676	\$236,650	59.66%	\$42,511	10.72%	\$42,604	10.74%	\$80,710	20.35%	\$165,826	41.80%	***
VFW Post 1287 Winona	Winona	00156	\$1,276,465	\$1,070,517	\$205,948	\$121,427	58.96%	\$12,312	5.98%	\$30,201	14.66%	\$47,161	22.90%	\$89,674	43.54%	***
VFW Post 1296 Bloomington	Bloomington	00150	\$2,147,489	\$1,774,696	\$372,793	\$140,842	37.78%	\$15,998	4.29%	\$69,606	18.67%	\$106,999	28.70%	\$192,603	51.66%	XXXXX
VFW Post 1350 North St. Paul	North St. Paul	00016	\$962,416	\$797,149	\$165,267	\$112,465	68.05%	\$10,003	6.05%	\$40,152	24.30%	\$19,707	11.92%	\$69,862	42.27%	***
VFW Post 1403 Benson	Benson	00377	\$1,401,889	\$1,202,368	\$199,521	\$85,843	43.02%	\$43,868	21.99%	\$33,177	16.63%	\$46,353	23.23%	\$123,398	61.85%	XXXXX
VFW Post 141 Kenyon	Kenyon	00019	\$170,753	\$131,341	\$39,412	\$23,770	60.31%	\$1,634	4.15%	\$16,851	42.76%	\$4,730	12.00%	\$23,215	58.90%	XXXXX
VFW Post 1639 Willmar	Willmar	00061	\$1,494,109	\$1,261,571	\$232,538	\$86,237	37.09%	\$37,532	16.14%	\$41,996	18.06%	\$51,510	22.15%	\$131,037	56.35%	***
VFW Post 1642 Waseca	Waseca	00385	\$904,144	\$724,600	\$179,544	\$94,570	52.67%	\$13,162	7.33%	\$36,603	20.39%	\$25,060	13.96%	\$74,825	41.68%	***
VFW Post 1647 Brainerd	Brainerd	00475	\$1,394,277	\$1,147,571	\$246,706	\$103,064	41.78%	\$57,773	23.42%	\$20,745	8.41%	\$55,434	22.47%	\$133,952	54.30%	XXXXX
VFW Post 1656 Madison	Madison	00477	\$112,136	\$85,073	\$27,063	\$13,353	49.34%	\$3,368	12.45%	\$9,576	35.38%	\$3,579	13.23%	\$16,524	61.06%	***
VFW Post 1676 Detroit Lakes	Detroit Lakes	80000	\$1,137,503	\$942,101	\$195,402	\$114,866	58.78%	\$3,899	2.00%	\$28,862	14.77%	\$28,028	14.34%	\$60,789	31.11%	***
VFW Post 1720 Grand Rapids	Grand Rapids	00356	\$849,174	\$687,536	\$161,639	\$95,149	58.87%	\$16,232	10.04%	\$13,497	8.35%	\$27,033	16.72%	\$56,762	35.12%	***
VFW Post 1757 Cook	Cook	00390	\$299,283	\$237,444	\$61,839	\$25,010	40.44%	\$16,375	26.48%	\$12,232	19.78%	\$6,943	11.23%	\$35,549	57.49%	***
VFW Post 1778 Wells	Wells	00043	\$320,492	\$253,387	\$67,105	\$42,068	62.69%	\$1,631	2.43%	\$13,658	20.35%	\$9,191	13.70%	\$24,480	36.48%	***
VFW Post 1782 White Bear Lake	White Bear Lake	00394	\$2,582,302	\$2,193,293	\$389,009	\$169,690	43.62%	\$55,788	14.34%	\$52,719	13.55%	\$121,809	31.31%	\$230,316	59.21%	***
VFW Post 1783 Young America	Norwood Young A	00711	\$1,078,046	\$923,407	\$154,639	\$70,566	45.63%	\$57,608	37.25%	\$0	0.00%	\$24,531	15.86%	\$82,138	53.12%	***
VFW Post 1791 Chaska	Chaska	00319	\$2,249,413	\$1,940,458	\$308,955	\$180,686	58.48%	\$7,606	2.46%	\$34,615	11.20%	\$83,340	26.97%	\$125,561	40.64%	***
VFW Post 1816 Garrison	Garrison	00205	\$1,299,065	\$1,084,776	\$214,289	\$118,183	55.15%	\$23,143	10.80%	\$28,462	13.28%	\$35,967	16.78%	\$87,572	40.87%	***
VFW Post 1825 Belgrade	Belgrade	00887	\$150,772	\$116,072	\$34,700	\$10,956	31.57%	\$2,000	5.76%	\$18,462	53.20%	\$4,255	12.26%	\$24,717	71.23%	
VFW Post 1902 Crookston	Crookston	00057	\$1,462,093	\$1,254,488	\$207,605	\$119,332	57.48%	\$11,639	5.61%	\$18,550	8.94%	\$45,913	22.12%	\$76,102	36.66%	***
VFW Post 1914 St. James	St. James	00532	\$412,733	\$320,320	\$92,413	\$40,929	44.29%	\$17,669	19.12%	\$17,676	19.13%	\$10,851	11.74%	\$46,197	49.99%	***

		License	Gross		Net	ALLOWABLE EX	(PENSES			LAWFUL	PURPOS	SE EXPENDITU	JRES			
Organization Name	City	Number	Receipts	Prizes	Receipts	TOTAL	%	Charitable	%	Other	%	Taxes/Fees	%	TOTAL	%	STAR RATING
VFW Post 230 Columbia Heights	Columbia Heights	00012	\$1,207,789	\$966,578	\$241,212	\$166,587	69.06%	\$14,583	6.05%	\$2,350	0.97%	\$53,389	22.13%	\$70,322	29.15%	**
VFW Post 246 Minneapolis	Minneapolis	00151	\$774,569	\$636,801	\$137,768	\$74,981	54.43%	\$18,043	13.10%	\$7,984	5.80%	\$27,635	20.06%	\$53,662	38.95%	***
VFW Post 2553 Redwood Falls	Redwood Falls	00024	\$231,868	\$188,128	\$43,740	\$21,547	49.26%	\$13,183	30.14%	\$16,135	36.89%	\$5,291	12.10%	\$34,609	79.12%	***
VFW Post 2735 Isanti	Isanti	00291	\$1,512,419	\$1,315,973	\$196,446	\$93,282	47.48%	\$18,883	9.61%	\$47,568	24.21%	\$34,857	17.74%	\$101,308	51.57%	***
VFW Post 2747 Aux McGregor	McGregor	93098	\$64,225	\$52,329	\$11,896	\$5,014	42.15%	\$2,228	18.73%	\$420	3.53%	\$1,736	14.59%	\$4,384	36.85%	***
VFW Post 2793 Thief River Falls	Thief River Falls	00404	\$1,615,178	\$1,330,166	\$285,012	\$149,573	52.48%	\$23,058	8.09%	\$43,075	15.11%	\$56,806	19.93%	\$122,939	43.13%	***
VFW Post 2818 Litchfield	Litchfield	00165	\$812,495	\$642,728	\$169,767	\$57,475	33.86%	\$25,870	15.24%	\$54,226	31.94%	\$26,251	15.46%	\$106,347	62.64%	***
VFW Post 2948 International Falls	International Falls	00071	\$1,099,771	\$841,654	\$258,116	\$139,320	53.98%	\$17,090	6.62%	\$31,215	12.09%	\$55,257	21.41%	\$103,561	40.12%	***
VFW Post 295 South St. Paul	South St. Paul	00052	\$1,128,607	\$933,948	\$194,659	\$100,440	51.60%	\$37,425	19.23%	\$32,739	16.82%	\$27,992	14.38%	\$98,156	50.42%	***
VFW Post 2980 Ivanhoe	Ivanhoe	01633	\$106,916	\$84,928	\$21,988	\$11,820	53.76%	\$2,288	10.41%	\$4,102	18.66%	\$3,167	14.40%	\$9,557	43.46%	***
VFW Post 3289 New York Mills	New York Mills	00401	\$750,777	\$616,519	\$134,258	\$84,536	62.97%	\$18,255	13.60%	\$26,233	19.54%	\$14,390	10.72%	\$58,878	43.85%	***
VFW Post 363 Fridley	Fridley	00552	\$885,645	\$710,328	\$175,317	\$116,507	66.46%	\$4,620	2.64%	\$31,226	17.81%	\$24,846	14.17%	\$60,692	34.62%	***
VFW Post 3723 Owatonna	Owatonna	00379	\$714,439	\$585,202	\$129,237	\$69,073	53.45%	\$23,441	18.14%	\$17,958	13.90%	\$18,543	14.35%	\$59,942	46.38%	***
VFW Post 380 Montevideo	Montevideo	00408	\$732,672	\$626,436	\$106,236	\$60,282	56.74%	\$16,355	15.40%	\$16,563	15.59%	\$14,487	13.64%	\$47,405	44.62%	***
VFW Post 3817 East Grand Forks	East Grand Forks	00523	\$3,374,404	\$2,813,811	\$560,593	\$243,699	43.47%	\$48,334	8.62%	\$52,549	9.37%	\$161,214	28.76%	\$262,097	46.75%	***
VFW Post 3828 Kennedy	Kennedy	00956	\$225,336	\$190,856	\$34,480	\$19,153	55.55%	\$4,250	12.33%	\$2,084	6.04%	\$4,286	12.43%	\$10,620	30.80%	***
VFW Post 3839 Jenkins	Pequot Lakes	02259	\$686,972	\$521,784	\$165,189	\$105,010	63.57%	\$8,822	5.34%	\$25,297	15.31%	\$19,453	11.78%	\$53,573	32.43%	***
VFW Post 3915 Brooklyn Park	Brooklyn Park	00632	\$2,439,043	\$2,117,127	\$321,916	\$170,769	53.05%	\$18,320	5.69%	\$38,561	11.98%	\$85,702	26.62%	\$142,583	44.29%	***
VFW Post 3922 Wadena	Wadena	01724	\$865,113	\$687,938	\$177,175	\$105,439	59.51%	\$18,069	10.20%	\$31,456	17.75%	\$26,773	15.11%	\$76,298	43.06%	***
VFW Post 3964 Ortonville	Ortonville	03141	\$74,901	\$53,013	\$21,888	\$2,983	13.63%	\$4,300	19.65%	\$10,379	47.42%	\$2,247	10.27%	\$16,927	77.33%	***
VFW Post 3979 Cloquet	Cloquet	00422	\$659,534	\$565,922	\$93,612	\$47,223	50.45%	\$14,288	15.26%	\$21,801	23.29%	\$11,181	11.94%	\$47,270	50.50%	XXXXX
VFW Post 4046 Shakopee	Shakopee	00293	\$1,366,118	\$1,146,132	\$219,986	\$107,396	48.82%	\$2,100	0.95%	\$63,418	28.83%	\$47,826	21.74%	\$113,344	51.52%	***
VFW Post 4086 Wabasha	Wabasha	00369	\$620,832	\$500,555	\$120,277	\$71,020	59.05%	\$16,082	13.37%	\$17,838	14.83%	\$16,577	13.78%	\$50,497	41.98%	***
VFW Post 4114 Spring Valley	Spring Valley	00048	\$474,604	\$390,363	\$84,241	\$53,667	63.71%	\$6,768	8.03%	\$10,186	12.09%	\$14,231	16.89%	\$31,185	37.02%	***
VFW Post 4210 Forest Lake	Forest Lake	00272	\$1,240,273	\$960,362	\$279,911	\$133,120	47.56%	\$38,388	13.71%	\$65,963	23.57%	\$60,641	21.66%	\$164,992	58.94%	XXXXX
VFW Post 425 Hopkins	Hopkins	00185	\$3,454,413	\$2,961,893	\$492,520	\$199,060	40.42%	\$26,371	5.35%	\$70,161	14.25%	\$151,486	30.76%	\$248,018	50.36%	***
VFW Post 428 St. Cloud	St. Cloud	00813	\$430,612	\$329,492	\$101,120	\$20,904	20.67%	\$8,656	8.56%	\$53,543	52.95%	\$11,049	10.93%	\$73,248	72.44%	XXXXX
VFW Post 4393 Northfield	Northfield	00025	\$703,160	\$546,885	\$156,275	\$71,807	45.95%	\$38,660	24.74%	\$19,142	12.25%	\$21,153	13.54%	\$78,956	50.52%	***
VFW Post 4452 Cannon Falls	Cannon Falls	00020	\$249,354	\$188,077	\$61,277	\$22,266	36.34%	\$15,034	24.53%	\$6,292	10.27%	\$6,936	11.32%	\$28,262	46.12%	***
VFW Post 4582 Starbuck	Starbuck	00056	\$950,164	\$765,916	\$184,248	\$118,599	64.37%	\$22,989	12.48%	\$20,217	10.97%	\$26,281	14.26%	\$69,488	37.71%	***
VFW Post 4743 Lakefield	Lakefield	00059	\$69,799	\$54,944	\$14,855	\$6,359	42.81%	\$1,000	6.73%	\$2,563	17.25%	\$1,992	13.41%	\$5,555	37.39%	XXX
VFW Post 4847 East St. Cloud	St. Cloud	00454	\$999,721	\$791,928	\$207,793	\$106,435	51.22%	\$24,027	11.56%	\$58,002	27.91%	\$35,979	17.31%	\$118,008	56.79%	***
VFW Post 4930 Warroad	Warroad	05586	\$352,255	\$297,320	\$54,935	\$39,580	72.05%	\$10,804	19.67%	\$991	1.80%	\$6,046	11.01%	\$17,841	32.48%	***
VFW Post 494 Crystal	Crystal	00155	\$2,969,539	\$2,438,652	\$530,887	\$256,495	48.31%	\$49,467	9.32%	\$71,902	13.54%	\$147,564	27.80%	\$268,932	50.66%	A A A A

		License	Gross		Net	ALLOWABLE EX	PENSES			LAWFUL	PURPOS	E EXPENDITU	JRES			
Organization Name	City	Number	Receipts	Prizes	Receipts	TOTAL	%	Charitable	%	Other	%	Taxes/Fees	%	TOTAL	%	STAR RATING
VFW Post 4955 Appleton	Appleton	00098	\$386,715	\$323,160	\$63,555	\$35,636	56.07%	\$13,595	21.39%	\$24,671	38.82%	\$7,492	11.79%	\$45,757	72.00%	****
VFW Post 5102 Glencoe	Glencoe	00161	\$363,275	\$286,486	\$76,789	\$37,614	48.98%	\$10,945	14.25%	\$17,115	22.29%	\$8,735	11.38%	\$36,795	47.92%	***
VFW Post 5247 Dawson	Dawson	00973	\$95,991	\$68,352	\$27,639	\$18,340	66.36%	\$900	3.26%	\$5,335	19.30%	\$3,183	11.52%	\$9,418	34.07%	***
VFW Post 5252 Pelican Rapids	Pelican Rapids	02132	\$2,268,088	\$1,909,321	\$358,767	\$186,192	51.90%	\$22,479	6.27%	\$37,470	10.44%	\$90,837	25.32%	\$150,786	42.03%	***
VFW Post 5460 Watkins	Watkins	03052	\$394,400	\$312,988	\$81,412	\$43,868	53.88%	\$23,241	28.55%	\$2,024	2.49%	\$8,408	10.33%	\$33,672	41.36%	***
VFW Post 5462 Waconia	Waconia	00411	\$466,072	\$362,978	\$103,094	\$44,560	43.22%	\$17,230	16.71%	\$46,685	45.28%	\$11,033	10.70%	\$74,948	72.70%	***
VFW Post 5518 Elk River	Elk River	01667	\$1,625,533	\$1,375,936	\$249,597	\$130,285	52.20%	\$40,980	16.42%	\$9,169	3.67%	\$65,660	26.31%	\$115,809	46.40%	***
VFW Post 5555 Richfield	Richfield	00073	\$1,846,728	\$1,421,950	\$424,779	\$229,772	54.09%	\$22,318	5.25%	\$58,481	13.77%	\$110,522	26.02%	\$191,321	45.04%	***
VFW Post 5727 Zumbrota	Zumbrota	00018	\$369,432	\$283,835	\$85,597	\$40,238	47.01%	\$8,610	10.06%	\$31,163	36.41%	\$10,207	11.93%	\$49,980	58.39%	***
VFW Post 6031 Arlington	Arlington	00544	\$396,980	\$313,018	\$83,962	\$34,652	41.27%	\$38,647	46.03%	\$0	0.00%	\$8,487	10.11%	\$47,134	56.14%	***
VFW Post 612 Fergus Falls	Fergus Falls	00162	\$1,982,197	\$1,611,271	\$370,926	\$200,744	54.12%	\$59,050	15.92%	\$35,421	9.55%	\$76,587	20.65%	\$171,058	46.12%	***
VFW Post 6206 Menahga	Menahga	00132	\$612,859	\$494,542	\$118,317	\$53,619	45.32%	\$16,125	13.63%	\$14,506	12.26%	\$12,976	10.97%	\$43,607	36.86%	***
VFW Post 6208 Prior Lake	Prior Lake	00295	\$516,583	\$386,384	\$130,199	\$46,712	35.88%	\$19,672	15.11%	\$52,232	40.12%	\$13,462	10.34%	\$85,367	65.57%	***
VFW Post 6316 Blaine	Blaine	01298	\$2,224,040	\$1,842,837	\$381,203	\$147,398	38.67%	\$4,917	1.29%	\$77,201	20.25%	\$121,264	31.81%	\$203,382	53.35%	****
VFW Post 6587 Spring Lake Park	Spring Lake Park	00027	\$815,998	\$669,183	\$146,815	\$89,010	60.63%	\$2,642	1.80%	\$32,624	22.22%	\$22,433	15.28%	\$57,699	39.30%	***
VFW Post 6690 Mendota	Mendota	00629	\$1,438,794	\$1,238,021	\$200,773	\$109,184	54.38%	\$7,270	3.62%	\$26,966	13.43%	\$52,350	26.07%	\$86,586	43.13%	***
VFW Post 6992 Sauk Rapids	Sauk Rapids	00424	\$514,579	\$378,499	\$136,080	\$53,756	39.50%	\$39,135	28.76%	\$28,985	21.30%	\$14,027	10.31%	\$82,147	60.37%	***
VFW Post 7050 Melrose	Melrose	00297	\$223,550	\$184,141	\$39,409	\$19,227	48.79%	\$16,414	41.65%	\$0	0.00%	\$3,919	9.94%	\$20,333	51.59%	***
VFW Post 7051 Golden Valley	Golden Valley	00159	\$2,626,987	\$2,202,471	\$424,516	\$177,753	41.87%	\$31,073	7.32%	\$91,609	21.58%	\$121,044	28.51%	\$243,726	57.41%	***
VFW Post 723 Baudette	Baudette	00482	\$541,113	\$465,976	\$75,137	\$20,744	27.61%	\$6,762	9.00%	\$18,563	24.70%	\$9,165	12.20%	\$34,489	45.90%	***
VFW Post 7266 New Auburn	New Auburn	00521	\$150,949	\$112,932	\$38,017	\$28,042	73.76%	\$12,294	32.34%	\$2,463	6.48%	\$3,446	9.07%	\$18,203	47.88%	***
VFW Post 742	Marshall	01204	\$500,115	\$408,353	\$91,762	\$65,150	71.00%	\$25,467	27.75%	\$300	0.33%	\$8,741	9.53%	\$34,508	37.61%	***
VFW Post 7555 Roseville	Roseville	00017	\$1,424,103	\$1,186,230	\$237,873	\$117,753	49.50%	\$8,766	3.69%	\$59,146	24.86%	\$63,328	26.62%	\$131,240	55.17%	***
VFW Post 7662 Farmington	Farmington	00053	\$368,176	\$295,796	\$72,380	\$36,780	50.82%	\$9,218	12.74%	\$17,411	24.05%	\$7,482	10.34%	\$34,111	47.13%	***
VFW Post 7902 Osakis	Osakis	00375	\$1,925,905	\$1,645,197	\$280,708	\$170,704	60.81%	\$27,949	9.96%	\$38,032	13.55%	\$48,142	17.15%	\$114,123	40.66%	***
VFW Post 8144 Hoyt Lakes	Hoyt Lakes	00388	\$131,479	\$118,431	\$13,048	\$9,237	70.79%	\$1,758	13.47%	\$1,766	13.53%	\$2,208	16.93%	\$5,732	43.93%	***
VFW Post 8508 Akeley	Akeley	01308	\$426,425	\$344,928	\$81,497	\$55,552	68.16%	\$5,597	6.87%	\$22,577	27.70%	\$9,128	11.20%	\$37,302	45.77%	***
VFW Post 8663 Roseau	Roseau	00014	\$531,933	\$425,963	\$105,970	\$69,389	65.48%	\$31,350	29.58%	\$13,618	12.85%	\$10,899	10.29%	\$55,867	52.72%	***
VFW Post 8729 Lake City	Lake City	00204	\$543,577	\$441,940	\$101,637	\$31,919	31.40%	\$5,548	5.46%	\$43,551	42.85%	\$10,650	10.48%	\$59,748	58.79%	***
VFW Post 8731 Monticello	Monticello	00357	\$3,932,801	\$3,376,686	\$556,115	\$227,246	40.86%	\$64,850	11.66%	\$58,277	10.48%	\$165,326	29.73%	\$288,453	51.87%	
VFW Post 8752 Cottage Grove	Cottage Grove	00158	\$1,052,778	\$903,014	\$149,764	\$77,294	51.61%	\$12,908	8.62%	\$30,889	20.63%	\$21,394	14.29%	\$65,191	43.53%	***
VFW Post 906 Hutchinson	Hutchinson	00125	\$1,456,141	\$1,190,860	\$265,281	\$135,426	51.05%	\$16,687	6.29%	\$50,975	19.22%	\$49,419	18.63%	\$117,080	44.13%	***
VFW Post 9073 Randall	Randall	00166	\$176,207	\$142,434	\$33,773	\$18,233	53.99%	\$4,228	12.52%	\$13,328	39.46%	\$4,674	13.84%	\$22,231	65.82%	****
VFW Post 936 Alexandria	Alexandria	00042	\$2,225,673	\$1,904,363	\$321,310	\$144,236	44.89%	\$55,204	17.18%	\$39,996	12.45%	\$77,137	24.01%	\$172,337	53.64%	****

		License	Gross		Net	ALLOWABLE EX	PENSES			LAWFUL	PURPOS	SE EXPENDITU	JRES		i	
Organization Name	City	Number	Receipts	Prizes	Receipts	TOTAL	%	Charitable	%	Other	%	Taxes/Fees	%	TOTAL	%	STAR RATING
VFW Post 9433 Rosemount	Rosemount	00187	\$884,438	\$738,367	\$146,071	\$80,829	55.34%	\$17,087	11.70%	\$22,275	15.25%	\$22,026	15.08%	\$61,387	42.03%	***
VFW Post 9625 Coon Rapids	Coon Rapids	00009	\$1,366,236	\$1,147,827	\$218,409	\$101,561	46.50%	\$14,747	6.75%	\$37,915	17.36%	\$43,094	19.73%	\$95,756	43.84%	***
VFW Post 9641 Littlefork	Littlefork	00072	\$144,479	\$108,630	\$35,849	\$7,084	19.76%	\$12,270	34.23%	\$9,423	26.28%	\$4,501	12.55%	\$26,194	73.07%	XXXX
VFW Post 9713 Mankato	Mankato	00038	\$667,824	\$571,844	\$95,980	\$57,705	60.12%	\$5,269	5.49%	\$35,243	36.72%	\$15,092	15.72%	\$55,604	57.93%	***
Victoria Lions Club	Victoria	04246	\$1,156,366	\$949,779	\$206,587	\$88,097	42.64%	\$13,604	6.59%	\$0	0.00%	\$72,455	35.07%	\$86,059	41.66%	***
Vietnam Veterans of America Chapte	r South St. Paul	05497	\$423,616	\$347,318	\$76,298	\$44,600	58.46%	\$22,577	29.59%	\$0	0.00%	\$7,850	10.29%	\$30,427	39.88%	***
Village of Franklin Firemen's Relief	Franklin	04852	\$99,394	\$80,716	\$18,678	\$11,472	61.42%	\$3,750	20.08%	\$0	0.00%	\$2,376	12.72%	\$6,126	32.80%	***
Villard Fire Dept Relief Assoc	Villard	02260	\$531,332	\$431,944	\$99,388	\$50,337	50.65%	\$36,450	36.67%	\$0	0.00%	\$11,296	11.37%	\$47,746	48.04%	***
Voyageur Trail Society	Crane Lake	04453	\$802,120	\$652,702	\$149,418	\$92,151	61.67%	\$40,000	26.77%	\$0	0.00%	\$22,566	15.10%	\$62,566	41.87%	***
Wabasha Fire Relief	Wabasha	04243	\$86,131	\$66,700	\$19,431	\$10,082	51.89%	\$12,106	62.30%	\$0	0.00%	\$2,482	12.77%	\$14,588	75.08%	***
Wabasso Lions Club	Wabasso	02013	\$81,657	\$56,190	\$25,467	\$13,257	52.06%	\$11,050	43.39%	\$0	0.00%	\$4,001	15.71%	\$15,051	59.10%	***
Waconia Fire Dept Relief Assoc	Waconia	02775	\$643,752	\$520,295	\$123,457	\$63,125	51.13%	\$36,587	29.64%	\$0	0.00%	\$15,826	12.82%	\$52,413	42.45%	***
Waldorf Firemen's Relief Assoc	Waldorf	02321	\$124,176	\$98,280	\$25,896	\$18,563	71.68%	\$6,500	25.10%	\$0	0.00%	\$3,155	12.18%	\$9,655	37.28%	***
Walnut Grove Area Loggers	Walnut Grove	36713	\$181,636	\$140,147	\$41,489	\$21,104	50.87%	\$8,587	20.70%	\$0	0.00%	\$3,846	9.27%	\$12,433	29.97%	**
Wanamingo Firefighters Relief Assoc	Wanamingo	05278	\$229,996	\$157,200	\$72,796	\$21,977	30.19%	\$38,062	52.29%	\$0	0.00%	\$7,492	10.29%	\$45,554	62.58%	***
Warren Pony Sports Booster Club	Warren	02599	\$1,392,574	\$1,182,369	\$210,205	\$94,028	44.73%	\$70,000	33.30%	\$750	0.36%	\$44,746	21.29%	\$115,496	54.94%	***
Warrior Club Inc.	Winona	03711	\$485,787	\$410,777	\$75,010	\$38,185	50.91%	\$28,387	37.84%	\$0	0.00%	\$8,437	11.25%	\$36,824	49.09%	***
Warrior Coaches Assoc. Inc	Warroad	33372	\$92,932	\$74,248	\$18,684	\$10,643	56.96%	\$4,000	21.41%	\$0	0.00%	\$2,374	12.71%	\$6,374	34.12%	***
Warroad Area Community Center	Warroad	02889	\$260,121	\$213,275	\$46,846	\$19,957	42.60%	\$12,700	27.11%	\$0	0.00%	\$5,224	11.15%	\$17,924	38.26%	***
Waseca Hockey Assoc.	Waseca	02258	\$2,046,714	\$1,628,998	\$417,716	\$208,253	49.86%	\$89,245	21.36%	\$0	0.00%	\$106,405	25.47%	\$195,650	46.84%	***
Waseca Sleigh And Cutter Festival A	s Waseca	33569	\$451,485	\$351,665	\$99,820	\$59,307	59.41%	\$18,750	18.78%	\$0	0.00%	\$11,120	11.14%	\$29,870	29.92%	**
Washburn Amateur Hockey Assoc	Minneapolis	02994	\$2,787,238	\$2,203,051	\$584,187	\$359,761	61.58%	\$33,195	5.68%	\$0	0.00%	\$194,217	33.25%	\$227,412	38.93%	***
Waterford Warriors Snowmobile Club	Northfield	04987	\$773,595	\$649,655	\$123,940	\$70,412	56.81%	\$27,317	22.04%	\$0	0.00%	\$19,194	15.49%	\$46,511	37.53%	***
Watertown Lions Club	Watertown	01473	\$723,431	\$608,272	\$115,159	\$58,934	51.18%	\$41,480	36.02%	\$0	0.00%	\$13,768	11.96%	\$55,248	47.98%	***
Waterville Lions Club	Waterville	02108	\$1,075,639	\$832,751	\$242,888	\$127,129	52.34%	\$64,234	26.45%	\$0	0.00%	\$47,458	19.54%	\$111,692	45.98%	***
Watkins Baseball Club	Watkins	47010	\$106,681	\$74,839	\$31,842	\$10,534	33.08%	\$0	0.00%	\$6,992	21.96%	\$5,112	16.06%	\$12,104	38.01%	***
Watkins Lions Club	Watkins	01608	\$485,439	\$407,028	\$78,411	\$37,142	47.37%	\$28,619	36.50%	\$0	0.00%	\$8,723	11.13%	\$37,342	47.62%	***
Waverly Lions Club	Waverly	02508	\$495,514	\$400,872	\$94,642	\$45,318	47.88%	\$46,929	49.59%	\$0	0.00%	\$8,939	9.45%	\$55,868	59.03%	***
Wayzata Lions Club	Wayzata	02789	\$2,337,307	\$2,036,850	\$300,457	\$165,949	55.23%	\$56,000	18.64%	\$0	0.00%	\$77,627	25.84%	\$133,627	44.47%	***
Webster Sports & Rec. Assoc.	Webster	01797	\$46,812	\$36,045	\$10,767	\$7,429	69.00%	\$5,750	53.40%	\$0	0.00%	\$997	9.26%	\$6,747	62.66%	***
Wells Creek Riders Snowmobile Club	Lake City	05333	\$127,506	\$94,040	\$33,466	\$16,365	48.90%	\$7,037	21.03%	\$0	0.00%	\$4,585	13.70%	\$11,622	34.73%	***
West Concord Historical Society	West Concord	05622	\$103,872	\$82,350	\$21,522		44.57%	\$8,000	37.17%	\$0	0.00%	\$2,643	12.28%	\$10,643	49.45%	***
West Metro Fire Rescue District Firef	i Crystal	03272	\$3,588,118	\$2,895,727	\$692,392		52.42%	\$129,300	18.67%	\$0	0.00%	\$196,930	28.44%	\$326,230	47.12%	***
West St. Paul Commercial Club	West St. Paul	01042	\$1,777,433	\$1,468,493	\$308,940		61.12%	\$36,905	11.95%	\$0	0.00%	\$86,958	28.15%	\$123,863	40.09%	***

FY2015 Organization Annual Report Summary

by Organization Name

		License	Gross		Net	ALLOWABLE EX	(PENSES	LAWFUL PURPOSE EXPENDITURES								
Organization Name	City	Number	Receipts	Prizes	Receipts	TOTAL	%	Charitable	%	Other	%	Taxes/Fees	%	TOTAL	%	STAR RATING
Westbrook Fire Relief Assoc	Westbrook	03444	\$388,226	\$336,039	\$52,187	\$29,230	56.01%	\$13,530	25.93%	\$0	0.00%	\$5,981	11.46%	\$19,511	37.39%	***
White Bear Avenue Business Assoc.	North St. Paul	04785	\$1,232,030	\$1,044,800	\$187,230	\$122,871	65.63%	\$29,857	15.95%	\$0	0.00%	\$37,100	19.82%	\$66,957	35.76%	***
White Bear Lake Area Hockey Assoc	White Bear Lake	03111	\$8,085,218	\$6,782,219	\$1,302,999	\$620,703	47.64%	\$101,958	7.82%	\$0	0.00%	\$447,364	34.33%	\$549,322	42.16%	***
White Bear Lake Basketball Assoc	White Bear Lake	04934	\$207,366	\$154,229	\$53,137	\$34,195	64.35%	\$12,000	22.58%	\$0	0.00%	\$6,641	12.50%	\$18,641	35.08%	***
White Bear Lake Lions Club	White Bear Lake	02378	\$3,684,274	\$3,117,938	\$566,336	\$284,427	50.22%	\$115,061	20.32%	\$0	0.00%	\$181,030	31.97%	\$296,091	52.28%	***
Whitewater Trailblazers Snowmobile (St. Charles	05041	\$154,747	\$118,794	\$35,952	\$21,830	60.72%	\$3,898	10.84%	\$0	0.00%	\$3,176	8.83%	\$7,074	19.68%	*
Wildlife Habitat Conservation Society	Hutchinson	03534	\$1,001,101	\$867,658	\$133,443	\$83,990	62.94%	\$27,916	20.92%	\$0	0.00%	\$18,733	14.04%	\$46,649	34.96%	***
Wildwood Lions Club	White Bear Lake	36196	\$1,868,011	\$1,490,230	\$377,781	\$187,002	49.50%	\$102,319	27.08%	\$0	0.00%	\$99,263	26.28%	\$201,582	53.36%	***
Willow River Commercial Club	Willow River	02353	\$263,458	\$222,537	\$40,921	\$22,991	56.18%	\$12,628	30.86%	\$0	0.00%	\$4,543	11.10%	\$17,171	41.96%	***
Winsted Vol. Fire Dept Relief Assoc	Winsted	03088	\$942,867	\$784,210	\$158,658	\$89,834	56.62%	\$41,209	25.97%	\$0	0.00%	\$24,064	15.17%	\$65,273	41.14%	***
Winthrop Honor Guard	Winthrop	36034	\$292,927	\$226,836	\$66,091	\$35,595	53.86%	\$17,698	26.78%	\$0	0.00%	\$7,210	10.91%	\$24,908	37.69%	***
Wolf Lake Lions Club	Wolf Lake	01807	\$753,121	\$619,444	\$133,677	\$79,948	59.81%	\$26,405	19.75%	\$0	0.00%	\$15,987	11.96%	\$42,392	31.71%	***
Wolf Lake Wolf Pack Baseball Inc	Menahga	02516	\$1,493,860	\$1,213,226	\$280,634	\$165,468	58.96%	\$40,590	14.46%	\$0	0.00%	\$72,319	25.77%	\$112,909	40.23%	***
Wood City Riders Snowmobile Club	Cloquet	05353	\$688,282	\$556,588	\$131,694	\$56,818	43.14%	\$76,119	57.80%	\$0	0.00%	\$18,021	13.68%	\$94,140	71.48%	***
Woodbury Area Hockey Club	Woodbury	03029	\$1,332,074	\$1,084,862	\$247,212	\$129,101	52.22%	\$58,982	23.86%	\$0	0.00%	\$56,942	23.03%	\$115,924	46.89%	***
Woodbury Athletic Assoc	Woodbury	02274	\$3,142,871	\$2,630,579	\$512,292	\$224,894	43.90%	\$161,000	31.43%	\$0	0.00%	\$149,954	29.27%	\$310,954	60.70%	XXXXX
Worthington Hockey Assoc	Reading	03054	\$249,601	\$169,571	\$80,030	\$21,330	26.65%	\$38,788	48.47%	\$0	0.00%	\$8,076	10.09%	\$46,864	58.56%	***
Worthington Optimist Club	Worthington	02207	\$451,442	\$368,691	\$82,751	\$50,049	60.48%	\$29,141	35.22%	\$800	0.97%	\$9,574	11.57%	\$39,515	47.75%	***
Zimmerman Fire Department Relief A	Zimmerman	02221	\$6,379,439	\$5,398,731	\$980,708	\$468,660	47.79%	\$188,189	19.19%	\$85	0.01%	\$309,611	31.57%	\$497,885	50.77%	***
Zumbro Falls Fire Dept Relief Assoc	Zumbro Falls	02850	\$361,412	\$288,931	\$72,482	\$35,891	49.52%	\$26,011	35.89%	\$0	0.00%	\$7,607	10.50%	\$33,618	46.38%	***
TOTALS		\$1,339,505,260	\$1,112,709,644	\$226,795,615	\$113,968,664	50.25%	\$45,626,990	20.12%	\$10,113,586	4.46%	\$53,301,706	23.50%	\$109,042,281	48.08%	***	