FINANCE DEPT Agency Profile

Agency Purpose

innesota statutes provide the Department of Finance with responsibility for "managing the financial affairs of the state." Given this charge, the mission of the department is twofold: to ensure the integrity of state fiscal resources, and to support and challenge state decision-makers to constantly increase the value per dollar of services provided to Minnesotans.

The following objectives span all department activities:

- ensure the integrity of the state's financial resources;
- provide statewide governmental financial management leadership;
- accurately present the state's financial condition;
- facilitate informed decision making; and
- improve accountability and promote the prudent use of state resources.

Core Functions

The Department of Finance provides central statewide direction to financial management processes. This direction ensures adherence to standards, continuity, legal compliance, and financial integrity. Core functions support

At A Glance

Annual Business Processes:

- Provides accounting and budget management for the state's \$51 billion two-year budget including the \$30.5 billion General Fund
- Provides financial direction and control to 130 state agencies
- ◆ Pays 50,000 employees bi-weekly
- Manages 133 separate state fund classes through 5,100 separate accounts
- Conducts 4.5 million expenditure transactions
- Processes 1.3 million cash deposits
- ♦ Issues 1.3 million payments
- ♦ Processes 330,000 purchase orders
- Conducts two bond sales annually, with about \$3.7 billion in outstanding general obligation debt
- Manages financial transactions totaling \$344 billion including investment and reinvestment activity

the policy making process and the financial management of state government. Core functions are:

- managing state financial processes and systems:
- providing historical and projected financial and program information; and
- providing financial analysis.

The results of these core functions are:

- financial and analytical information that is consistent, accurate, reliable, and useful;
- financial business processes that are cost effective and flexible;
- financial and program information that are accessible to managers and the public; and
- state employees that are trained and informed in state financial business practices.

Operations

State employees, vendors, individuals, financial institutions, school districts, and local governments receive payments through the accounting, payroll, procurement, and human resources business processes and systems managed for daily operations. The department also manages systems and processes for the biennial budget, capital budget, fiscal notes, annual spending plans, and performance reporting.

Economic Analysis prepares the financial forecasts that identify projected state revenues and expenditures based on current law for the current biennium and future biennia.

Budget Services coordinates the production of the governor's operating and capital budgets and assists legislative committees in their deliberations. It also prepares reports, coordinates fiscal notes, and advises agencies.

Accounting Services helps agencies manage their financial activities, administers the accounting and payroll systems, and reports on the state's financial condition.

Treasury performs a variety of daily treasury and cash management functions, establishes banking services for state agencies, accesses the capital markets to provide financing for capital projects and equipment, and administers the state's tax exempt bonding allocation law.

FINANCE DEPT Agency Profile

Information Services provides technical support for the state's administrative information systems, which include the accounting and procurement system, the payroll and human resources system and the information access system. It also provides technical support for the budget information systems, treasury investment application and the agency's computer network and infrastructure.

Management Services provides human resources and administrative support for the department and includes the agency leadership and staff in the Commissioner's Office.

Budget

The department's FY 2008-09 biennial budget is approximately \$44 million. Department staff includes approximately 147 full-time as of July 2006.

Of the total budget for the biennium, 69% comes from General Fund dollars. Another 31% is collected from state agencies through statutory billing authority based on the volume of transactions generated in the accounting and payroll systems.

Contact

Department of Finance 400 Centennial Office Building 658 Cedar Street Saint Paul, Minnesota 55155

World Wide Web Home Page: http://www.finance.state.mn.us/

For information on how this agency measures whether it is meeting its statewide goals, please refer to http://www.departmentresults.state.mn.us/

	Dollars in Thousands					
	Curr	ent	Forecas	Biennium		
	FY2006	FY2007	FY2008	FY2009	2008-09	
Direct Appropriations by Fund						
General						
Current Appropriation	14,808	15,133	15,133	15,133	30,266	
Forecast Base	14,808	15,133	14,808	14,808	29,616	
Change		0	(325)	(325)	(650)	
% Biennial Change from 2006-07					-1.1%	
Expenditures by Fund				:		
Direct Appropriations						
General	14,546	17,016	14,808	14,808	29,616	
Statutory Appropriations	,.	,	,000	,000	_0,0.0	
General	207	207	0	0	0	
Misc Special Revenue	6,123	7,604	6,853	6,853	13,706	
Total	20,876	24,827	21,661	21,661	43,322	
Expenditures by Category						
Total Compensation	12,177	12,949	12,946	12,911	25,857	
Other Operating Expenses	8,699	11,878	8,922	8,957	17,879	
Transfers	0	0	(207)	(207)	(414)	
Total	20,876	24,827	21,661	21,661	43,322	
Expenditures by Program						
State-Financial Management	7,941	10,262	8,447	8,447	16,894	
Information & Mgmt Services	12,935	14,565	13,214	13,214	26,428	
Total	20,876	24,827	21,661	21,661	43,322	
Full-Time Equivalents (FTE)	146.3	159.7	147.9	147.9		

Program: STATE-FINANCIAL MANAGEMENT

Narrative

Program Description

The State Financial Management program provides the direct financial management services to support state operations. Operations include accounting, budget, economic analysis, financial reporting and analysis, payroll and treasury.

Population Served

The Statewide Financial Management program provides services to state agencies, the governor and executive branch management, the legislature and its staff, governmental and non-governmental organizations, financial institutions, the media, and the public.

Program at a Glance

- Prepares governor's operating and capital budgets.
- Produces two forecasts annually.
- ♦ Issues state general obligation debt.
- Provides direction and control of statewide accounting and payroll functions.
- Prepares Minnesota's financial statements and Federal Compliance Report.
- Performs cash management and investment activity.

State employees, vendors, individuals, financial institutions,

school districts, and local units of government receive payments through the statewide accounting, procurement, and payroll systems.

Services Provided

Accounting Services:

- sets statewide accounting and payroll policies and procedures;
- directs and maintains integrity of the accounting and payroll systems;
- provides training and assistance to agencies on the state's financial systems;
- works with agencies to ensure the findings of the Office of the Legislative Auditor's reports are adequately cleared in a timely manner;
- produces the state's Comprehensive Annual Financial Report (CAFR); and
- coordinates state agency Accounts Receivable.

Budget Services:

- manages the state budget process;
- prepares and submits the governor's operating and capital budgets;
- coordinates financial forecasts and agency expenditure forecasts;
- develops financial reports, analysis, and budget planning projections;
- provides oversight and monitoring of budget implementation to agencies; and
- provides financial information and analysis of state spending to the governor and legislature.

Economic Analysis:

 prepares Minnesota's economic outlook and forecasts major revenues (income, sales, motor vehicle sales, corporate income).

Treasury:

- manages the state's electronic government services internet financial applications;
- verifies agency deposits, warrants issued, electronic payments and collections, and state investments by the State Board of Investment;
- determines daily the state's cash position to maximize earnings on state cash;
- administers the state's tax exempt bonding allocation law;
- establishes all state depository bank accounts;
- manages actual sale of state general obligation bonds to finance capital projects; and
- manages the state's debt policies and provides debt capacity forecasting.

Historical Perspective

These functions have existed since the agency was created in 1973 to consolidate and modernize the financial management functions of state government. By statute, the commissioner is the state's controller, treasurer, and chief accounting and financial officer. The commissioner fulfills statutory responsibility for the state's accounting, payroll, financial reporting, budgeting, forecasting, and treasury functions through the State Financial Management program.

The program remained relatively unchanged until the mid 1990s when the major statewide administrative systems were replaced. At that time, staffing increased to manage the more complex systems. The operations of the State Treasurer were transferred to the commissioner of Finance on January 6, 2003.

This program is fully funded by a General Fund direct appropriation. Compensation costs represent 86% of program expenditures, supporting approximately 90 full-time in 2006. Increasing compensation costs are attributed to contract settlements and health insurance increases.

Key Measures

Respected organizations say that the state is fiscally well managed.

- ⇒ Continue to receive the Certificate of Achievement for Excellence in Financial Reporting from the Government Finance Officers Association. The department has received this award annually for the last 20 years.
- ⇒ Unqualified audit opinion from the Legislative Auditor for the past 21 years.
- ⇒ State bonds rated Aa1 by Moody's (the second highest possible) and AAA by Standard & Poor's and Fitch.
- ⇒ State financial management rated A- by *Governing Magazine* (February 2005).
- ⇒ State capital management rated B by *Governing Magazine* (February 2005).

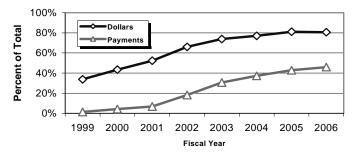
Sell state bonds at or below market index rates:

Oct.	June	Nov.	Aug.	Aug.	Nov.	Oct.	Aug.
<u>2001</u>	2002	2002	2003	2004	2004	<u>2005</u>	2006
4.29%	4.02%	4.19	3.88	4.08	3.54	3.83	4.23
4.24%	3.95%	4.25	3.89	3.90	3.40	3.74	4.21
0.05%	0.07%	(0.06)%	(0.01)%	0.18%	0.14%	0.09%	0.02%
	2001 4.29% 4.24%	2001 2002 4.29% 4.02% 4.24% 3.95%	2001 2002 2002 4.29% 4.02% 4.19 4.24% 3.95% 4.25	2001 2002 2002 2003 4.29% 4.02% 4.19 3.88 4.24% 3.95% 4.25 3.89	2001 2002 2002 2003 2004 4.29% 4.02% 4.19 3.88 4.08 4.24% 3.95% 4.25 3.89 3.90	2001 2002 2002 2003 2004 2004 4.29% 4.02% 4.19 3.88 4.08 3.54 4.24% 3.95% 4.25 3.89 3.90 3.40	2001 2002 2002 2003 2004 2004 2005 4.29% 4.02% 4.19 3.88 4.08 3.54 3.83 4.24% 3.95% 4.25 3.89 3.90 3.40 3.74

Target is the Index Rate.

Percent of vendor payments made electronically:

Vendor Electronic Payments



FY2007 target is 84%.

FINANCE DEPT

Program: STATE-FINANCIAL MANAGEMENT

Narrative

Contact

Department of Finance 400 Centennial Office Building 658 Cedar Street Saint Paul, Minnesota 55155

World Wide Web Home Page: http://www.finance.state.mn.us/

For additional information on how this agency measures whether it is meeting its statewide goals, please refer to http://www.departmentresults.state.mn.us/.

FINANCE DEPT

Program: STATE-FINANCIAL MANAGEMENT

Program Summary

	Dollars in Thousands				
	Cur	rent	Forecas	Biennium	
	FY2006	FY2007	FY2008	FY2009	2008-09
Direct Appropriations by Fund			<u>.</u>		
General					
Current Appropriation	8,447	8,772	8,772	8,772	17,544
Technical Adjustments					
One-time Appropriations			(325)	(325)	(650)
Forecast Base	8,447	8,772	8,447	8,447	16,894
Expenditures by Fund		Ī			
Direct Appropriations					
General	7,734	10,055	8,447	8,447	16,894
Statutory Appropriations	7,701	10,000	0,117	0,117	10,001
General	207	207	0	0	0
Total	7,941	10,262	8,447	8,447	16,894
Expenditures by Category					
Total Compensation	6,902	7,402	7,539	7,531	15,070
Other Operating Expenses	1,039	2,860	1,115	1,123	2,238
Transfers	0	0	(207)	(207)	(414)
Total	7,941	10,262	8,447	8,447	16,894
Expenditures by Activity				!	! !
State-Financial Management	7,941	10,262	8,447	8,447	16,894
Total	7,941	10,262	8,447	8,447	16,894
Full-Time Equivalents (FTE)	89.3	104.5	92.7	92.7	

Program: INFORMATION & MGMT SERVICES

Narrative

Program Description

The Information and Management Services program consists of the commissioner's office and administrative services, which provides technical staff responsible for the design, maintenance, and operation of the statewide administrative systems, statewide budget systems, treasury investment system, computer network, and web services. This program is also responsible for human resources, accounting, budget, and general support.

Population Served

The information management and analysis functions provide information to state agencies, the governor and executive branch management, the legislature and its staff, governmental and non-governmental organizations, the media, and the public.

Program at a Glance

- Provides services and support to over 6,000 Statewide Administrative Systems users at 130 state agencies.
- Manages the department's web site. An average of 450,000 pages are viewed per month.
- Provides a secure computer environment for Statewide Administrative Systems applications and the department's internal computer environment.
- Responsible for internal agency operations, including human resources, accounting, budget, and general support.

State employees, vendors, individuals, school districts, and local governments receive payments through the accounting, payroll, procurement, and human resources information systems.

Services Provided

- ⇒ Manages the computer software applications that provide the state's accounting and procurement functions (MAPS), human resources and payroll processes (SEMA4), statewide budget planning (BIS), and treasury investment functions.
- ⇒ Manages the state's information access (IA) data warehouse that provides access to detailed statewide accounting, procurement, payroll, and human resources data used by agencies for operations, analysis, and reporting.
- ⇒ Manages the Department of Finance's computer network, infrastructure, security, desktop computers, and web services.
- ⇒ Manages the internal accounting, payroll, human resources, clerical support services, and office management for the department.

Historical Perspective

The program has been and will continue to be engaged in keeping statewide systems secure and technologically current while providing ongoing improvements and additional electronic government services.

The Statewide Administrative Systems (MAPS, SEMA4, and IA Data Warehouse) were fully implemented in 1995. The systems support statewide processing of accounting, procurement, payroll and human resource transactions, and provide ad hoc reporting capability.

A MAPS upgrade completed in November 1998 moved MAPS to a Year 2000-compliant version of the software. Since then, additional functionality has been added for an Enterprise Management Reporting System (EMRS), Electronic Funds Transfer (EFT) and MAPS Vendor Payments web site. The system is in the declining stage of its life cycle and a formal requirements analysis project has begun to determine options for replacing it. This analysis will be completed by December 2006.

A SEMA4 technical upgrade project (version 7.5) was completed in March 2001. A second upgrade project (version 8.3) was completed in April 2003. This project upgraded the statewide SEMA4 HR and Payroll application to a web based version, reduced the amount of customizations made to the base product, added the benefits administration application and included an online Paycheck/Advice system and other employee self service functionality. The projects were completed on time and within budget and were funded in 1999 through a four-year legislative appropriation in the amount of \$6.839 million. In early 2006 a project began to move SEMA4 from a mainframe environment to a windows platform to reduce costs and ensure continued support from the vendor. The Office of Enterprise Technology (OET) will continue to provide IT services to support this system.

Program: INFORMATION & MGMT SERVICES

Narrative

The data warehouse is the state repository for current and historical data from MAPS and SEMA4, and it provides agencies with both ad hoc and operational reporting capabilities. Since 1995 use of the data warehouse has grown significantly to 1,260 users in 2006. Due to increased customer use and requests for additional data, the warehouse platform was upgraded in 1999 and 2003. The warehouse will continue to play a key role in delivery of information to its wide customer base.

The program also provides application development and support for the budget systems (Capital Budget, Biennial Budget, and Fiscal Note Tracking) and Treasury Investment application.

The department continues to focus on security of its computer network infrastructure protecting internal resources and statewide systems. In 2004, the Treasury systems were integrated into the secured network.

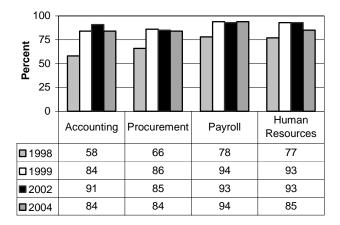
Program funding is 48% General Fund and 52% special revenue from statewide administrative systems billings. Compensation costs represent 85% of General Fund expenditures, supporting approximately 57 full-time.

Key Measures

⇒ Percentage of users "Satisfied" or "Very Satisfied" with the statewide administrative systems.

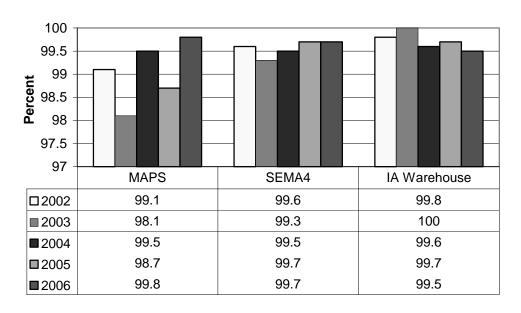
Targets are all 85%

Percentage of users "Satisfied" or "Very Satisfied" with the statewide administrative systems.



User Survey Note: To enable us to make comparisons to earlier surveys, we found it necessary to recalculate percentages by removing the uncertain/no change figures, as they were not an option in the 1999 survey.

Percentage of Scheduled Time That Systems are Available.



⇒ Percentage of scheduled time that systems are available target is 98.5%.

For more information: http://www.finance.state.mn.us/agencyapps/systemssurvey/results/.

For additional information on how this agency measures whether it is meeting its statewide goals, please refer to http://departmentresults.state.mn.us/

Contact

Department of Finance 400 Centennial Office Building 658 Cedar Street Saint Paul, Minnesota 55155

World Wide Web Home Page: http://www.finance.state.mn.us/

FINANCE DEPT

Program: INFORMATION & MGMT SERVICES

Program Summary

ent FY2007			Biennium 2008-09
6,361	6,361	6,361	12,722
6,361	6,361	6,361	12,722
Ī	Ī	:	1

Dollars in Thousands

	1 1 2000	1 1 2007	1 1 2000	1 1 2000	2000 03
Direct Appropriations by Fund					
General				•	
Current Appropriation	6,361	6,361	6,361	6,361	12,722
Forecast Base	6,361	6,361	6,361	6,361	12,722
Expenditures by Fund				i	
Direct Appropriations					
General	6,812	6,961	6,361	6,361	12,722
Statutory Appropriations					
Misc Special Revenue	6,123	7,604	6,853	6,853	13,706
Total	12,935	14,565	13,214	13,214	26,428
Expenditures by Category				:	
Total Compensation	5,275	5,547	5,407	5,380	10,787
Other Operating Expenses	7,660	9,018	7,807	7,834	15,641
Total	12,935	14,565	13,214	13,214	26,428
Expenditures by Activity				:	
Information & Mgmt Services	12,935	14,565	13,214	13,214	26,428
Total	12,935	14,565	13,214	13,214	26,428
Full-Time Equivalents (FTE)	57.0	55.2	55.2	55.2	

Current

FY2006

Program: FINANCE NON-OPERATING

Narrative

Agency Purpose

By statute, the Department of Finance manages several special statewide accounts that are not a part of its day-to-day operations. These responsibilities include the statutory requirement to receive the state's share of various monies collected by the counties and judicial districts as fees, fines, assessments and surcharges. As a group, these accounts are referred to as non-operating accounts. These accounts deal with a broad range of subjects, including local pensions, debt service, tort claims and general contingency accounts. The non-operating account also serves as a pass through for federal funding for payments in lieu of taxes to local units of government where national forests are located. In FY 2006 these payments totaled just over \$4.3 million.

These accounts are not included in the agency wide financial summary presented earlier.

Core Functions

Contingent Accounts: Contingent accounts are appropriations made from several state funds to provide supplemental funding for emergencies and other legally authorized purposes. The release and expenditure of this funding requires the approval of the governor after consultation with the Legislative Advisory Commission (LAC). The LAC provides legislative review of the use of these funds during interim periods when the legislature is not in session. With the approval of the governor, supplemental funding for specific purposes is transferred to individual agency budgets; thus, expenditure history appears in the affected agency's budget.

FUND	FY 2	2005	FY 2	006	FY 2007
(Dollars in Thousands)	Appr	Spent	Appr	Spent	Orig Appr
General Fund (100)	0	89	500	24	0
State Government Misc. (170)	400	0	400	0	400
State Airports (220)	50	0	50	0	50
Trunk Highway (270)	200	0	200	0	200
Highway User Tax Distribution (280)	125	0	125	0	125
Workers Compensation (320)	100	0	<u>100</u>	0	<u>100</u>
Total All Funds	875	89	1,375	24	875

Tort Claims: This account pays tort claim judgments against a state agency that cannot be paid from that agency's appropriated accounts. As specified in M.S. 3.736, subd. 7, "a state agency, including an entity defined as part of the state in Section 3.732, subd. 1, incurring a tort claim judgment or settlement obligation shall seek approval to make payment by submitting a written request to the commissioner of Finance. If the commissioner of Finance determines that the agency has sufficient money in its appropriation accounts, the claim will be paid from these accounts. Otherwise, the payment will be made from the appropriation made to the commissioner of Finance for tort claim payments. "

FUND	FY 2	005	FY 2006		FY 2007
(Dollars in Thousands)	Appr	Spent	Appr	Spent	Orig Appr
General Fund (100)	161	0	161	0	161
Trunk Highway (270)	<u>600</u>	<u>54</u>	600	<u>350</u>	<u>600</u>
Total All Funds	761	54	761	350	761

Indirect Costs: Under M.S. 16A.127, state agency operating activities with non-General Funds (primarily federal) are obligated to prepare an agency wide cost allocation plan and submit it to their appropriate federal agency for approval. This plan must include agency indirect costs, which are administrative support costs that are not directly charged to a specific program. Agencies are required to reimburse the General Fund for any portion of these costs that were originally funded by the General Fund and that were used to support non-General Fund activities. In addition, these non-General Fund activities also rely on support from some of the centralized statewide systems financed by the General Fund. The non-General Fund activities must also reimburse the General Fund for these statewide indirect costs. The commissioner of Finance prepares a plan each year that identifies the sources and amounts of each agency's statewide indirect costs. The commissioner submits this plan to the appropriate federal agency for approval, and notifies the governor and legislature. The commissioner also records all of the agency and statewide indirect cost reimbursements to the General Fund.

Program: FINANCE NON-OPERATING

Narrative

Debt Service: This account pays principal and interest on general obligation long-term debt. On December 1 of each year, the commissioner of Finance must transfer to the Debt Service Fund an amount sufficient (with balance on hand and interest income) to pay all principal and interest on bonds due in the following 19 months. The Minnesota Constitution requires the state auditor to annually levy a statewide property tax sufficient to pay debt service through this 19-month period if sufficient funds are not available. Historically, the legislature has made specific debt service appropriations to the commissioner of Finance in order to eliminate the need for levying the statewide property tax. Debt service appropriations are broken down into two categories: existing debt and new issues.

(Dollars in Thousands)

ווטם)	ars iir riidusarius)	1	
	FY 2005	FY 2006	FY 2007
Outstanding Debt			
Tota	al 3,460,310	3,751,135	3,923,039
Debt Service Appropriation	n		
Existing Debt			
_	323,453	352,447	314,536
New Debt Issues	0	0	96,723
Total	323,453	352,447	411,259

Contact

For additional information contact:

Department of Finance 400 Centennial Office Building 658 Cedar Street Saint Paul, Minnesota 55155

World Wide Web Home Page: http://www.finance.state.mn.us

Dollars in Thousands

Actual FY2006	Budgeted FY2007	Currer FY2008	nt Law FY2009	Biennium 2008-09
17	0	0	0	0
17	0	0	0	0
6,852	6,853	6,853	6,853	13,706
6,852	6,853	6,853	6,853	13,706
	-			
	FY2006 17 17 17	FY2006 FY2007 17 0 17 0 6,852 6,853	FY2006 FY2007 FY2008 17 0 0 17 0 0 0 0 0	FY2006 FY2007 FY2008 FY2009 17 0 0 0 17 0 0 0 0 0 0 0 6,852 6,853 6,853 6,853