State of Minnesota Department of Public Safety

Bureau of Criminal Apprehension



Summary Data on Permits to Carry Concealed Weapon

[MN Session Laws 2001, 1st Special Session, Chapter 8, Article 5, Section 20]

Original Date: February 15, 2003 Amended Date: February 18, 2003

Per M.S.§ 3.197 cost of this report was approximately \$3,000.00

Table of Contents

NTRODUCTION	1

BACKGROUND

2002 CARRY CONCEALED PERMITS SUMMARY DATA

Statewide Totals2	
Seven County Metro Area7	
80 County Greater Minnesota8	5

ATTACHMENT A - Notification to Law Enforcement Agencies ATTACHMENT B - Data Collection Form

Introduction

Minnesota Session Laws 2001, 1st Special Session, Chapter 8, Article 5, Section 20 mandates that each chief of police and sheriff shall submit to the Superintendent of the Bureau of Criminal apprehension the following summary data related to applications for permits to carry pistols under Minnesota Statues, section 624.714, for the preceding calendar year:

- (1) the number of applications received
- (2) the number of permits granted
- (3) the reasons given by the applicants for seeking the permits
- (4) the number of permits denied and the specific reason for each denial
- (5) the number of permits issued by the chief or sheriff that are valid as of December 31 of the preceding year; and
- (6) the number of convictions and types of crimes committed since the previous report, and in total, by individuals with permits to carry, including data as to whether a firearm lawfully carried solely by virtue of a permit to carry was actually used in furtherance of the crime.

Data collected for calendar year 2001 will be reported on February 15, 2002 and data collected for 2002 will be reported on February 15, 2003.

This report is a summary of the data reported by the chiefs of police and sheriffs.

Background

Local law enforcement agencies were notified of the new reporting requirement by letter (Attachment A). The BCA created a web site that allowed agencies to download a copy of the reporting form for mailing to the BCA or to report their summary data on-line. The information collected was sent out to data entry services.

Carry Concealed Weapon 2002 Summary Data

[The information collected covers the period January 1, 2002 through December 31, 2002]

Statewide Data

Number of Agencies Reporting:

493	Total agencies notified of study			
317	Agencies that submitted permit data			
60	Agencies that did not issue any permits in 2002			
105	Agencies reported they do not issue permits			
11	No longer have police departments			

13,709 Total applications received for permits to carry pistols

12,780	Total permits granted	

904 Total permits denied

25 To

Total pending or incomplete

Reasons for seeking permit:

9,051 Personal Safety Hazard

4,658 Occupational Need

11,381 Total Number Valid Permits Statewide as of December 31, 2002

Reasons for permit denial (There may be multiple reasons for denial for an individual):

568	Does not have an occupational or personal safety hazard requiring a permit to carry.
220	Does not possess a firearms safety certificate recognized by the Department of Natural Resources, evidence of successful completion of a test of ability to use a firearm supervised by the chief of police or sheriff or other satisfactory proof of ability to use a pistol safely.
96	Total Prohibited by M. S. § 624.713
	Has been convicted of a crime of violence as defined in Minn. Stat. 624.712 in Minnesota or elsewhere and not either (1) been restored to civil rights at least 10 years ago or (2) sentence expired at least 10 years ago.
	7 Under 18 years of age - Subd. 1 (a)
	10 Person convicted in Minnesota or elsewhere of a misdemeanor or gross misdemeanor violation of chapter 152, etc Subd. 1(d)
	12 Has been confined or committed to a treatment facility in Minnesota or elsewhere as "chemically dependent" as defined in Minn. Stat. § 253B.02 – Subd. 1(e)
	Has been convicted after August 1, 1992, of assault in the Fifth degree under MN statute 609.224 or of domestic assault under MN statute 609.2242 – Subd. 1 (h)
	10 Has been convicted of a crime punishable by imprisonment for a term exceeding one year regardless of what punishment was actually imposed – Subd. 1 (j) (1)
	Is an unlawful user of any controlled substance as defined in Chapter 152,Minnesota Statutes – Subd. 1 (j) (3)
	11 Has been judicially committed to a treatment facility in Minnesota or elsewhere as "mentally ill," "mentally retarded," or "mentally ill and dangerous to the public" as defined in section 253.02 – Subd. 1 (j) (4)
	3 Is an alien who is illegally or unlawfully in the United States.
	2 Has a court order that restrains them from harassing, stalking or threatening an intimate partner, the child of an intimate partner, or own child.
	4 Has been convicted in any court of a misdemeanor crime of domestic violence.
166	Other reasons for denial (see list on page 4)

List of other reasons individuals were not issued permits to carry:

Number	Reason
52	Non-resident of city or county
2	Under 21
48	Incomplete application
	Abuse of household member in Hawaii-unable to get disposition information
1	from Hawaii.
5	Alcohol use
1	Behavioral and apparent alcohol problems
1	Cancel IPS. Numerous Alcohol related incidents
1	Checked box was police off. Believe to be untrue or an error
1	Criminal history shows disqualification for firearm.
1	Currently on probation
1	Currently under investigation for theft.
1	Denied because under investigation who has charged with a felony.
1	Depression problems.
1	Did not understand carry laws - thought he needed one to buy a handgun.
1	Domestic incident
1	DUI
2	DWI, disorderly.
1	Extensive criminal history.
2	Failed to complete requirements to secure permit
1	Failed to meet firearms qualification
1	False information on application
2	False information on application
1	Family Disputes and Allegations
1	Federal law-title 18m section 922
2	Frequent law enforcement contacts
1	Has weapons offenses pending in Iowa, no disposition yet.
1	Impersonation of a Police Officer
1	Incomplete training
1	Incorrect address on license
2	Irresponsible behavior/Alcohol use
1	Irresponsible carrying and threats
1	Irresponsible behavior
1	Is involved in felony theft case
1	Lied about criminal history on application (registered sex offender)
1	Medical reason
2	Need letter from employee
	Needs letter from employer requesting he carry a weapon, have not received
1	yet.
1	Non Immigrant alien prohibited by federal law of possessing a firearm.
2	Not necessary for travel and hunting.
1	Numerous calls of disturbance, didnt feel party should have one
1	Numerous contacts with law enforcement.
1	Past criminal involvement

1	Past problems with alcohol.
1	Pending 2002 Minneapolis PD forgery case.
1	Pending child endangerment charge, involving handgun in a residence
1	Pending felony charges for child pornography
1	Per BCA, did not issue due to pending disposition on case
1	Permit is still undecided.
1	Public safety risk
1	Resident alien card not provided.
1	Returned in mail because of no such address exist. Permit destroyed.
1	Revoked-alcohol incidents
1	Submitted photocopy of the filled out application instead of the original
1	Suspect in a child neglect report filed in 1998.
1	Violation of harassment order
1	Was involved in a felony
166	TOTAL

4 Number of individuals holding valid permits that committed crime since issue.

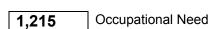
0 Number of individuals holding valid permits who used firearm in furtherance of crime.

CrimeType	Total # individuals convicted for this crime
169.121.1.B.3.A - DWI	1
169A.20.1 - Driving While Impaired	1
609.224 - Assault-5th Degree	1
169.14.2 - Traffic-Speeding	1

7 County Metro Area

[Hennepin, Ramsey, Washington, Dakota, Anoka, Carver, Scott]

1,746] Total applications received for permits to carry pistols
1,453] Total permits granted
276	Total permits denied
17	Total pending or incomplete
Reasons	for seeking permit:
531	Personal Safety Hazard



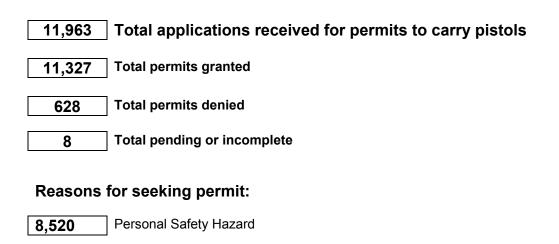
Reasons for permit denial (There may be multiple reasons for denial for an individual):

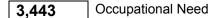


Does not have an occupational or personal safety hazard requiring a permit to carry.

- **50** Does not possess a firearms safety certificate recognized by the Department of Natural Resources, evidence of successful completion of a test of ability to use a firearm supervised by the chief of police or sheriff or other satisfactory proof of ability to use a pistol safely.
- **21** Prohibited by M. S. § 624.713

80 County Greater Minnesota





Reasons for permit denial (There may be multiple reasons for denial for an individual):

- **355** Does not have an occupational or personal safety hazard requiring a permit to carry.
- **170** Does not possess a firearms safety certificate recognized by the Department of Natural Resources, evidence of successful completion of a test of ability to use a firearm supervised by the chief of police or sheriff or other satisfactory proof of ability to use a pistol safely.
- **75** Prohibited by M. S. § 624.713

ATTACHMENT A

October 26, 2001

Chief/Sheriffs:

In light of recent legislation, there is a new data collection requirement for permits to carry that was signed into effect August 1, 2001. This new data collection requires each chief and sheriff to report annually to the Superintendent of the Bureau of Criminal Apprehension, specified data relating to applications for permits to carry pistols. The Superintendent must then report a summary of the data received annually to the chairs of the Senate and House committees with jurisdiction over criminal justice policy.

Currently, Minnesota State Statute 624.714 requires applicants for permits to carry to complete the standard *Minnesota Uniform Firearm Application/Receipt* at their local police or sheriff department.

On January 15, 2002, each chief of police and sheriff must report summary information to the BCA for the timeframe of January 1, 2001 through December 31, 2001. Additionally, on January 15, 2003, each law enforcement agency must report summary information to the BCA for the timeframe of January 1, 2002 through December 31, 2002.

The BCA is currently developing procedures that we will provide to each law enforcement agency, identifying the process for collecting this required information. Provided will be the actual summary form that must be submitted to the BCA in addition to the method of submitting the information. The BCA is currently working with the Chiefs' Association and Sheriffs' Association to define the summary form that will be required. Once the summary form is available, a copy of it will be sent to each law enforcement agency.

It is important that you are aware of the requirements placed upon your department and that you begin to prepare for the collection of this data at your agency.

If you have any questions or concerns please contact Kathy Leatherman at (651) 603-0121.

Sincerely yours,

Mechael Carpion

Michael W. Campion Superintendent

Data Collection Form for Applications for Permits to Carry Pistols Under Minnesota Statutes, Section 624.714

Each chief of police and sheriff shall report to the Superintendent of the Bureau of Criminal Apprehension on a quarterly basis the following summary data related to applications for permits to carry pistols under Minnesota Statutes, Section 624.714

P	A	R	Т	I
P	A	R	Т	

(1) Reporting Period (check one): 2001	□ Q1 , 2002	□ Q2 , 2002	□ Q3 , 2002	□ Q4 , 2002	
(2) Agency:		(3) ORI			
(4) Total number of applications received:					
(5) Total number of permits granted:		_			
(6) Total number of permits denied:					
(7) Total count of reasons given by the ap	olicant for seek	ing the permit:			
(a) Personal Safety Hazard					
(a) Occupational Need					

PART II

(8) Reasons for Denial of Permit (Count all reasons for an individual):

1. Has been convicted of a crime of violence as defined in Minn. Stat. §624.712 in Minnesota or elsewhere and not either (1) been restored to civil rights at least 10 years ago or (2) sentence expired at least 10 years ago. (List all crimes and total number for each, see Table A for definitions of violent crimes).

Total Number	Crime	Tot	al Number	Crime

(Attach separate sheet if necessary)

1. Has been convicted after August 1, 1992, of assault in the fifth degree under Minn. Stat. §609.224 or of domestic assault under Minn. Stat. § 609.2242.

Total Number	Assault Type
	Fifth Degree Assault
	Domestic Assault

3. Has been convicted of a crime punishable by imprisonment for a term exceeding one year regardless of what punishment was actually imposed.

Total Number	Crime
· · · · ·	(Attach separate sheet if necessary)

PART II (Continued)

- 4. Has been convicted for the unlawful use, possession, or sale of a controlled substance (other than conviction for possession of a small amount of marijuana as defined in Minn. Stat. § 152.01, subd. 16).
- _____5. Is an unlawful user of any controlled substance as defined in Chapter 152, Minnesota Statutes.
- _____6. Has been hospitalized or committed for treatment for the habitual use of a controlled substance or marijuana.
 - ____7. Has been confined or committed to a treatment facility in Minnesota or elsewhere as "chemically dependent" as defined in Minn. Stat. § 253B.02.
 - _____8. Does not hold a firearms safety certificate.
 - ____9. Has not satisfactorily completed a practical test of ability to use and care for firearms as approved by this law enforcement agency.
 - —10. Has fled from any state to avoid prosecution for a crime or to avoid giving testimony in any criminal proceedings.
 - -11. Is police officer but has been informally admitted to a treatment facility pursuant to Minn. Stat. § 253B
 - 12. Has been committed to a treatment facility in Minnesota or elsewhere as a "mentally ill," "mentally retarded," or "mentally ill and dangerous to the public" person as defined in Minnesota Statute § 253B.02.
 - __13. Has been confined in a treatment facility as "mentally ill," "mentally retarded," or "mentally ill and dangerous to the public" person as defined in Minnesota Statutes § 253B.02.
 - ____14. Has been discharged from the armed forces of the United States under dishonorable conditions
 - ____15. Person has renounced their citizenship, having been a citizen of the United States.
 - 16. Is an alien who is illegally or unlawfully in the United States.
- 17. Is less than 18 years of age
 - 18. Does not have an occupation or personal safety hazard requiring a permit to carry
 - 19. Has a court order that restrains them from harassing, stalking, or threatening an intimate partner, the child of an intimate partner, or own child.
 - ____20. Has been convicted in any court of a misdemeanor crime of domestic violence.
 - 21. Other (specify)_

PART III THIS SECTION MUST BE COMPLETED FOR END OF YEAR 2001 AND Q4, 2002 REPORTING PERIOD ONLY

(9)

_____Total number of permits issued by the chief or sheriff that are <u>valid as of</u>
<u>December 31</u> of the preceding year.

(10) Indicate convictions of any individual that has been granted a permit to carry in this current reporting year.

(a)	(b)	(c)
Crime Type	Total Number of Individuals Convicted for this crime	How many of these individuals used their permit to carry as a furtherance of their crime?
l		

(Attach additional sheets if necessary)

TABLE A - DEFINITIONS

Violent Crimes as defined by MSS 624.712 (to be used for field #1 and #3 and the 'Reasons for Denial of Permit' above):

- 1) Murder in the first degree
- 2) Murder in the second degree
- 3) Murder in the third degree
- 4) Manslaughter in the first degree
- 5) Manslaughter in the second degree
- 6) Aiding suicide,
- 7) Aiding attempted suicide
- 8) Felony violations of assault in the first degree
- 9) Felony violations of assault in the second degree
- 10) Felony violations of assault in the, third degree
- 11) Felony violations of assault in the fourth degree
- 12) Assaults motivated by bias under section 609.2231, subdivision 4
- 13) Drive-by shootings
- 14) Terroristic threats
- 15) Use of drugs to injure or to facilitate crime
- 16) Crimes committed for the benefit of a gang
- 17) Commission of a crime while wearing or possessing a bullet-resistant vest
- 18) Simple robbery
- 19) Aggravated robbery
- 20) Kidnapping
- 21) False imprisonment
- 22) Criminal sexual conduct in the first degree
- 23) Criminal sexual conduct in the second degree
- 24) Criminal sexual conduct in the third degrees,
- 25) Criminal sexual conduct in the fourth degree
- 26) Theft of a firearm
- 27) Felony theft involving the intentional taking or driving of a motor vehicle without the consent of the owner or the authorized agent of the owner
- 28) Felony theft involving the taking of property from a burning, abandoned, or vacant building, or from an area of destruction caused by civil disaster, riot, bombing, or the proximity of battle
- 29) Felony theft involving the theft of a controlled substance, an explosive, or an incendiary device,
- 30) Arson in the first and second degrees
- 31) Riot
- 32) Burglary in the first degrees
- 33) Burglary in the second degree
- 34) Burglary in the third degree
- 35) Burglary in the fourth degree
- 36) Harassment and stalking
- 37) Shooting at a public transit vehicle or facility
- 38) Reckless use of a gun or dangerous weapon
- 39) Intentionally pointing a gun at or towards a human being
- 40) Setting a spring gun, and unlawfully owning, possessing, operating a machine gun or short-barreled shotgun
- 41) Attempt to commit any of these offenses, as each of those offenses is defined in chapter 609.
- 42) Felony violations of the following: malicious punishment of a child
- 43) Neglect or endangerment of a child
- 44) Chapter 152

Country/City	Number of Applications Received	Number of Permits Granted	Number of Applications Denied	Reason for Seeking Permit Personal Safety	Reason for Seeking Permit Occupational Hazard	Permit Denied No Hazard	Permit Denied No Certificate	Permit Denied Prohibited by statute	Permit Denied Other Reason	Total Valid Permits as of 12/31/02
County/City	Received	Granted	Denied	Personal Salety	Hazaru	nazaru	Certificate	statute	Reason	12/31/02
										╂─────┤
Aitkin County Sheriff	258	255	3	204	54	2	0	0	1	255
ANOKA COUNTY			,			_		ů – Č		
Anoka County Sheriff	65	64	1	37	28	0	0	0		71
Anoka Police Department	21	18	3	10	11	3	0	0		10
Blaine Police Department	31	28	3	3	28	3	0	0		29
Centennial Lakes Police Department	24	22	2	11	13	1	0	0	1	13
Columbia Heights Police Department	17	12	5	3	14	3	0	1	1	10
Coon Rapids Police Department	71	68	3	20	51	3	0	0		67
Fridley Police Department	26	22	4	10	16	2	0	1	1	23
Lino Lakes Police Department	9	6	3	3	6	2	0	1		6
Spring Lake Park Police Department	7	7	0	0	7	0	0	0		11
Ramsey Police Department	29	24	5	16	13	5	0	0		23
St. Francis Police Department	8	7	1	1	7	1	0	0		9
BECKER COUNTY			-			-		-		
Becker County Sheriff	253	241	12	190	63	2	3	1	6	54
Detroit Lakes Police Department	31	28	3	16	15	2	1	1	-	22
BELTRAMI COUNTY			-	-	-					
Beltrami County Sheriff	702	697	5	621	81	0	0	0	4	697
Bemidji Police Department	144	138	6	86	58	0	0	0	6	49
BENTON COUNTY										
Benton County Sheriff	22	19	3	7	15	2	2	0		21
Foley Police Department	4	4	0	1	3	0	0	0		4
Sauk Rapids Police Department	29	27	2	9	20	2	0	0	1	27
Rice Police Department	3	3	0	2	1	0	0	0		2
BLUE EARTH COUNTY										
Blue Earth County Sheriff	9	7	2	7	2	0	2	1		7
Mankato Police Department	16	13	3	5	11	2	0	0		13
BROWN COUNTY										
Brown County Sheriff	4	3	1	1	3	1	0	0		4
New Ulm Police Department	4	3	1	2	2	1	1	1		5
Springfield Police Department	1	1	0	0	1	0	0	0		1
CARLTON COUNTY										
Carlton County Sheriff	97	80	17	37	60	8	0	4	5	0
Cloquet Police Department	28	28	0	7	21	0	0	0		28
Moose Lake Police Department	5	5	0	5	0	0	0	0		3
CARVER COUNTY										
Carver County Sheriff	11	5	6	5	6	7	2	1		4
Chanhassen Public Safety Department	1	1	0	0	1	0	0	0		0
Chaska Police Department	12	5	7	2	10	4	2	0	1	3
CASS COUNTY						1				

County/City	Number of Applications Received	Number of Permits Granted	Number of Applications Denied	Reason for Seeking Permit Personal Safety	Reason for Seeking Permit Occupational Hazard	Permit Denied No Hazard	Permit Denied No Certificate	Permit Denied Prohibited by statute	Permit Denied Other Reason	Total Valid Permits as of 12/31/02
Cass County Sheriff	566	556	10	547	19	0	0	4	6	556
Pine River Police Department	38	37	1	11	27	1	0	1	1	36
Lake Shore Police Department	26	26	0	13	13	0	0	0		26
CHIPPEWA COUNTY										
Chippewa County Sheriff	17	17	0	14	3	0	0	0		3
Montevideo Police Department	10	10	0	4	6	0	0	0		0
CHISAGO COUNTY										
Chisago County Sheriff	153	140	13	136	17	4	5	4		153
Lindstrom Police Department	3	2	1	1	2	1	1	0		1
Wyoming Police Department	21	21	0	21	0	0	0	0		0
CLAY COUNTY			-		-			-		-
Clay County Sheriff	71	48	23	61	10	21	1	1		71
Barnesville Police Department	5	3	2	0	5	1	1	0		3
Dilworth Police Department	2	2	0	0	2	0	0	0		0
Moorhead Police Department	41	24	17	18	23	16	0	11	1	12
CLEARWATER COUNTY		27	17	10	20	10	0		I	12
Clearwater County Sheriff	153	147	6	115	38	2	2	1	1	153
Bagley Police Department	9	8	1	6	3	1	0	0	I	8
Clearbrook Police Department	2	2	0	1	1	0	0	0		0
COOK COUNTY	2	2	0	1	1	0	0	0		0
Cook County Sheriff	11	10	1	6	5	0	1	1		12
		10	I	0	5	0	1	1		12
Cottonwood County Sheriff	37	37	0	31	6	0	0	0		36
,	13	13	0	11	2	0	0	0		13
Windom Police Department CROW WING COUNTY	13	13	0	11	2	0	0	0		13
Crow Wing County Sheriff	657	648	9	490	167	0	0	1	5	598
			-				0		5	
Brainerd Police Department	107 64	99 63	8	64	43	6 0	0	1 0		109 14
Crosby Police Department			1	41	23	-	÷	-		
Breezy Point Police Department	18	15	3	11	7	2	2	1		15
Crosslake Police Department	18	18	0	17	1	0	0	0		37
Baxter Police Department	69	69	0	57	12	0	0	0		69
Deerwood Police Department	20	20	0	20	0	0	0	0		17
Nisswa Police Department	29	29	0	22	7	0	0	0		29
Pequot Lakes Police Department	35	35	0	18	17	0	0	0		10
Cuyuna Police Department	1	1	0	1	0	0	0	0		0
								-		
Dakota County Sheriff	26	24	2	11	15	2	0	2	1	24
Burnsville Police Department	50	44	6	19	31	5	0	1		44
Farmington Police Department	24	24	3	5	19	3	0	0		13
Hastings Police Department	12	11	1	6	6	1	0	0		14
Mendota Heights Police Department	11	11	0	2	9	0	0	0		11
Rosemount Police Department	11	7	4	4	7	4	0	0		7

County/City	Number of Applications Received	Number of Permits Granted	Number of Applications Denied	Reason for Seeking Permit Personal Safety	Reason for Seeking Permit Occupational Hazard	Permit Denied No Hazard	Permit Denied No Certificate	Permit Denied Prohibited by statute	Permit Denied Other Reason	Total Valid Permits as of 12/31/02
South St. Paul Police Department	26	25	1	8	18	0	0	0	1	21
West St. Paul Police Department	12	11	1	5	7	1	0	0		9
Eagan Police Department	30	27	3	17	13	3	0	0		5
Inver Grove Heights Police Department	22	22	0	5	17	0	0	0		24
Apple Valley Police Department	25	19	6	8	17	6	0	0		19
Lakeville Police Department	27	24	3	4	23	1	1	1	1	27
DODGE COUNTY										
Dodge County Sheriff	20	19	1	14	6	0	0	0	1	0
Kasson Police Department	10	10	0	5	5	0	0	0		0
West Concord Police Department	1	1	0	0	1	0	0	0		1
DOUGLAS COUNTY										
Douglas County Sheriff	275	273	2	162	113	1	0	1		273
Alexandria Police Department	14	3	11	7	7	7	4	8	6	3
Osakis Police Department	15	15	0	13	2	0	0	0		0
FARIBAULT COUNTY		-	-	-		-		-		_
Faribault County Sheriff	18	17	1	7	11	0	0	1		12
Blue Earth Police Department	9	8	1	6	3	1	0	0		7
Winnebago Public Safety	3	3	0	0	3	0	0	0		1
FILLMORE COUNTY	-	_	-	-		-	-	-		
Fillmore County Sheriff	16	7	9	8	8	9	1	0	1	2
Chatfield Police Department	18	18	0	6	12	0	0	0		29
Preston Police Department	3	2	1	1	2	1	0	0		2
Mabel Police Department	1	1	0	1	0	0	0	0		0
FREEBORN COUNTY			-			-	-	-		-
Freeborn County Sheriff	47	47	0	19	28	0	0	0		0
Albert Lea Police Department	56	55	1	21	35	0	0	0	1	55
GOODHUE COUNTY			-			-	-	-	-	
Goodhue County Sheriff	53	49	4	42	11	1	1	4		49
Cannon Falls Police Department	3	1	2	3	0	2	0	0		1
Red Wing Police Department	15	9	6	10	5	6	0	1		9
Zumbrota Police Department	3	3	0	0	3	0	0	0		3
GRANT COUNTY	-	-	-			-	-	-		-
Grant County Sheriff	59	58	1	42	17	1	0	0		58
Elbow Lake Police Department	5	5	0	5	0	0	0	0		5
Ashby Police Department	2	2	0	1	1	0	0	0		2
	_	_				<u> </u>				_
Hennepin County Sheriff	7	6	1	1	6	0	0	0	1	6
Bloomington Police Department	50	38	12	20	30	12	0	0	•	38
Brooklyn Center Police Department	15	12	3	1	14	3	0	0	1	6
Brooklyn Park Police Department	71	59	12	11	60	8	6	7	3	60
Crystal Police Department	15	11	4	4	11	3	1	, 1	5	11
Edina Police Department	21	14	7	8	13	7	0	0	1	13

County/City	Number of Applications Received	Number of Permits Granted	Number of Applications Denied	Reason for Seeking Permit Personal Safety	Reason for Seeking Permit Occupational Hazard	Permit Denied No Hazard	Permit Denied No Certificate	Permit Denied Prohibited by statute	Permit Denied Other Reason	Total Valid Permits as of 12/31/02
South Lake Minnetonka Police Department	5	3	2	2	3	2	0	0		5
Golden Valley Police Department	13	7	6	7	6	6	0	0		0
Hopkins Police Department	8	7	1	3	5	0	0	0		8
Minneapolis Police Department	179	154	25	40	139	15	0	2	7	186
Minnetonka Police Department	17	16	1	3	14	1	0	0		15
Mound Police Department	6	6	0	0	6	0	0	0		6
New Hope Police Department	5	5	0	2	3	0	0	0		1
Orono Police Department	11	9	2	4	7	2	0	0		9
Osseo Police Department	3	3	0	1	2	0	0	0		3
Plymouth Police Department	29	21	8	12	17	10	0	0		21
Richfield Public Safety	15	12	3	2	13	3	0	0		15
Robbinsdale Police Department	9	8	1	1	8	1	0	0	1	8
St. Anthony Police Department	6	3	3	1	5	1	2	2	2	5
St. Louis Park Police Department	20	11	9	9	11	9	0	0		14
Wayzata Police Department	3	3	0	2	1	0	0	0		3
Eden Prairie Police Department	14	9	5	5	9	5	0	0		6
Maple Grove Police Department	27	22	5	10	17	4	0	1		0
Minnetrista Police Department	3	3	0	0	3	0	0	0		3
Champlin Police Department	12	11	1	5	7	0	0	0	2	11
Medina Police Department	2	2	0	0	2	0	0	0		2
Corcoran Police Department	8	8	0	0	8	0	0	0		8
Dayton Police Department	9	9	0	3	6	0	0	0		0
West Hennepin Public Safety	7	4	3	4	3	1	1	2		11
HOUSTON COUNTY										
Houston County Sheriff	28	27	1	18	10	1	0	0		27
Caledonia Police Department	10	10	0	2	8	0	0	0		9
LaCrescent Police Department	17	17	0	17	0	0	0	0		12
HUBBARD COUNTY										
Hubbard County Sheriff	225	224	1	153	72	0	0	0	1	239
Park Rapids Police Department	22	17	5	16	6	5	0	0		13
ISANTI COUNTY										
Isanti County Sheriff	64	48	16	10	54	1	0	0	15	0
Cambridge Police Department	2	2	0	0	2	0	0	0		3
Braham Police Department	4	4	0	3	1	0	0	0		3
Isanti Police Department	3	3	0	0	3	0	0	0		2
ITASCA COUNTY										
Itasca County Sheriff	998	980	18	858	140	0	0	2	16	979
Bovey Police Department	4	4	0	2	2	0	0	0		4
Coleraine Police Department	11	11	0	7	4	0	0	0		8
Grand Rapids Police Department	83	83	0	50	33	0	0	0		85
Keewatin Police Department	9	9	0	4	5	0	0	0		8
Nashwauk Police Department	8	3	5	5	3	4	1	0		3

County/City	Number of Applications Received	Number of Permits Granted	Number of Applications Denied	Reason for Seeking Permit Personal Safety	Reason for Seeking Permit Occupational Hazard	Permit Denied No Hazard	Permit Denied No Certificate	Permit Denied Prohibited by statute	Permit Denied Other Reason	Total Valid Permits as of 12/31/02
Deer River Police Department	19	19	0	18	1	0	0	0		0
Marble Police Department	8	8	0	8	0	0	0	0		7
JACKSON COUNTY										
Jackson County Sheriff	18	16	2	16	2	2	0	0		14
Jackson Police Department	1	1	0	1	0	0	0	0		1
Lakefield Police Department	6	6	0	4	2	0	0	0		5
Heron Lake Police Department	5	5	0	2	3	0	0	0		0
KANABEC COUNTY		_	-		-		-	-		-
Kanabec County Sheriff	103	102	1	58	45	0	0	0	1	102
Mora Police Department	9	9	0	0	9	0	0	0		8
KANDIYOHI COUNTY			-	-	-		-	-		-
Kandiyohi County Sheriff	43	34	9	13	30	9	0	1		34
Willmar Police Department	19	11	8	5	14	7	0	1		12
KITTSON COUNTY										. –
Kittson County Sheriff	58	58	0	53	5	0	0	0		58
KOOCHICHING COUNTY						<u> </u>		Ŭ		
Koochiching County Sheriff	37	34	3	10	27	3	0	0		34
International Falls Police Department	18	13	5	8	10	5	0	0		11
LAC QUI PARLE COUNTY						<u> </u>		Ŭ		
Lac Qui Parle County Sheriff	1	0	1	0	1	1	0	0		0
		0			•		•	Ŭ		Ŭ
Lake County Sheriff	42	37	5	32	10	1	1	2	1	37
Two Harbors Police Department	12	11	1	7	5	0	0	1	•	4
LAKE OF THE WOODS COUNTY				•		<u> </u>	•	•		
Lake of the Woods County Sheriff	48	47	1	47	1	0	0	0	1	47
LESUEUR COUNTY	10				•	<u> </u>	•	Ŭ	•	
LeSueur County Sheriff	58	51	7	35	23	5	3	6		52
LeCenter Police Department	12	11	1	0	12	1	0	0		11
LeSueur Police Department	1	1	0	0	1	0	0	0		1
Montgomery Police Department	2	1	1	1	1	1	0	1		0
Waterville Police Department	3	2	0	0	3	0	0	0		1
Cleveland Police Department	1	0	1	0	1	1	0	0		0
LINCOLN COUNTY		0			•		•	Ŭ		
Lincoln County Sheriff	25	25	0	14	11	0	0	0		22
LYON COUNTY	20	20				<u> </u>	•	Ŭ		
Lyon County Sheriff	14	11	3	6	8	3	0	0		9
Marshall Police Department	4	2	2	3	1	0	2	0		0
MCLEOD COUNTY	· ·	_				Ť	-	, , , , , , , , , , , , , , , , , , ,		, , , , , , , , , , , , , , , , , , ,
McLeod County Sheriff	2	1	1	2	0	1	1	1	1	1
Glencoe Police Department	2	1	1	1	1	1	0	0		1
Hutchinson Police Department	9	6	3	2	7	3	0	0		6
MAHNOMEN COUNTY		5	5	<u> </u>	1	, v	0	<u> </u>		

County/City	Number of Applications Received	Number of Permits Granted	Number of Applications Denied	Reason for Seeking Permit Personal Safety	Reason for Seeking Permit Occupational Hazard	Permit Denied No Hazard	Permit Denied No Certificate	Permit Denied Prohibited by statute	Permit Denied Other Reason	Total Valid Permits as of 12/31/02
Mahnomen County Sheriff	70	67	3	63	7	0	1	0	1	0
MARSHALL COUNTY			-					-		
Marshall County Sheriff	210	210	0	163	47	0	0	0		191
MARTIN COUNTY										
Martin County Sheriff	19	16	3	14	5	0	3	3		17
Fairmont Police Department	12	3	9	9	3	9	0	0		3
MEEKER COUNTY										
Meeker County Sheriff	47	47	0	16	31	0	0	0		46
Litchfield Police Department	4	4	0	4	0	0	0	0		4
MILLE LACS COUNTY						-		-		
Mille Lacs County Sheriff	39	35	4	10	29	1	0	3		38
Milaca Police Department	2	0	2	2	0	2	0	0		0
Princeton Police Department	8	5	3	2	6	2	1	1		4
MORRISON COUNTY	-	-				_	-	-		
Morrison County Sheriff	126	123	3	31	95	2	1	1		123
Little Falls Police Department	24	22	2	16	8	2	0	0		22
Motley Police Department	8	8	0	4	4	0	0	0		0
MOWER COUNTY		Ű	Ŭ	•	•	<u> </u>		<u> </u>		
Mower County Sheriff	12	10	2	7	5	1	0	0	1	0
Austin Police Department	11	10	1	5	6	0	0	0	1	10
MURRAY COUNTY		10				<u> </u>	0			
Murray County Sheriff	4	2	2	2	2	2	0	0		2
NICOLLET COUNTY		2	2	<u> </u>	£		0	Ű		
Nicollet County Sheriff	2	1	1	1	1	1	0	0		1
North Mankato Police Department	27	22	5	9	18	5	0	0		18
St. Peter Police Department	4	4	0	0	4	0	0	0		2
NOBLES COUNTY			0	0	т Т	0	0	0		2
Nobles County Sheriff	12	12	0	7	5	0	0	0		16
Worthington Police Department	12	9	3	5	7	2	0	1		13
NORMAN COUNTY	12	5	5	5	1	2	0	1		10
Norman County Sheriff	19	19	0	15	4	0	0	0		19
Ada Police Department	10	9	1	7	3	0	0	1		9
Twin Valley Police Department	14	14	0	14	0	0	0	0		9 0
OLMSTED COUNTY	14	14	0	14	0	0	0	0		
Olmsted County Sheriff	93	81	12	53	40	0	1	11	2	81
Rochester Police Department	95	60	35	45	50	18	1	7	8	60
OTTER TAIL COUNTY	30	00			50	10	1	1	U	
Otter Tail County Sheriff	1020	1007	13	948	72	2	2	1		1060
Fergus Falls Police Department	134	1007	13	948 74	60	10	1	2		1000
Pelican Rapids Police Department	134	123	1	14	4	0	1	0		123
Perham Police Department	45	45	0	26	19	0	0	0		48
Henning Police Department	45	45 7	0	20 5	2	0	0	0		40
	1	/	U	Э	Ζ	U	U	U		U

County/City	Number of Applications Received	Number of Permits Granted	Number of Applications Denied	Reason for Seeking Permit Personal Safety	Reason for Seeking Permit Occupational Hazard	Permit Denied No Hazard	Permit Denied No Certificate	Permit Denied Prohibited by statute	Permit Denied Other Reason	Total Valid Permits as of 12/31/02
New York Mills Police Department	33	32	1	33	0	0	0	1		29
Parkers Prairie Police Department	18	18	0	16	2	0	0	0		18
PENNINGTON COUNTY		-	-	-		-	-	-		-
Pennington County Sheriff	42	42	0	32	10	0	0	0		58
Thief River Falls Police Department	36	36	0	12	24	0	0	0		43
PINE COUNTY			-			-	-	-		-
Pine County Sheriff	167	155	12	86	81	3	5	3		128
PIPESTONE COUNTY					•	-		-		
Pipestone County Sheriff	11	8	3	4	7	2	0	2	1	8
POLK COUNTY		0				-		_	•	Ŭ
Polk County Sheriff	200	198	2	130	70	0	0	1	2	215
Crookston Police Department	12	100	1	6	6	0	1	0	-	1
East Grand Forks Police Department	10	4	6	10	0	3	1	1	3	0
McIntosh Police Department	4	4	0	4	0	0	0	0	•	0
POLK COUNTY			0		0	0	0	0		0
Pope County Sheriff	5	4	1	2	3	1	0	1		2
Glenwood Police Department	3	2	1	0	3	0	1	1		2
Starbuck Police Department	6	5	1	3	3	1	0	0		5
RAMSEY COUNTY	0	5	1	5	5	1	0	0		5
Ramsey County Sheriff	50	45	5	9	41	3	0	4		43
Maplewood Police Department	41	30	11	14	27	10	0	4 4	1	30
Mounds View Police Department	10	9	1	2	8	0	0	4 0	1	9
New Brighton Police Department	6	9 5	1	1	5	0	0	0		9 5
	26	5 25	-	20	6	0	0	2		2
North St. Paul Police Department		25 16	1 4	20		4	0	0		2 14
Roseville Police Department	20	16	4 28	4 23	16 140	4 8	5	÷	4	14
St. Paul Police Department		-	-	-	-	-	-	10	4	
White Bear Lake Police Department	23	19	4	8	15	4	1	0		17
RED LAKE COUNTY	0.4	00	4	00		4	4	0		00
Red Lake County Sheriff	34	33	1	30	4	1	1	0		36
REDWOOD COUNTY										
RedWood County Sheriff	10	9	1	1	9	0	0	0	1	9
Redwood Falls Police Department	7	5	2	6	1	0	2	2		5
Wabasso Police Department	1	1	0	1	0	0	0	0		2
RENVILLE COUNTY		_	-	_	-			-		-
Renville County Sheriff	7	7	0	5	2	0	0	0		0
Hector Police Department	1	1	0	0	1	0	0	0		11
Olivia Police Department	1	1	0	0	1	0	0	0		0
Renville Police Department	1	0	1	1	0	1	1	1	1	1
Franklin Police Department	13	0	13	13	0	13	0	0		0
RICE COUNTY										
Rice County Sheriff	94	92	2	56	38	1	0	1		92
Faribault Police Department	22	18	4	13	9	2	0	3	1	18

Northfield Police Department4Dundas Police Department2Lonsdale Police Department2ROSEAU COUNTYRoseau County SheriffRoseau County Sheriff37Roseau Police Department23Warroad Police Department24St. LOUIS COUNTY5St. Louis County Sheriff19Biwabik Police Department11Chisholm Police Department11Chisholm Police Department11Duluth Police Department11Duluth Police Department11Gilbert Police Department11Gilbert Police Department56Hoyt Lakes Police Department44Proctor Police Department44Virginia Police Department44Virginia Police Department44Hermantown Police Department44Hermantown Police Department11Scott County Sheriff11Belle Plaine Police Department22Jordan Police Department14Savage Police Department14Prior Lake Police Department14 <td< th=""><th>)</th><th>4 1 2 378 24 17 24 116 1 18 39 16 4 52 4 3 31</th><th>0 1 0 1 0 1 0 2 67 0 1 4 1 3 4 0 1 1 1 1 1 1 1 1 1 1 1 1 1</th><th>2 0 1 378 21 13 8 174 0 8 0 174 0 8 0 4 4 5 40 0 1</th><th>$\begin{array}{r} 2 \\ 2 \\ 1 \\ 0 \\ 4 \\ 4 \\ 18 \\ \hline 16 \\ 1 \\ 11 \\ 43 \\ 13 \\ 2 \\ 16 \\ 4 \\ \end{array}$</th><th>0 0 0 1 0 0 24 0 1 3 1 3 1 2 4</th><th>0 1 0 0 0 0 0 0 0 0 0 0 0 0 0 0 0 0 1</th><th>0 1 0 0 0 0 0 0 1 0 0 1 0 0 1 0 0 0</th><th>30</th><th>7 1 1 213 24 15 13 112 112 1 0 42 16</th></td<>)	4 1 2 378 24 17 24 116 1 18 39 16 4 52 4 3 31	0 1 0 1 0 1 0 2 67 0 1 4 1 3 4 0 1 1 1 1 1 1 1 1 1 1 1 1 1	2 0 1 378 21 13 8 174 0 8 0 174 0 8 0 4 4 5 40 0 1	$ \begin{array}{r} 2 \\ 2 \\ 1 \\ 0 \\ 4 \\ 4 \\ 18 \\ \hline 16 \\ 1 \\ 11 \\ 43 \\ 13 \\ 2 \\ 16 \\ 4 \\ \end{array} $	0 0 0 1 0 0 24 0 1 3 1 3 1 2 4	0 1 0 0 0 0 0 0 0 0 0 0 0 0 0 0 0 0 1	0 1 0 0 0 0 0 0 1 0 0 1 0 0 1 0 0 0	30	7 1 1 213 24 15 13 112 112 1 0 42 16
Lonsdale Police Department2ROSEAU COUNTYRoseau County Sheriff37Roseau Police Department21Warroad Police Department11Grenbush Police Department21St. Louis County Sheriff19Biwabik Police Department11Chisholm Police Department11Chisholm Police Department11Duluth Police Department11Duluth Police Department11Gilbert Police Department11Gilbert Police Department50Hoyt Lakes Police Department44Proctor Police Department44Virginia Police Department44Hermantown Police Department44Hermantown Police Department11Scott County Sheriff11Belle Plaine Police Department22Jordan Police Department11Shakopee Police Department11Savage Police Depart)	2 378 24 17 24 116 1 18 39 16 4 52 4 3	0 0 1 0 2 67 0 1 4 4 1 3 4 0 1	1 378 21 13 8 174 0 8 0 8 0 4 5 40 0	1 0 4 18 16 1 11 43 13 2 16 4	0 0 1 0 0 24 0 1 3 1 3 1 3 1	0 0 0 0 0 0 0 0 0 0 0 0 0 0 0 0	0 0 0 0 0 1 0 0 1 0 0 1 0 0 0	30	1 213 24 15 13 112 112 1 0 42
ROSEAU COUNTYRoseau County Sheriff37Roseau Police Department21Warroad Police Department11Grenbush Police Department21St. LOUIS COUNTY51St. Louis County Sheriff19Biwabik Police Department11Chisholm Police Department11Duluth Police Department11Duluth Police Department11Gilbert Police Department11Gilbert Police Department11Gilbert Police Department50Hoyt Lakes Police Department44Proctor Police Department44Virginia Police Department44Hermantown Police Department11Scott County Sheriff11Belle Plaine Police Department12Jordan Police Department14Savage Police Department14Savage Police Department14)	378 24 17 24 116 1 18 39 16 4 52 4 3	0 1 0 2 67 0 1 4 1 3 4 0 1	378 21 13 8 174 0 8 0 8 0 4 5 40 0	0 4 4 18 16 1 11 43 13 2 16 4	0 1 0 0 24 0 1 3 1 3 1 3 1	0 0 0 0 0 0 0 0 0 0 0 0 0 0	0 0 0 1 0 0 1 0 0 1 0 0 0	30	213 24 15 13 112 112 1 0 42
Roseau Courty Sheriff37Roseau Police Department21Warroad Police Department11Grenbush Police Department21ST. LOUIS COUNTY51St. Louis County Sheriff19Biwabik Police Department11Chisholm Police Department11Duluth Police Department11Duluth Police Department11Gilbert Police Department11Gilbert Police Department11Gilbert Police Department56Hoyt Lakes Police Department44Proctor Police Department44Hermantown Police Department44Hermantown Police Department11Scott County Sheriff11Belle Plaine Police Department22Jordan Police Department14Savage Police Department14Savage Police Department14)	24 17 24 116 1 18 39 16 4 52 4 3	1 0 2 67 0 1 4 1 3 4 0 1	21 13 8 174 0 8 0 8 0 4 5 40 0	4 4 18 16 1 11 43 13 2 16 4	1 0 24 0 1 3 1 3 1 3 1	0 0 0 0 0 0 0 0 0 0 0 0	0 0 1 0 0 1 0 1 0 0	30	24 15 13 112 112 1 0 42
Roseau Police Department24Warroad Police Department1Grenbush Police Department20ST. LOUIS COUNTY5St. Louis County Sheriff19Biwabik Police Department11Chisholm Police Department11Duluth Police Department11Duluth Police Department11Gilbert Police Department11Gilbert Police Department50Hoyt Lakes Police Department44Proctor Police Department44Virginia Police Department44Hermantown Police Department44Hermantown Police Department11Scott County Sheriff114Belle Plaine Police Department22Jordan Police Department14Savage Police Department14Savage Police Department14)	24 17 24 116 1 18 39 16 4 52 4 3	1 0 2 67 0 1 4 1 3 4 0 1	21 13 8 174 0 8 0 8 0 4 5 40 0	4 4 18 16 1 11 43 13 2 16 4	1 0 24 0 1 3 1 3 1 3 1	0 0 0 0 0 0 0 0 0 0 0 0	0 0 1 0 0 1 0 1 0 0	30	24 15 13 112 112 1 0 42
Warroad Police Department1Grenbush Police Department20ST. LOUIS COUNTYSt. Louis County SheriffBiwabik Police Department19Biwabik Police Department19Duluth Police Department19Duluth Police Department11Gilbert Police Department11Gilbert Police Department77Hibbing Police Department56Hoyt Lakes Police Department44Virginia Police Department44Virginia Police Department44Virginia Police Department44Hermantown Police Department92Cook Police Department11Scott County Sheriff114Belle Plaine Police Department22Jordan Police Department11Shakopee Police Department11Savage Police Department11Savage Police Department11Savage Police Department11)	17 24 116 1 18 39 16 4 52 4 3	0 2 67 0 1 4 1 3 4 0 1	13 8 174 0 8 0 4 5 40 0	4 18 16 1 11 43 13 2 16 4	0 0 24 0 1 3 1 3 1 3 1	0 0 0 0 0 0 0 0 0 0	0 0 1 0 0 1 0 0 0	30	15 13 112 1 0 42
Grenbush Police Department24ST. LOUIS COUNTYSt. Louis County Sheriff19Biwabik Police Department11Chisholm Police Department11Duluth Police Department11Gilbert Police Department11Gilbert Police Department7Hibbing Police Department56Hoyt Lakes Police Department44Virginia Police Department44Virginia Police Department44Virginia Police Department44Belle Department11Scott County Sheriff11Belle Plaine Police Department22Jordan Police Department11Shakopee Police Department11Savage Police Department11)	24 116 1 18 39 16 4 52 4 3	2 67 0 1 4 1 3 4 0 1	8 174 0 8 0 4 5 40 0	18 16 1 11 43 13 2 16 4	0 24 0 1 3 1 3 1 3 1	0 0 0 0 0 0 0 0	0 1 0 0 1 0 0 0	30	13 112 1 0 42
Grenbush Police Department24ST. LOUIS COUNTYSt. Louis County Sheriff19Biwabik Police Department11Chisholm Police Department11Duluth Police Department11Gilbert Police Department11Gilbert Police Department7Hibbing Police Department50Hoyt Lakes Police Department44Proctor Police Department44Virginia Police Department44Virginia Police Department44Virginia Police Department44Belle Department11Scott County Sheriff114Belle Plaine Police Department22Jordan Police Department11Savage Police Department11Savage Police Department11)	116 1 18 39 16 4 52 4 3	67 0 1 4 1 3 4 0 1	174 0 8 0 4 5 40 0	16 1 11 43 13 2 16 4	24 0 1 3 1 3 1 3 1	0 0 0 0 0 0 0	1 0 0 1 0 0	30	112 1 0 42
St. Louis County Sheriff19Biwabik Police Department1Chisholm Police Department1Duluth Police Department4Eveleth Police Department1Gilbert Police Department7Hibbing Police Department56Hoyt Lakes Police Department4Proctor Police Department4Virginia Police Department4Virginia Police Department4Hermantown Police Department9Cook Police Department1Scott County Sheriff11Belle Plaine Police Department2Jordan Police Department1Shakopee Police Department1Savage Police Department1		1 18 39 16 4 52 4 3	0 1 4 1 3 4 0 1	0 8 0 4 5 40 0	1 11 43 13 2 16 4	0 1 3 1 3 1	0 0 0 0 0	0 0 1 0 0	30	1 0 42
Biwabik Police Department 1 Chisholm Police Department 11 Duluth Police Department 14 Eveleth Police Department 17 Gilbert Police Department 77 Hibbing Police Department 56 Hoyt Lakes Police Department 44 Proctor Police Department 44 Virginia Police Department 44 Hermantown Police Department 99 Cook Police Department 11 Scott County Sheriff 11 Belle Plaine Police Department 21 Jordan Police Department 11 Shakopee Police Department 11 Savage Police Department 11		1 18 39 16 4 52 4 3	0 1 4 1 3 4 0 1	0 8 0 4 5 40 0	1 11 43 13 2 16 4	0 1 3 1 3 1	0 0 0 0 0	0 0 1 0 0	30	1 0 42
Biwabik Police Department 1 Chisholm Police Department 11 Duluth Police Department 14 Eveleth Police Department 17 Gilbert Police Department 77 Hibbing Police Department 50 Hoyt Lakes Police Department 44 Proctor Police Department 44 Virginia Police Department 44 Hermantown Police Department 99 Cook Police Department 11 Scott County Sheriff 11 Belle Plaine Police Department 22 Jordan Police Department 11 Shakopee Police Department 11 Savage Police Department 11		18 39 16 4 52 4 3	0 1 4 1 3 4 0 1	8 0 4 5 40 0	1 11 43 13 2 16 4	0 1 3 1 3 1	0 0 0 0	0 1 0 0		0 42
Chisholm Police Department11Duluth Police Department41Eveleth Police Department11Gilbert Police Department77Hibbing Police Department50Hoyt Lakes Police Department44Proctor Police Department44Virginia Police Department44Hermantown Police Department99Cook Police Department11Scott County Sheriff11Belle Plaine Police Department21Jordan Police Department11Shakopee Police Department11Savage Police Department11		39 16 4 52 4 3	1 4 1 3 4 0 1	0 4 5 40 0	11 43 13 2 16 4	3 1 3 1	0 0 0	1 0 0		42
Duluth Police Department 43 Eveleth Police Department 11 Gilbert Police Department 7 Hibbing Police Department 56 Hoyt Lakes Police Department 44 Proctor Police Department 44 Virginia Police Department 44 Virginia Police Department 44 Hermantown Police Department 9 Cook Police Department 11 Scott County Sheriff 11 Belle Plaine Police Department 2 Jordan Police Department 11 Shakopee Police Department 11 Savage Police Department 11		39 16 4 52 4 3	4 1 3 4 0 1	0 4 5 40 0	43 13 2 16 4	1 3 1	0	1 0 0		
Eveleth Police Department 11 Gilbert Police Department 77 Hibbing Police Department 56 Hoyt Lakes Police Department 44 Proctor Police Department 44 Virginia Police Department 44 Hermantown Police Department 99 Cook Police Department 11 SCOTT COUNTY 90 Scott County Sheriff 11 Belle Plaine Police Department 22 Jordan Police Department 11 Shakopee Police Department 11 Savage Police Department 11		16 4 52 4 3	1 3 4 0 1	4 5 40 0	13 2 16 4	1 3 1	0	0		
Gilbert Police Department 7 Hibbing Police Department 56 Hoyt Lakes Police Department 4 Proctor Police Department 4 Virginia Police Department 4 Hermantown Police Department 9 Cook Police Department 1 Scott County Sheriff 11 Belle Plaine Police Department 2 Jordan Police Department 1 Shakopee Police Department 10 Savage Police Department 10		4 52 4 3	3 4 0 1	5 40 0	2 16 4	1	-	-		
Hibbing Police Department 56 Hoyt Lakes Police Department 44 Proctor Police Department 44 Virginia Police Department 44 Hermantown Police Department 9 Cook Police Department 11 SCOTT COUNTY 9 Scott County Sheriff 14 Belle Plaine Police Department 2 Jordan Police Department 11 Shakopee Police Department 11 Savage Police Department 11		4 3	4 0 1	40 0	16 4	1	1	-		4
Hoyt Lakes Police Department 4 Proctor Police Department 4 Virginia Police Department 4 Hermantown Police Department 9 Cook Police Department 1 SCOTT COUNTY 9 Scott County Sheriff 14 Belle Plaine Police Department 2 Jordan Police Department 1 Shakopee Police Department 10 Savage Police Department 10		4 3	0 1	0	4	-		2		52
Proctor Police Department 4 Virginia Police Department 4 Hermantown Police Department 9 Cook Police Department 1 SCOTT COUNTY 9 Scott County Sheriff 14 Belle Plaine Police Department 2 Jordan Police Department 1 Shakopee Police Department 10 Savage Police Department 10		3	1	-		0	0	0		0
Virginia Police Department 4 Hermantown Police Department 9 Cook Police Department 1 SCOTT COUNTY 9 Scott County Sheriff 14 Belle Plaine Police Department 2 Jordan Police Department 1 Shakopee Police Department 10 Savage Police Department 10		-			3	0	0	0	1	3
Hermantown Police Department 9 Cook Police Department 1 SCOTT COUNTY 1 Scott County Sheriff 11 Belle Plaine Police Department 2 Jordan Police Department 1 Shakopee Police Department 10 Savage Police Department 10			10	25	16	10	0	0	•	15
Cook Police Department 1 SCOTT COUNTY 1 Scott County Sheriff 11 Belle Plaine Police Department 2 Jordan Police Department 1 Shakopee Police Department 11 Savage Police Department 11		8	1	2	7	0	0	0	1	8
SCOTT COUNTY Scott County Sheriff Belle Plaine Police Department Jordan Police Department Shakopee Police Department Savage Police Department		1	0	1	0	0	0	0		1
Scott County Sheriff11Belle Plaine Police Department2Jordan Police Department1Shakopee Police Department10Savage Police Department10		•						Ŭ		· · · · · · · · · · · · · · · · · · ·
Belle Plaine Police Department2Jordan Police Department1Shakopee Police Department10Savage Police Department10		12	6	6	12	6	0	0		12
Jordan Police Department1Shakopee Police Department10Savage Police Department10		0	2	0	2	1	0	0	1	0
Shakopee Police Department10Savage Police Department10		0	1	0	1	1	0	1		0
Savage Police Department 10		8	2	3	7	2	0	0		8
• ·		15	1	5	11	1	0	0		13
		7	3	8	2	3	1	1		7
SHERBURNE COUNTY			0	Ŭ		<u> </u>				· · · · · · · · · · · · · · · · · · ·
Sherburne County Sheriff 11	,	110	2	48	64	2	0	0		110
Big Lake Police Department 25		22	3	10	15	1	0	2		0
Elk River Police Department 20		17	3	13	7	0	0	3		17
Becker Police Department 5		4	1	1	4	0	0	2		2
SIBLEY COUNTY			•		•	<u> </u>		_		
Sibley County Sheriff 1		14	3	9	8	0	0	0	3	14
STEARNS COUNTY			0	Ŭ		<u> </u>		<u> </u>	Ŭ	
Stearns County Sheriff 15)	146	6	34	118	2	0	4		146
Cold Spring Police Department 6		6	0	4	2	0	0	0		5
Melrose Police Department		1	0	0	1	0	0	0		1
Paynesville Police Department 2		2	0	2	0	0	0	0		2
St. Cloud Police Department 65		61	2	17	46	2	0	0		61
Sauk Centre Police Department 29		23	2	17	10	1	0	0	1	23

County/City	Number of Applications Received	Number of Permits Granted	Number of Applications Denied	Reason for Seeking Permit Personal Safety	Reason for Seeking Permit Occupational Hazard	Permit Denied No Hazard	Permit Denied No Certificate	Permit Denied Prohibited by statute	Permit Denied Other Reason	Total Valid Permits as of 12/31/02
Waite Park Police Department	14	13	1	4	10	1	0	0		13
Richmond Police Department	3	3	0	1	2	0	0	0		4
Brooten Police Department	4	4	0	4	0	0	0	0		2
Kimball Police Department	2	2	0	0	2	0	0	0		1
St. Joseph Police Department	4	4	0	2	2	0	0	0		5
Sartell Police Department	20	20	0	4	16	0	0	0		20
Albany Police Department	9	9	0	4	5	0	0	0		13
Avon Police Department	2	2	0	2	0	0	0	0		2
STEELE COUNTY										
Steele County Sheriff	9	6	3	5	4	1	0	0	2	7
Owatonna Police Department	16	14	2	4	12	2	0	0		17
STEVENS COUNTY										
Stevens County Sheriff	9	7	2	9	0	5	0	0		6
Morris Police Department	6	2	4	4	2	4	0	0		2
Hancock Police Department	4	4	0	0	4	0	0	0		1
SWIFT COUNTY										
Swift County Sheriff	15	15	0	2	13	0	0	0		0
Appleton Police Department	9	9	0	5	4	0	0	0		7
TODD COUNTY										
Todd County Sheriff	258	256	2	157	101	0	0	1	1	0
Long Prairie Police Department	30	29	1	30	0	0	0	0	1	0
Staples Police Department	15	15	0	2	13	0	0	0		15
Bertha Police Department	6	6	0	4	2	0	0	0		0
Eagle Bend Police Department	2	2	0	2	0	0	0	0		1
Clarissa Police Department	3	3	0	1	2	0	0	0		0
TRAVERSE COUNTY										
Traverse County Sheriff	4	4	0	1	3	0	0	0		0
WABASHA COUNTY										
Wabasha County Sheriff	39	38	1	16	23	0	0	0	1	23
Lake City Police Department	6	2	4	6	0	3	2	1		0
Wabasha Police Department	4	4	0	2	2	0	0	0		2
WADENA COUNTY										
Wadena County Sheriff	124	123	1	60	64	0	0	0	1	123
Wadena Police Department	7	7	0	3	4	0	0	0		8
Menahga Police Department	15	15	0	15	0	0	0	0		7
WASECA COUNTY										
Waseca County Sheriff	16	15	1	14	2	0	0	0	1	17
Janesville Police Department	4	3	1	1	3	1	1	1		4
WASHINGTON COUNTY										
Washington County Sheriff	45	41	4	19	26	3	0	0		39
Bayport Police Department	2	1	1	2	0	1	1	1		1
Forest Lake Police Department	10	9	1	1	9	1	0	0		0

County/City	Number of Applications Received	Number of Permits Granted	Number of Applications Denied	Reason for Seeking Permit Personal Safety	Reason for Seeking Permit Occupational Hazard	Permit Denied No Hazard	Permit Denied No Certificate	Permit Denied Prohibited by statute	Permit Denied Other Reason	Total Valid Permits as of 12/31/02
Newport Police Department	1	1	0	1	0	0	0	0		0
St. Paul Park Police Department	6	4	2	2	4	2	0	0		4
Stillwater Police Department	8	7	1	4	4	1	0	0		7
Cottage Grove Police Department	31	24	6	14	17	6	0	0		24
Oakdale Police Department	19	19	0	1	18	0	0	0		19
Woodbury Dept. of Public Safety	28	25	3	8	20	1	0	0	2	24
Oak Park Heights Police Department	2	1	1	0	2	1	1	1		1
WATONWAN COUNTY										
Watonwan County Sheriff	41	41	0	0	41	0	0	0		0
Madelia Police Department	2	2	0	2	0	0	0	0		2
St. James Police Department	12	12	0	3	9	0	0	0		10
WILKIN COUNTY										
Wilkin County Sheriff	9	9	0	3	6	0	0	0		9
Breckenridge Police Department	4	4	0	3	1	0	0	0		2
WINONA COUNTY										
Winona County Sheriff	40	40	0	36	4	0	0	0		41
St. Charles Police Department	3	3	0	1	2	0	0	0		3
Winona Police Department	45	45	0	10	35	0	0	0		66
Goodview Police Department	11	11	0	5	6	0	0	0		19
Lewiston Police Department	1	1	0	0	1	0	0	0		1
WRIGHT COUNTY										
Wright County Sheriff	469	457	12	405	64	10	1	1		457
Buffalo Police Department	27	16	11	16	11	8	4	8		21

Do not issue	No applications
Adams PD	Adrian PD
Airport PD	Amboy PD
Aitkin PD	Arlington PD
Akeley PD	Babbitt PD
Alden PD	Balaton/Garvin PD
Annandale PD	Battle Lake PD
Annahale PD Anoka Co. Park PD	Belgrade PD
Atwater PD	Benson PD
Audubon PD	
Backus PD	Big Stone County Sheriff Bird Island PD
Baudette PD	Blooming Prairie PD
Blackduck PD	Brandon PD
Boyd PD	Browns Valley PD Brownton PD
Bricelyn PD Browerville PD	Brownton PD Buffalo Lake PD
Brownsdale PD	Callaway/Ogema PD
Canby PD	Clara City PD Cottonwood PD
Carlos PD	
Cass Lake PD	Danube PD
Center City PD	Dassel PD
Chisago City PD	Dawson PD
Clarkfield PD	Deephaven PD
Climax PD	Eagle Lake PD
Comfrey PD	Echo PD
Cosmos PD	Ely PD
Cyrus/Kensington PD	Fairfax PD
Dakota Co. Parks PD	Floodwood PD
Dunnell PD	Fulda PD
Eden Valley PD	Glyndon PD
Elko PD	Good Thunder PD
Elmore PD	Goodhue PD
Erskine PD	Granite Falls PD
Evansville PD	Hackensack PD
Fond Du Lac PD	Henderson PD
Fountain PD	Hill City PD
Frazee PD	Hokah PD
Frost PD	Isle PD
Gaylord PD	Lake Benton PD
Gibbon PD	Lake Crystal PD
Grand Meadow PD	Lester Prairie PD
Grove City PD	Mapleton PD
Hallock PD	Mapleview/Lyle PD
Harmony PD	Minneota PD
Hawley PD	Morgan PD
Hendricks PD	Mountain Lake PD
Hendrum PD	New Prague PD
Hennepin Co. Parks	Onamia PD
Houston PD	Ortonville PD
Howard Lake PD	Ostrander PD
Ivanhoe PD	Pierz PD
Karlstad PD	Plainview PD
Kiester PD	Sebeka PD
Kinney PD	Silver Lake PD
Lake Benton PD	Slayton PD
Lake Lillian PD	Sleepy Eye PD
Lake Park PD	Tri City PD
<u> </u>	

Do not issue	No applications
Lamberton PD	Vernon Center PD
Lanesboro PD	Waseca PD
Longville PD	Wells PD
Lower Sioux Tribal PD	Winsted PD
Lowry PD	
Mabel PD	
Madison PD	
McGregor PD	
Metropolitan Transit PD	
Mille Lacs Tribal PD	
Minn. Gang Strike Force	
Minneapolis Park PD	
Morristown PD	
Morton PD	
Nevis PD	
New Richland PD	
North Branch PD	
Pike Bay PD	
Pillager PD	
Randall PD	
Remer PD	
Rock Co. SO	
Rogers PD	
Royalton PD	
Rushford PD	
Sacred Heart PD	
Sherburn/Welcome PD	
Silver Bay PD	
Spring Grove PD	
State Fair PD	
Stewart PD	
Tracy PD	
Trimont PD	
Truman PD	
Tyler PD	
U of M PD - Crookston	
U of M PD - Duluth	
U of M PD - Morris	
U of M PD-Mpls.	
Ulen PD	
Verndale PD	
Walker PD	
Walnut Grove PD	
Wallut Glove PD	
Watkins PD Waubun PD	
Westbrook PD	
Wheaton PD	
Winthrop PD	
Yellow Medicine Co. SO	